Chapter 5



1

- Redundant Array of Inexpensive Disks

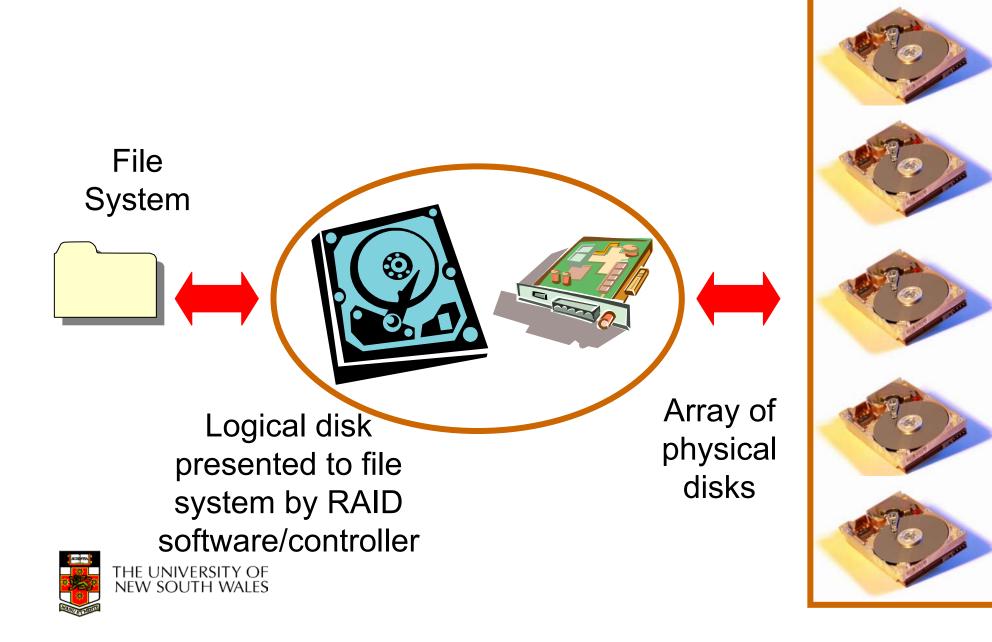
 Industry tends to use "Independent Disks" ⁽²⁾
- Idea:
 - Use multiple disks to parallelise Disk I/O for better performance
 - Use multiple redundant disks for better availability
- Alternative to a Single Large Expensive Disk (SLED)



RAID Level

- Various configurations of multiple disks are termed a RAID Level
 - Note the Level, does not necessarily imply that one configuration is above or below another.
- We will look at RAID Levels 0 to 5
- All instances of RAID present a single logical disk to the file system.





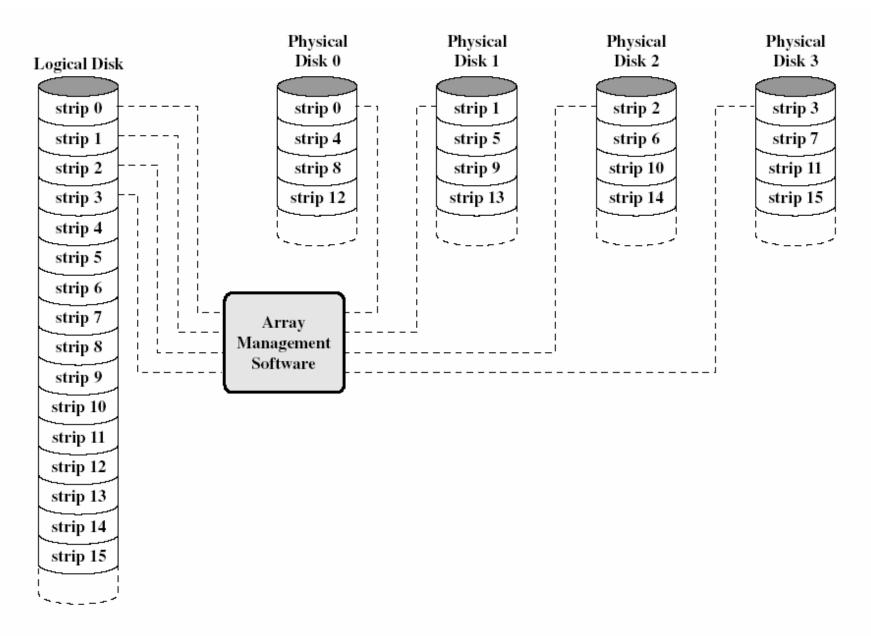


Figure 11.10 Data Mapping for a RAID Level 0 Array [MASS97]



NEW SOUTH WALES

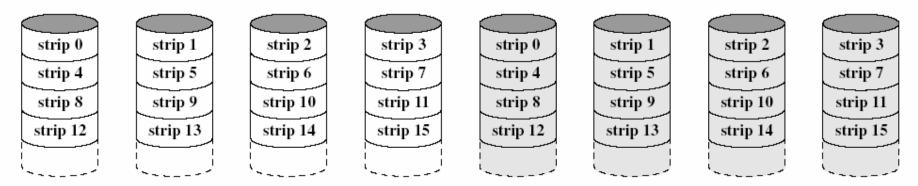
- Logical Disk divided into strips
 - Strip = a fixed number of sectors
 - First strip written to disk 0
 - Consecutive strips written to different disk in the array in round-robin fashion
- Splits I/O workload across several disks
 - Best with many independent request streams
 - Avoids hotspots on a single disk
- Increases bandwidth available to/from the logical disk.



- Not really true RAID
 - No redundancy
- RAID 0 is less reliable than a SLED
 - Example: Assume MTBF of 10000 hours
 - MTBF of the array is MTBF divided by the number of disks
 - A 4 disk array would have an MTBF of 2500 hours

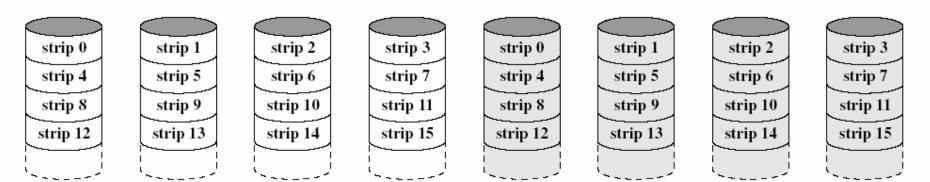


- Each strip is written to two disks
- Provides redundancy
 - If disk fails, we can use the copy
- Read performance can double
 - To fetch some blocks, we send half the requests to one disk set, and the other half to the other
- Write performance stays the same
 - A logical write results in two parallel writes to real disks



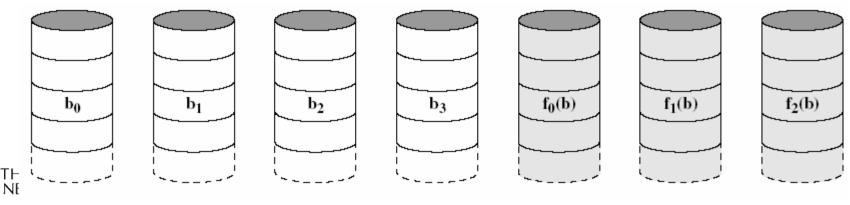


- Splits I/O workload across disks
- However
 - RAID 1 requires twice as many disks

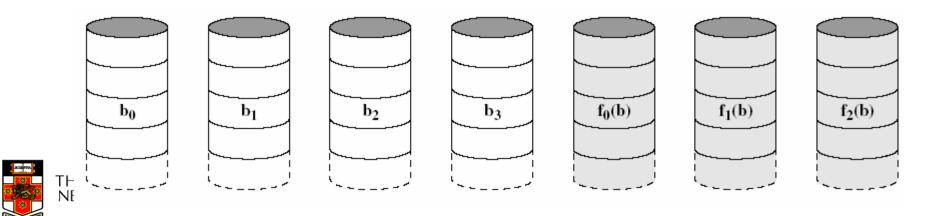




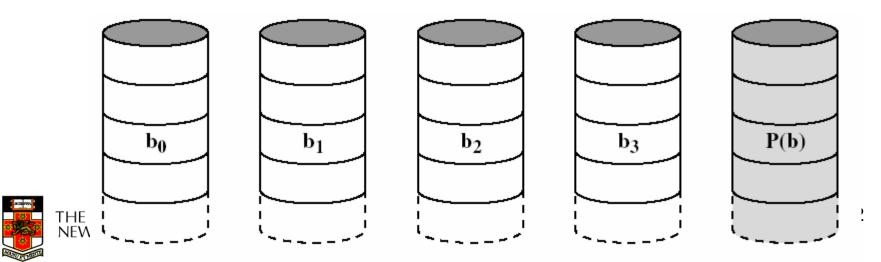
- Example: split data into 4-bit nibbles
- Write each bit to a separate disk
 - Use synchronised spindles to ensure each bit is available at the same time
- Additionally, write 3 Hamming code (ECC) bits to 3 extra disks
 - Hamming code can correct a single bit error



- Makes more sense with more drives
 - 38 drives (32-bit words, with 6-bit ECC)
 - Still 19% storage overhead
- Disadvantage needs synchronised spindles
- Not used



- Like RAID 2, but instead of ECC, use a single parity bit.
- Can only detect a single error, not correct it
 - Unless we know which bit is wrong



Quick Look At Parity

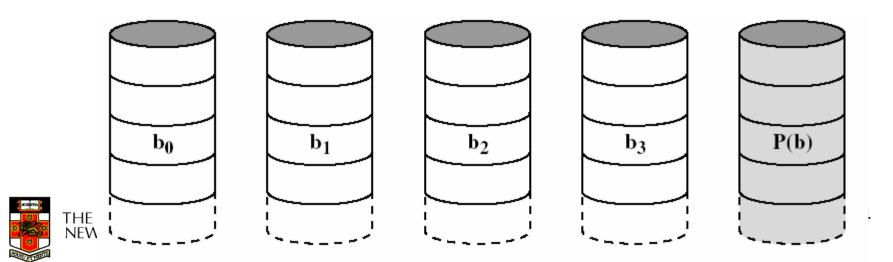
Disk 1 Disk 3 Disk 2 Disk 4 **1 0 1 0**

Parity
0

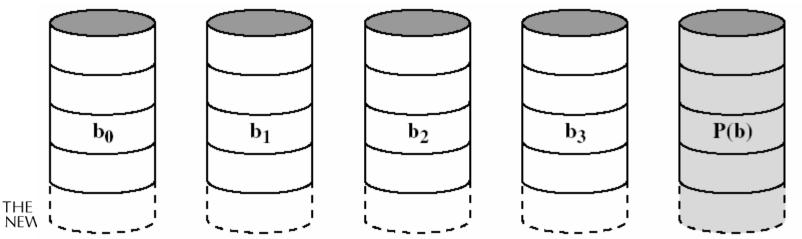
What is the lost bit?



- Fortunately, if a disk fails, we know which bit is "wrong" and can use the parity bit to recover it
- Advantage:
 - Only need a single extra disk to implement RAID 3
- Can handle failure of complete disk

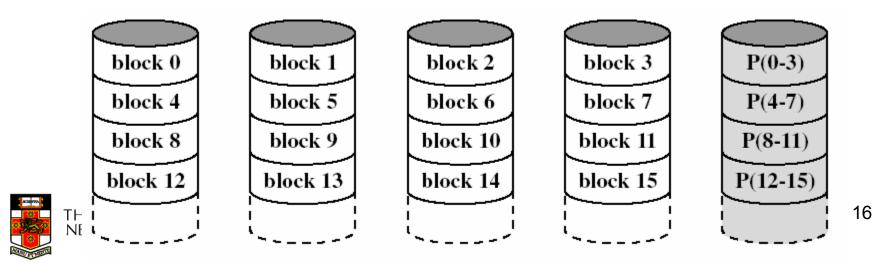


- Disadvantage:
 - Synchronised spindles
 - Fast for reading contiguous data, but does not improve performance for independent small requests
 - Each drive seeks together



j

- Parity computed on a block basis
 - Block 0-3 XOR'd together to generate a parity block
 - $P \operatorname{block}(0) = \operatorname{Block}(0) \otimes \operatorname{Block}(0) \otimes \operatorname{Block}(0) \otimes \operatorname{Block}(0) \otimes \operatorname{Block}(0)$
 - Parity stored on an extra disk
- Only needs one extra disk to implement
- Can handle failure of a single disk



Examining the first byte in each block

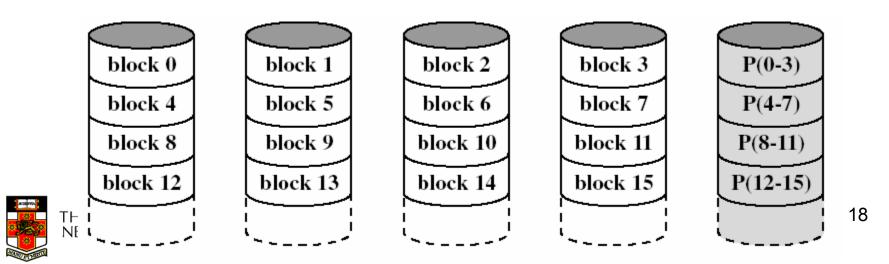
Byte 0

Block 0	011010011
Block 1	111111010
Block 2	01000001
Block 3	001010100
Parity	111111100

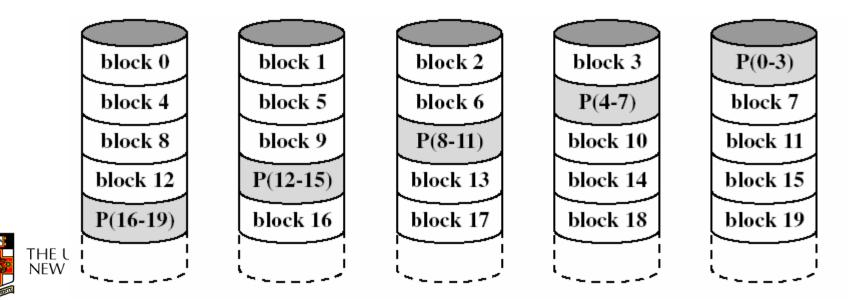
What is the lost byte?



- Does not require synchronised spindles
- Can parallelised many independent request
- Small update are a problem
 - Requires two reads (old block + parity) and two writes (new block + parity) to update a disk block
 - Parity disk may become a bottleneck



- Like RAID 4, except we distribute the parity on all disks
- Avoids parity disk updates becoming a bottleneck
- Update performance still less than a single disk
- Reconstruction after failure is tricky



Summary

- RAID 0 provides performance improvements, but no availability improvement
- RAID 1 provides performance and availability improvements but expensive to implement (double the number of disks)
- RAID 5 is cheap (single extra disk), but has poor write update performance
- Others are not used



HP AutoRAID

- Active data used RAID 1
 - Good read and write performance
- Inactive data uses RAID 5
 - Rarely accessed, RAID 5 provides low storage overheads
- Adaptive Storage
 - Empty disk uses entirely RAID 1, as disk fills, data incrementally converted to RAID 5 to increase available capacity
 - Data updates convert data back to RAID 1
- On-line array expansion
 - New disks can be added and system rebalances
 - New Disks can be an arbitrary size
- Active Hot Spare
 - The hot spare is used for mirroring until needed.



HP AutoRAID

 If you interested in the details see
 John Wilkes, Richard Golding, Carl Staelin and Tim Sullivan. "The HP AutoRAID hierarchical storage system", ACM Trans. Comput. Syst., Vol 14(1), 1996

