Concurrency and Synchronisation



Learning Outcomes

- Understand concurrency is an issue in operating systems and multithreaded applications
- Know the concept of a critical region.
- Understand how mutual exclusion of critical regions can be used to solve concurrency issues
 - Including how mutual exclusion can be implemented correctly and efficiently.
- Be able to identify and solve a *producer* consumer bounded buffer problem.
- Understand and apply standard synchronisation primitives to solve synchronisation problems.

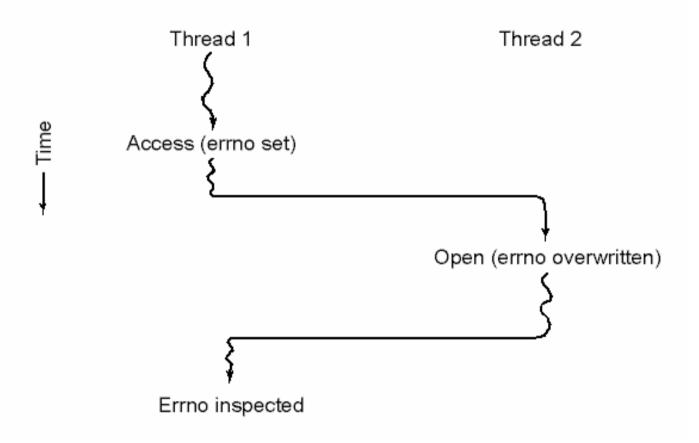


Textbook

• Sections 2.3 & 2.4



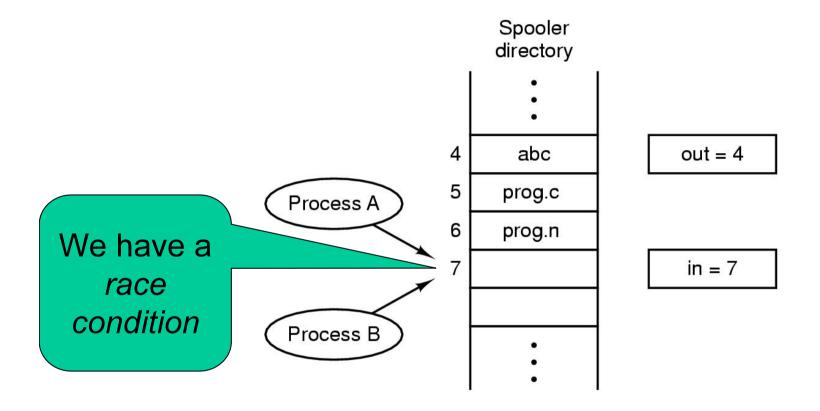
Making Single-Threaded Code Multithreaded



Conflicts between threads over the use of a global variable



Inter- Thread and Process Communication



Two processes want to access shared memory at same time

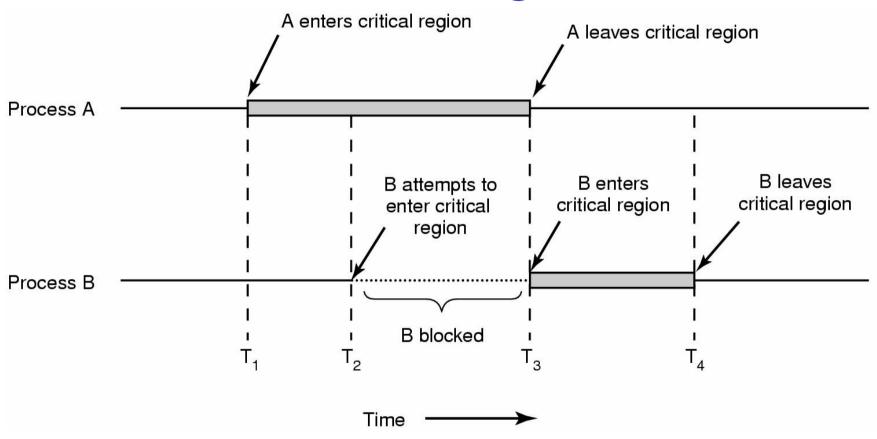


Critical Region

- We can control access to the shared resource by controlling access to the code that accesses the resource.
- ⇒ A *critical region* is a region of code where shared resources are accessed.
 - Variables, memory, files, etc...
- Uncoordinated entry to the critical region results in a race condition
 - ⇒ Incorrect behaviour, deadlock, lost work,...



Critical Regions



Mutual exclusion using critical regions



Example critical sections

```
struct node {
   int data;
   struct node *next;
};
struct node *head;

void init(void)
{
   head = NULL;
}
```

 Simple last-in-first-out queue implemented as a linked list.

```
void insert(struct *item)
{
   item->next = head;
   head = item;
}

struct node *remove(void)
{
   struct node *t;
   t = head;
   if (t != NULL) {
      head = head->next;
   }
   return t;
}
```



Example critical sections

```
struct node {
   int data;
   struct node *next;
};
struct node *head;

void init(void)
{
   head = NULL;
}
```

Critical sections

```
void insert(struct *item)
{
   item->next = head;
   head = item;
}

struct node *remove(void)
{
   struct node *t;
   t = head;
   if (t != NULL) {
      head = head->next;
   }
   return t;
}
```



Critical Regions

Also called critical sections

Conditions required of any solution to the critical region problem

- Mutual Exclusion:
 - No two processes simultaneously in critical region
- No assumptions made about speeds or numbers of CPUs
- Progress
 - No process running outside its critical region may block another process
- Bounded
 - No process must wait forever to enter its critical region



A solution?

- A lock variable
 - If lock == 1,
 - somebody is in the critical section and we must wait
 - If lock == 0,
 - nobody is in the critical section and we are free to enter



A solution?

```
while(TRUE) {
    while(lock == 1);
    lock = 1;
    critical();
    lock = 0
    non_critical();
}
while(TRUE) {
    while(lock == 1);
    lock = 1;
    critical();
    lock = 0
    non_critical();
}
```



A problematic execution sequence

```
while(TRUE) {
                             while(TRUE) {
                               while(lock == 1);
  while(lock == 1);
  lock = 1;
                               lock = 1;
  critical();
                               critical();
  lock = 0
  non critical();
                               lock = 0
                               non critical();
```



Observation

- Unfortunately, it is usually easier to show something does not work, than it is to prove that it does work.
 - Ideally, we'd like to prove, or at least informally demonstrate, that our solutions work.



Mutual Exclusion by Taking Turns

Proposed solution to critical region problem (a) Process 0. (b) Process 1.



Mutual Exclusion by Taking Turns

- Works due to strict alternation
 - Each process takes turns
- Cons
 - Busy waiting
 - Process must wait its turn even while the other process is doing something else.
 - With many processes, must wait for everyone to have a turn
 - Does not guarantee progress if a process no longer needs a turn.
 - Poor solution when processes require the critical section at differing rates



Peterson's Solution

See the textbook



Mutual Exclusion by Disabling Interrupts

- Before entering a critical region, disable interrupts
- After leaving the critical region, enable interrupts
- Pros
 - simple
- Cons
 - Only available in the kernel
 - Blocks everybody else, even with no contention
 - Slows interrupt response time
 - Does not work on a multiprocessor



Hardware Support for mutual exclusion

- Test and set instruction
 - Can be used to implement lock variables correctly
 - It loads the value of the lock
 - If lock == 0,
 - set the lock to 1
 - return the result 0 we acquire the lock
 - If lock == 1
 - return 1 another thread/process has the lock
 - Hardware guarantees that the instruction executes atomically.
 - Atomically: As an indivisible unit.



Mutual Exclusion with Test-and-Set

```
enter_region:
```

TSL REGISTER,LOCK | copy lock to register and set lock to 1

CMP REGISTER,#0 | was lock zero?

JNE enter_region | if it was non zero, lock was set, so loop

RET | return to caller; critical region entered

leave_region:

MOVE LOCK,#0 | store a 0 in lock

RET | return to caller

Entering and leaving a critical region using the TSL instruction



Test-and-Set

Pros

- Simple (easy to show it's correct)
- Available at user-level
 - To any number of processors
 - To implement any number of lock variables

Cons

- Busy waits (also termed a spin lock)
 - Consumes CPU
 - Livelock in the presence of priorities
 - If a low priority process has the lock and a high priority process attempts to get it, the high priority process will busy-wait forever.
 - Starvation is possible when a process leaves its critical section and more than one process is waiting.



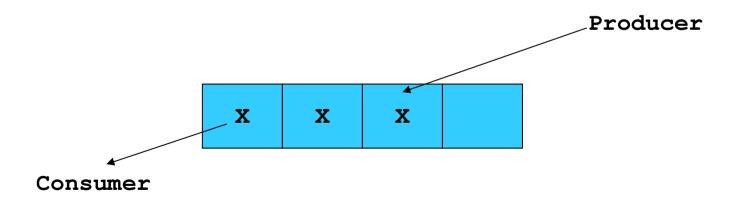
Tackling the Busy-Wait Problem

- Sleep / Wakeup
 - The idea
 - When process is waiting for an event, it calls sleep to block, instead of busy waiting.
 - The the event happens, the event generator (another process) calls wakeup to unblock the sleeping process.



The Producer-Consumer Problem

- Also called the bounded buffer problem
- A producer produces data items and stores the items in a buffer
- A consumer takes the items out of the buffer and consumes them.



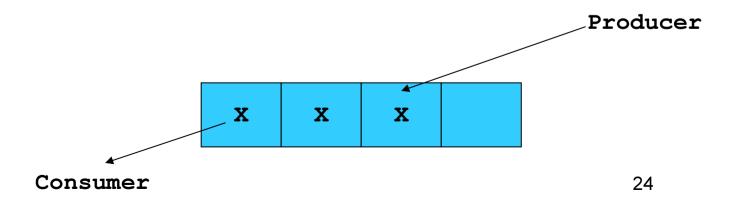


Issues

- We must keep an accurate count of items in buffer
 - Producer
 - can sleep when the buffer is full,
 - and wakeup when there is empty space in the buffer
 - The consumer can call wakeup when it consumes the first entry of the full buffer
 - Consumer

THE UNIVERSITY OF NEW SOUTH WALES

- Can sleep when the buffer is empty
- And wake up when there are items available
 - Producer can call wakeup when it adds the first item to the buffer



Pseudo-code for producer and consumer

```
int count = 0;
                               con() {
#define N 4 /* buf size */
                                  while(TRUE) {
                                      if (count == 0)
prod() {
  while(TRUE) {
                                             sleep();
       item = produce()
                                      remove item();
       if (count == N)
                                      count--;
             sleep();
                                      if (count == N-1)
       insert item();
                                             wakeup(prod);
       count++;
       if (count == 1)
             wakeup(con);
```



Problems

```
int count = 0;
                                con() {
#define N 4 /* buf size */
                                   while(TRUE) {
                                       if (count == 0)
prod() {
  while(TRUE) {
                                              sleep();
       item = produce()
                                       remove item();
       if (count == N)
                                       count--;
                                       if (count == N-1)
              sleep();
       insert item();
                                              wakeup(prod);
       count++;
                                               Concurrent
       if (count == 1)
                                              uncontrolled
              wakeup(con);
                                             access to the
                                                 buffer
```



Problems

```
int count = 0;
                                con() {
#define N 4 /* buf size */
                                   while(TRUE) {
                                       if (count == 0)
prod() {
  while(TRUE) {
                                              sleep();
       item = produce()
                                       remove item();
       if (count == N)
                                       count--;
                                       if (count == N-1)
              sleep();
       insert item();
                                              wakeup(prod);
       count++;
                                               Concurrent
       if (count == 1)
                                              uncontrolled
              wakeup(con);
                                             access to the
                                                counter
```



Proposed Solution

 Lets use a locking primitive based on testand-set to protect the concurrent access



Proposed solution?

```
int count = 0;
                                  con() {
#define N 4 /* buf size */
                                     while(TRUE) {
prod() {
                                          if (count == 0)
  while(TRUE) {
                                                  sleep();
       item = produce()
                                          acquire lock()
       if (count == N)
                                          remove item();
               sleep();
                                          count--;
       acquire lock()
                                          release lock();
       insert item();
       count++;
                                          if (count == N-1)
       release lock()
                                                 wakeup(prod);
       if (count == 1)
               wakeup(con);
```



Problematic execution sequence

```
con() {
                                            while(TRUE) {
                                                 if (count == 0)
prod() {
   while(TRUE) {
         item = produce()
                                                     wakeup without a
         if (count == N)
                 sleep();
                                                     matching sleep is
         acquire lock()
                                                             lost
         insert item();
         count++;
         release lock()
         if (count == 1)
                 wakeup(con);
                                                          sleep();
                                                 acquire lock()
                                                 remove item();
                                                 count--;
                                                 release lock();
                                                 if (count == N-1)
                                                          wakeup(prod);
                                                                          30
 THE UNIVERSITY OF
 NEW SOUTH WALES
```

Problem

- The test for some condition and actually going to sleep needs to be atomic
- The following does not work

The lock is held while asleep ⇒ count will never change



Semaphores

- Dijkstra (1965) introduced two primitives that are more powerful than simple sleep and wakeup alone.
 - P(): proberen, from Dutch to test.
 - V(): verhogen, from Dutch to increment.
 - Also called wait & signal, down & up.



How do they work

- If a resource is not available, the corresponding semaphore blocks any process waiting for the resource
- Blocked processes are put into a process queue maintained by the semaphore (avoids busy waiting!)
- When a process releases a resource, it signals this by means of the semaphore
- Signalling resumes a blocked process if there is any
- Wait and signal operations cannot be interrupted
- Complex coordination can be implemented by multiple semaphores



Semaphore Implementation

Define a semaphore as a record

```
typedef struct {
  int count;
  struct process *L;
} semaphore;
```

- Assume two simple operations:
 - sleep suspends the process that invokes it.
 - wakeup(P) resumes the execution of a blocked process P.



 Semaphore operations now defined as *wait*(*S*): S.count--; if (S.count < 0) { add this process to S.L; sleep; signal(S): S.count++; if (S.count <= 0) { remove a process P from S.L; wakeup(P);

Each primitive is atomic



Semaphore as a General Synchronization Tool

- Execute B in P_i only after A executed in P_i
- Use semaphore count initialized to 0
- Code:

```
P_i P_j \vdots \vdots A wait(flag) B
```



Semaphore Implementation of a Mutex

- Mutex is short for Mutual Exclusion
 - Can also be called a lock

```
semaphore mutex;
mutex.count = 1; /* initialise mutex */
wait(mutex); /* enter the critcal region */
Blahblah();
signal(mutex); /* exit the critical region */
```

Notice that the initial count determines how many waits can progress before blocking and requiring a signal ⇒ mutex.count initialised as 1



Solving the producer-consumer problem with semaphores

```
#define N = 4
semaphore mutex = 1;
/* count empty slots */
semaphore empty = N;
/* count full slots */
semaphore full = 0;
```



Solving the producer-consumer problem with semaphores



Summarising Semaphores

- Semaphores can be used to solve a variety of concurrency problems
- However, programming with then can be error-prone
 - E.g. must signal for every wait for mutexes
 - Too many, or too few signals or waits, or signals and waits in the wrong order, can have catastrophic results



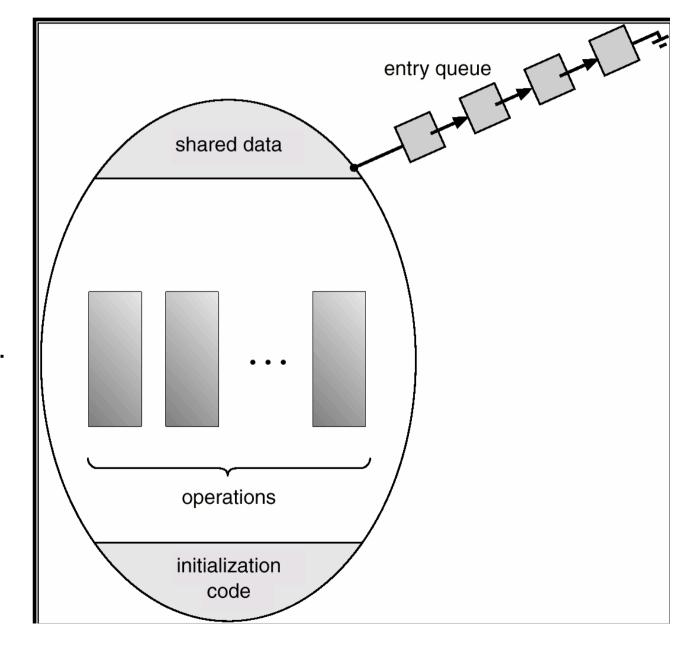
Monitors

- To ease concurrent programming, Hoare (1974) proposed *monitors*.
 - A higher level synchronisation primitive
 - Programming language construct
- Idea
 - A set of procedures, variables, data types are grouped in a special kind of module, a monitor.
 - Variables and data types only accessed from within the monitor
 - Only one process/thread can be in the monitor at any one time
 - Mutual exclusion is implemented by the compiler (which should be less error prone)



Monitor

 When a thread calls a monitor procedure that has a thread already inside, it is queued and it sleeps until the current thread exits the monitor.





Monitors

```
monitor example
     integer i;
     condition c;
     procedure producer();
     end;
     procedure consumer( );
     end;
end monitor;
```



Example of a monitor

Simple example

```
monitor counter {
  int count;
  procedure inc() {
     count = count + 1;
  }
  procedure dec() {
     count = count -1;
  }
}
```

Note: "paper" language

- Compiler guarantees only one thread can be active in the monitor at any one time
- Easy to see this provides mutual exclusion
 - No race condition on count.



How do we block waiting for an event?

- We need a mechanism to block waiting for an event (in addition to ensuring mutual exclusion)
 - e.g., for producer consumer problem when buffer is empty or full
- Condition Variables



Condition Variable

 To allow a process to wait within the monitor, a condition variable must be declared, as

condition x, y;

- Condition variable can only be used with the operations wait and signal.
 - The operation

x.wait();

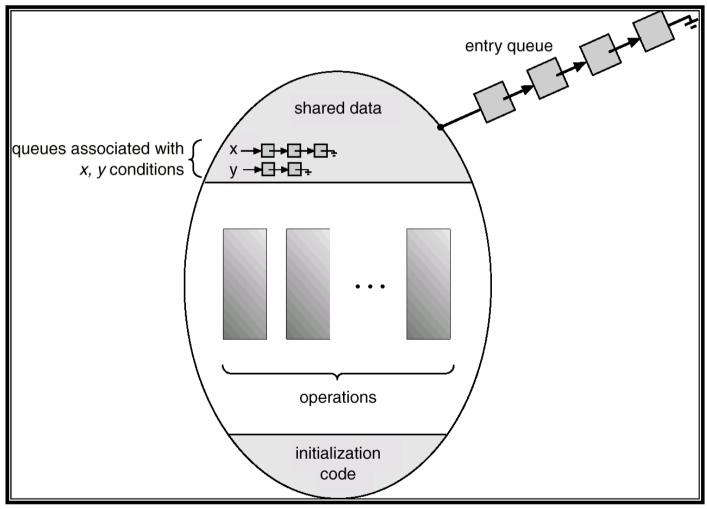
means that the process invoking this operation is suspended until another process invokes

x.signal();

 The x.signal operation resumes exactly one suspended process. If no process is suspended, then the signal operation has no effect.



Condition Variables





Monitors

```
monitor ProducerConsumer
     condition full, empty;
     integer count;
     procedure insert(item: integer);
     begin
           if count = N then wait(full);
           insert item(item);
           count := count + 1;
           if count = 1 then signal(empty)
     end:
     function remove: integer;
     begin
           if count = 0 then wait(empty);
           remove = remove item;
           count := count - 1;
           if count = N - 1 then signal(full)
     end:
     count := 0:
end monitor:
```

```
procedure producer;
begin
     while true do
     begin
          item = produce_item;
          ProducerConsumer.insert(item)
     end
end:
procedure consumer;
begin
     while true do
     begin
          item = ProducerConsumer.remove;
          consume_item(item)
     end
end:
```

- Outline of producer-consumer problem with monitors
 - only one monitor procedure active at one time
 - buffer has N slots

OS/161 Provided Synchronisation Primitives

- Locks
- Semaphores
- Condition Variables



Locks

Functions to create and destroy locks

```
struct lock *lock_create(const char *name);
void lock_destroy(struct lock *);
```

Functions to acquire and release them

```
void lock_acquire(struct lock *);
void lock_release(struct lock *);
```



Example use of locks

```
int count;
struct lock *count lock
main() {
  count = 0;
  count lock =
       lock create ("count
  lock");
  if (count lock == NULL)
       panic("I'm dead");
  stuff();
```

```
procedure inc() {
   lock_acquire(count_lock);
   count = count + 1;
   lock_release(count_lock);
}
procedure dec() {
   lock_acquire(count_lock);
   count = count -1;
   lock_release(count_lock);
}
```



Semaphores



Example use of Semaphores

```
int count;
struct semaphore
  *count mutex;
main() {
  count = 0;
  count mutex =
       sem create("count",
                     1);
  if (count mutex == NULL)
       panic("I'm dead");
  stuff();
```

```
procedure inc() {
  P(count mutex);
  count = count + 1;
  V(count mutex);
procedure dec() {
  P(count mutex);
  count = count -1;
  V(count mutex);
```



Condition Variables

Note: All three variants must hold the lock passed in.



Condition Variables and Bounded Buffers

Non-solution

Solution

```
lock_acquire(c_lock)
while (count == 0)
    cv_wait(c_cv, c_lock);
remove_item();
count--;
lock_release(c_lock);
```

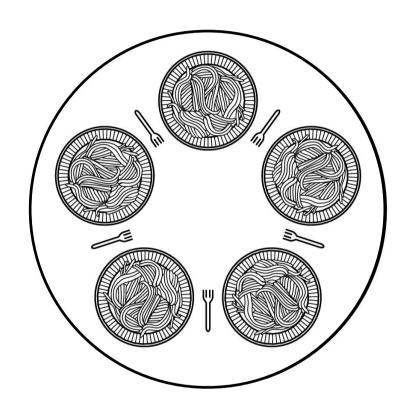


A Producer-Consumer Solution Using OS/161 CVs

```
int count = 0;
#define N 4 /* buf size */
prod() {
                                    con() {
   while(TRUE) {
                                       while(TRUE) {
        item = produce()
                                            lock acquire(1)
        lock aquire(1)
                                            while (count == 0)
       while (count == N)
                                                    cv wait(e,1);
               cv wait(f,1);
                                            item = remove item();
        insert item(item);
                                            count--;
                                            if (count == N-1)
        count++;
        if (count == 1)
                                                    cv signal(f,1);
               cv signal(e,1);
                                            lock release(1);
        lock release()
                                            consume(item);
```



- Philosophers eat/think
- Eating needs 2 forks
- Pick one fork at a time
- How to prevent deadlock





```
/* number of philosophers */
#define N
                      (i+N-1)%N
                                       /* number of i's left neighbor */
#define LEFT
                                       /* number of i's right neighbor */
#define RIGHT
                      (i+1)%N
#define THINKING
                                       /* philosopher is thinking */
#define HUNGRY
                                       /* philosopher is trying to get forks */
#define EATING
                                       /* philosopher is eating */
                                       /* semaphores are a special kind of int */
typedef int semaphore;
int state[N];
                                       /* array to keep track of everyone's state */
                                       /* mutual exclusion for critical regions */
semaphore mutex = 1;
semaphore s[N];
                                       /* one semaphore per philosopher */
void philosopher(int i)
                                       /* i: philosopher number, from 0 to N-1 */
    while (TRUE) {
                                       /* repeat forever */
         think();
                                       /* philosopher is thinking */
                                       /* acquire two forks or block */
         take forks(i);
         eat();
                                       /* yum-yum, spaghetti */
                                       /* put both forks back on table */
         put forks(i);
```



Solution to dining philosophers problem (part 1)

```
#define N 5
                                          /* number of philosophers */
void philosopher(int i)
                                          /* i: philosopher number, from 0 to 4 */
     while (TRUE) {
          think();
                                          /* philosopher is thinking */
          take_fork(i);
                                          /* take left fork */
          take_fork((i+1) % N);
                                          /* take right fork; % is modulo operator */
                                          /* yum-yum, spaghetti */
          eat();
                                          /* put left fork back on the table */
          put_fork(i);
                                          /* put right fork back on the table */
          put_fork((i+1) \% N);
```

A nonsolution to the dining philosophers problem



```
/* i: philosopher number, from 0 to N-1 */
void take forks(int i)
     down(&mutex);
                                       /* enter critical region */
                                       /* record fact that philosopher i is hungry */
     state[i] = HUNGRY;
                                       /* try to acquire 2 forks */
    test(i);
                                       /* exit critical region */
    up(&mutex);
                                       /* block if forks were not acquired */
     down(&s[i]);
void put forks(i)
                                       /* i: philosopher number, from 0 to N-1 */
     down(&mutex);
                                       /* enter critical region */
     state[i] = THINKING;
                                       /* philosopher has finished eating */
                                       /* see if left neighbor can now eat */
    test(LEFT);
                                       /* see if right neighbor can now eat */
    test(RIGHT);
                                       /* exit critical region */
     up(&mutex);
void test(i)
                                       /* i: philosopher number, from 0 to N-1 */
     if (state[i] == HUNGRY && state[LEFT] != EATING && state[RIGHT] != EATING) {
         state[i] = EATING;
         up(&s[i]);
```



Solution to dining philosophers problem (part 2)

The Readers and Writers Problem

- Models access to a database
 - E.g. airline reservation system
 - Can have more than one concurrent reader
 - To check schedules and reservations
 - Writers must have exclusive access
 - To book a ticket or update a schedule




The Readers and Writers Problem

```
typedef int semaphore:
                                    /* use your imagination */
semaphore mutex = 1;
                                    /* controls access to 'rc' */
semaphore db = 1;
                                    /* controls access to the database */
int rc = 0:
                                    /* # of processes reading or wanting to */
void reader(void)
    while (TRUE) {
                                    /* repeat forever */
                                    /* get exclusive access to 'rc' */
          down(&mutex);
                                    /* one reader more now */
          rc = rc + 1:
         if (rc == 1) down(\&db);
                                    /* if this is the first reader ... */
         up(&mutex);
                                    /* release exclusive access to 'rc' */
         read data base();
                                    /* access the data */
                                    /* get exclusive access to 'rc' */
          down(&mutex);
                                    /* one reader fewer now */
          rc = rc - 1:
         if (rc == 0) up(\&db);
                                    /* if this is the last reader ... */
         up(&mutex);
                                    /* release exclusive access to 'rc' */
                                    /* noncritical region */
          use data read();
void writer(void)
    while (TRUE) {
                                    /* repeat forever */
                                    /* noncritical region */
          think up data();
                                    /* get exclusive access */
          down(&db);
         write_data_base();
                                    /* update the data */
                                    /* release exclusive access */
          up(&db);
```



A solution to the readers and writers problem

The Sleeping Barber Problem



The Sleeping Barber Problem

```
#define CHAIRS 5
                                    /* # chairs for waiting customers */
typedef int semaphore;
                                    /* use your imagination */
semaphore customers = 0;
                                    /* # of customers waiting for service */
                                    /* # of barbers waiting for customers */
semaphore barbers = 0:
semaphore mutex = 1;
                                    /* for mutual exclusion */
int waiting = 0;
                                    /* customers are waiting (not being cut) */
void barber(void)
    while (TRUE) {
         down(&customers);
                                    /* go to sleep if # of customers is 0 */
                                    /* acquire access to 'waiting' */
         down(&mutex);
         waiting = waiting -1;
                                    /* decrement count of waiting customers */
         up(&barbers):
                                    /* one barber is now ready to cut hair */
         up(&mutex):
                                     /* release 'waiting' */
         cut hair():
                                     /* cut hair (outside critical region) */
                                 See the textbook
void cu
     down(&mutex),
                                    /* enter chilical region */
                                    /* if there are no free chairs, leave */
     if (waiting < CHAIRS) {
                                    /* increment count of waiting customers */
         waiting = waiting + 1;
         up(&customers);
                                    /* wake up barber if necessary */
                                    /* release access to 'waiting' */
         up(&mutex):
                                    /* go to sleep if # of free barbers is 0 */
         down(&barbers):
                                    /* be seated and be serviced */
         get haircut();
    } else {
         up(&mutex);
                                    /* shop is full; do not wait */
```



TH}

NEW SOUTH WALES