Introduction to Operating Systems

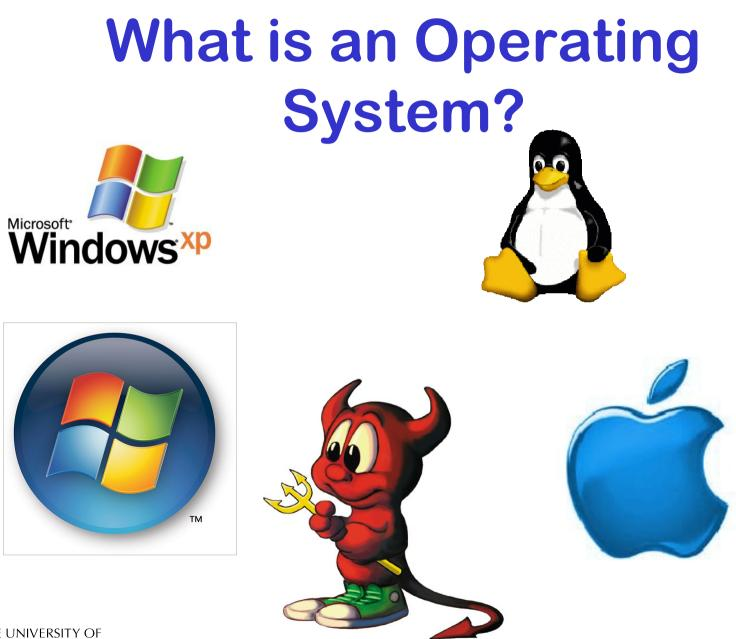
Chapter 1 – 1.3 Chapter 1.5 – 1.9

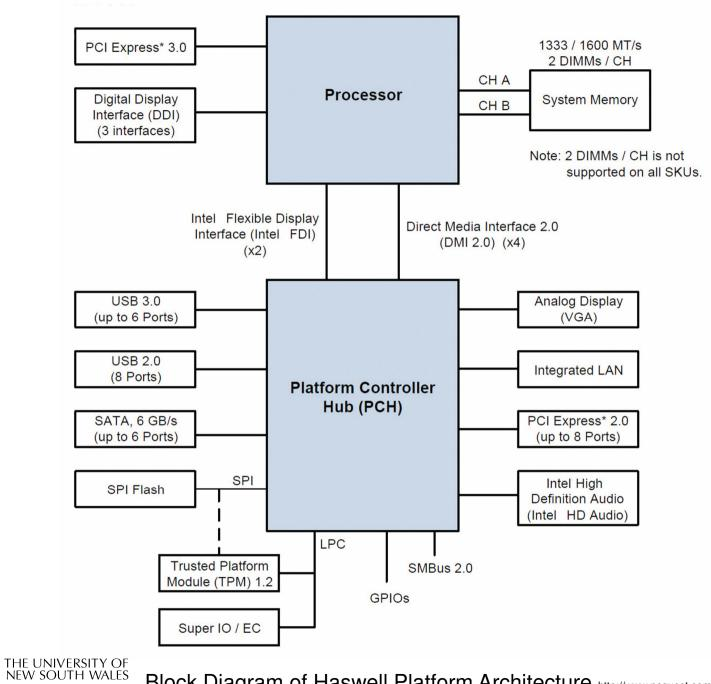


Learning Outcomes

- High-level understand what is an operating system and the role it plays
- A high-level understanding of the structure of operating systems, applications, and the relationship between them.
- Some knowledge of the services provided by operating systems.
- Exposure to some details of major OS concepts.







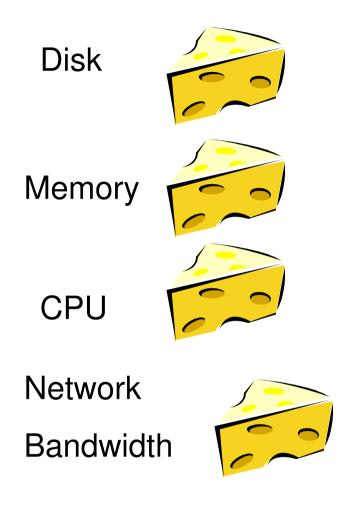
4


Block Diagram of Haswell Platform Architecture http://www.pcquest.com

Viewing the Operating System as an Abstract Machine

- Extends the basic hardware with added functionality
- Provides high-level abstractions
 - More programmer friendly
 - Common core for all applications
- It hides the details of the hardware
 - Makes application code portable







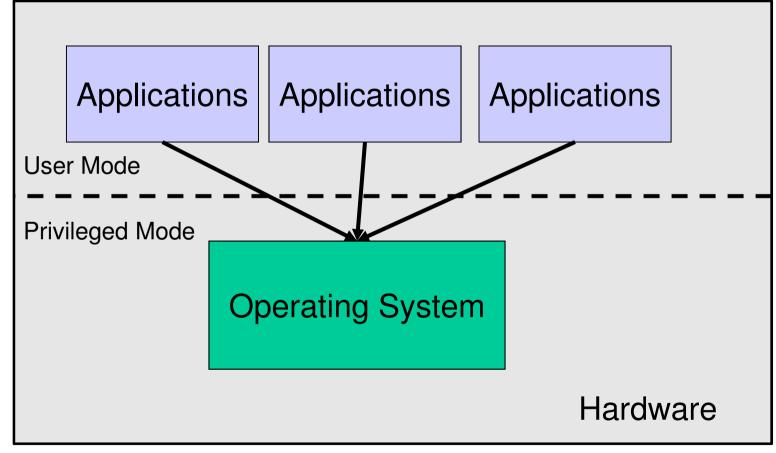


Viewing the Operating System as a Resource Manager

- Responsible for allocating resources to users and processes
- Must ensure
 - No Starvation
 - Progress
 - Allocation is according to some desired policy
 - First-come, first-served; Fair share; Weighted fair share; limits (quotas), etc...
 - Overall, that the system is efficiently used



Structural View: the Operating System as the Privileged Component





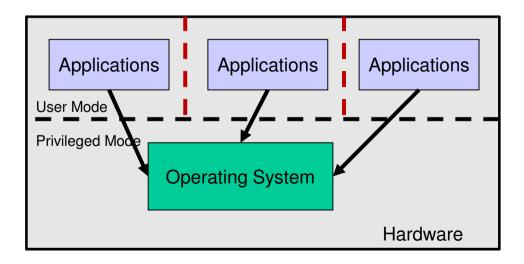
Operating System Kernel

- Portion of the operating system that is running in *privileged mode*
- Usually resident in main memory
- Contains fundamental functionality
 - Whatever is required to implement other services
 - Whatever is required to provide security
- Contains most-frequently used functions
- Also called the nucleus or supervisor

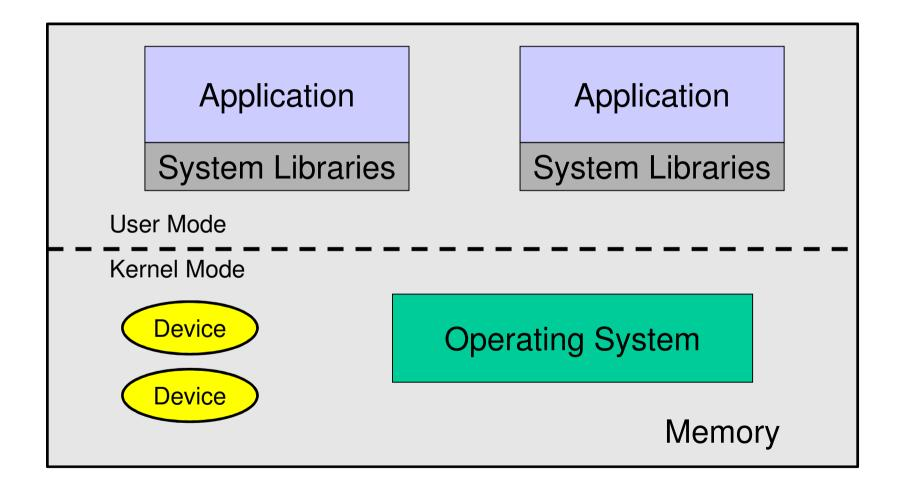


The Operating System is Privileged

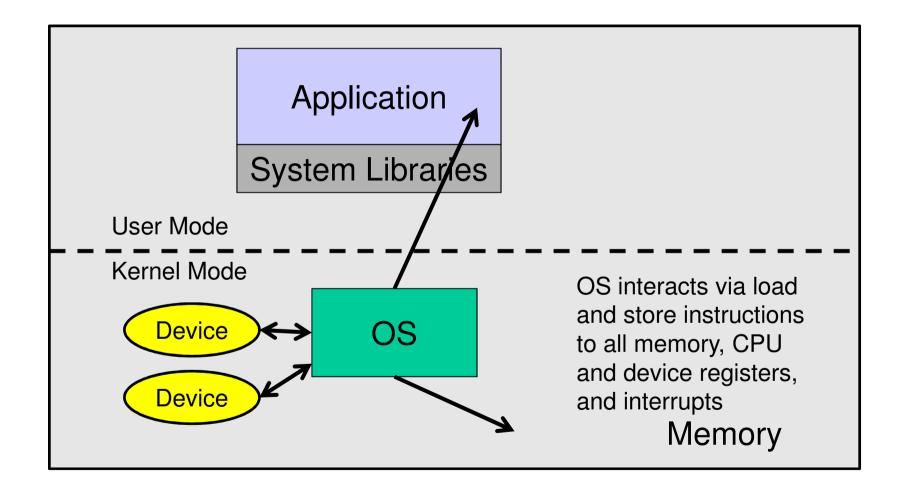
- Applications should not be able to interfere or bypass the operating system
 - OS can enforce the "extended machine"
 - OS can enforce its resource allocation policies
 - Prevent applications from interfering with each other



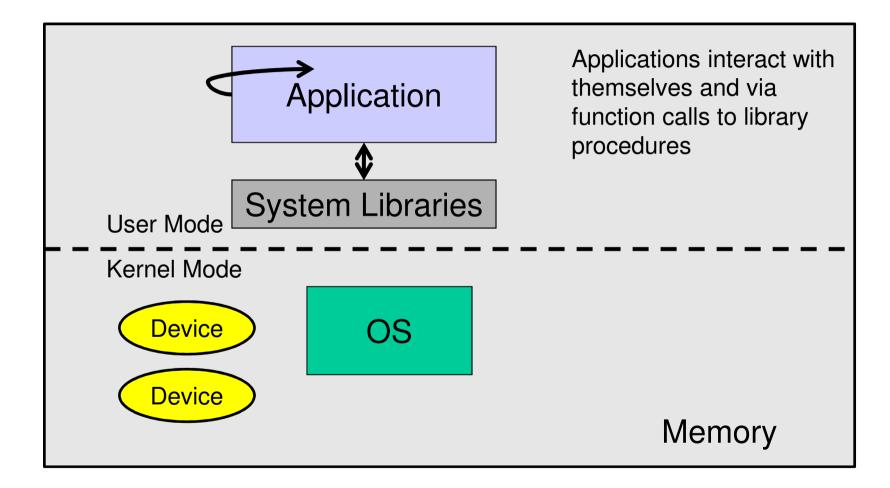




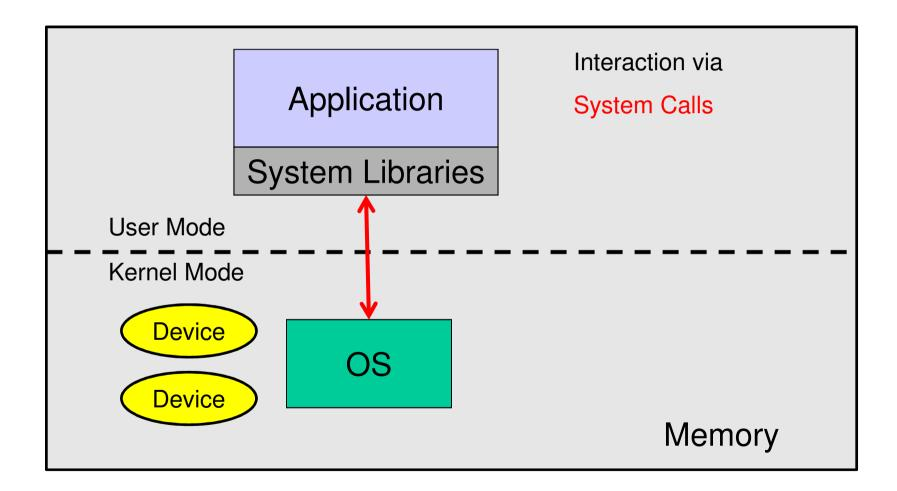








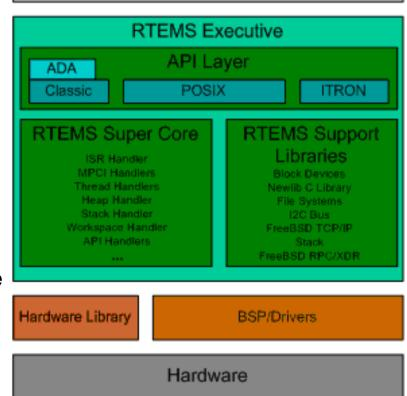






Privilege-less OS

- Some Embedded OSs have no privileged component
 - e.g. PalmOS, Mac OS 9, RTEMS
 - Can implement OS functionality, but cannot enforce it.
 - All software runs together
 - No isolation
 - One fault potentially brings down entire system



C/C++/Ada application



A Note on System Libraries

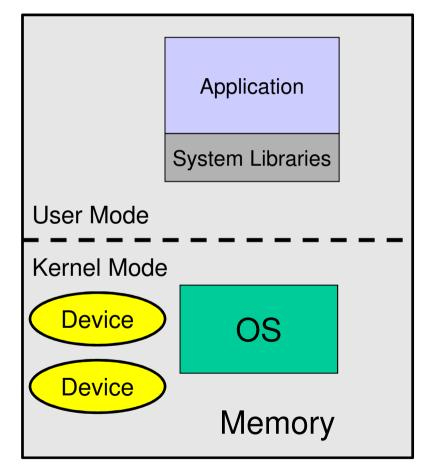
System libraries are just that, libraries of support functions (procedures, subroutines)

- Only a subset of library functions are actually systems calls
 - strcmp(), memcpy(), are pure library functions
 - manipulate memory within the application, or perform computation
 - open(), close(), read(), write() are system calls
 - they cross the user-kernel boundary, e.g. to read from disk device
 - Implementation mainly focused on passing request to OS and returning result to application
- System call functions are in the library for convenience
 - try man syscalls on Linux



Operating System Software

- Fundamentally, OS functions the same way as ordinary computer software
 - It is a program that is executed (just like applications)
 - It has more privileges
- Operating system relinquishes control of the processor to execute other programs
 - Reestablishes control after
 - System calls
 - Interrupts (especially timer interrupts)





Major OS Concepts (Overview)

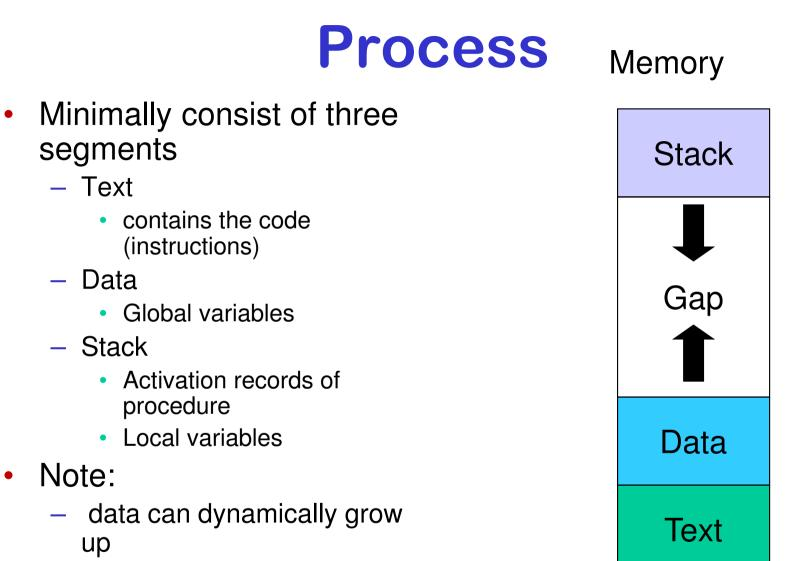
- Processes
- Concurrency and deadlocks
- Memory management
- Files
- Scheduling and resource management
- Information Security and Protection



Processes

- A program in execution
- An instance of a program running on a computer
- The entity that can be assigned to and executed on a processor
- A unit of resource ownership





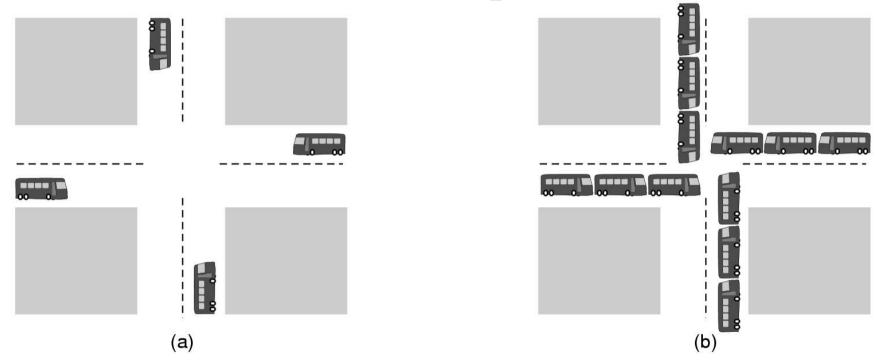
 The stack can dynamically grow down

Process state

- Consists of three components
 - An executable program
 - text
 - Associated data needed by the program
 - Data and stack
 - Execution context of the program
 - Registers, program counter, stack pointer
 - Information the operating system needs to manage the process
 - OS-internal bookkeeping, files open, etc...



Multiple processes creates concurrency issues



(a) A potential deadlock. (b) an actual deadlock.



Memory Management

- The view from thirty thousand feet
 - Process isolation
 - Prevent processes from accessing each others data
 - Automatic allocation and management
 - Don't want users to deal with physical memory directly
 - Protection and access control
 - Still want controlled sharing
 - Long-term storage
 - OS services
 - Virtual memory
 - File system



Virtual Memory

- Allows programmers to address memory from a logical point of view
 - Gives apps the illusion of having RAM to themselves
 - Logical addresses are independent of other processes
 - Provides isolation of processes from each other
- Can overlap execution of one process while swapping in/out others to disk.





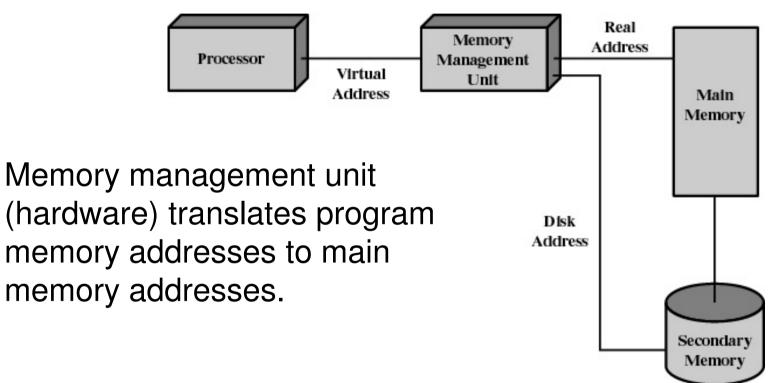


Figure 2.10 Virtual Memory Addressing

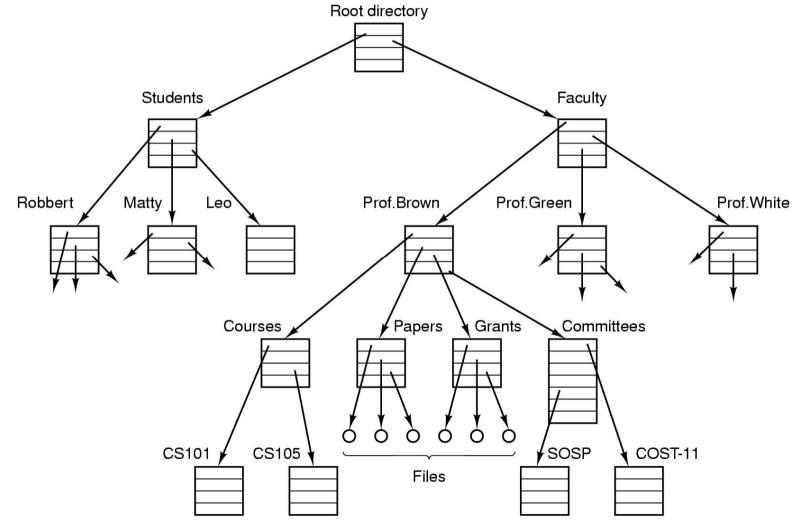


File System

- Implements long-term store
- Information stored in named objects called files



Example File System





27

Information Protection and Security

- Access control
 - regulate user access to the system
 - Involves authentication
- Information flow control
 - regulate flow of data within the system and its delivery to users



Scheduling and Resource Management

- Fairness
 - give equal and fair access to all processes
- Differential responsiveness
 - discriminate between different classes of jobs
- Efficiency
 - maximize throughput, minimize response time, and accommodate as many uses as possible



Operating System Internal Structure?



Classic Operating System Structure

- The layered approach
 - **Processor allocation** a) and multiprogramming
 - Memory Management b) 60
 - Devices **C**)
 - File system d)
 - Users e)
- Each layer depends on the inner layers



d

e

С

а

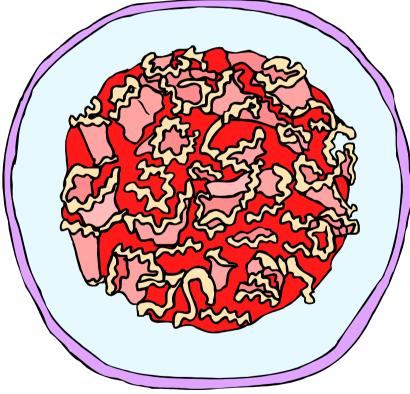
Operating System Structure

- In practice, layering is only a guide
 - Operating Systems have many interdependencies
 - Scheduling on virtual memory
 - Virtual memory (VM) on I/O to disk
 - VM on files (page to file)
 - Files on VM (memory mapped files)
 - And many more...



The Monolithic Operating System Structure

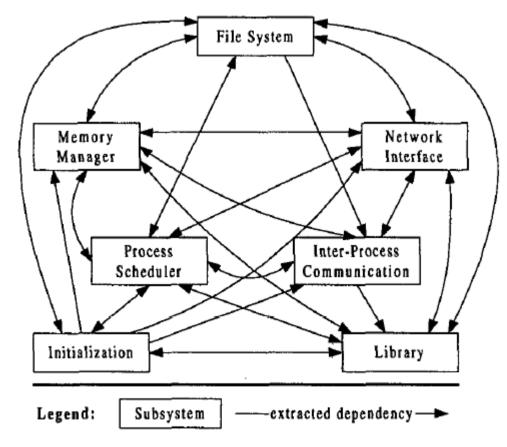
- Also called the "spaghetti nest" approach
 - Everything is tangled up with everything else.
- Linux, Windows,





The Monolithic Operating System Structure

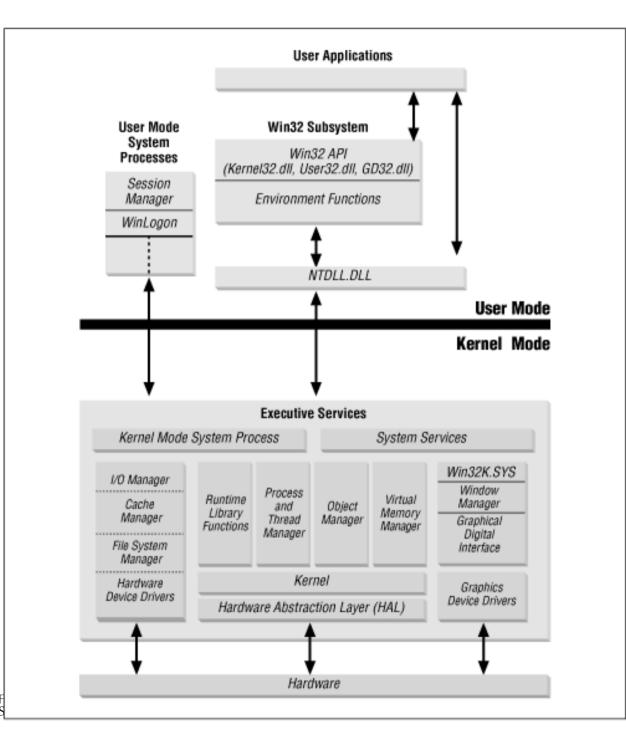
 However, some reasonable structure usually prevails



Bowman, I. T., Holt, R. C., and Brewster, N. V. 1999. Linux as a case study: its extracted software architecture. In *Proceedings of the 21st international Conference on Software Engineering* (Los Angeles, California, United States, May 16 - 22, 1999). ICSE '99. ACM, New York, NY, 555-563. DOI= http://doi.acm.org/10.1145/302405.302691



34





Computer Hardware Review

Chapter 1.4



Learning Outcomes

- Understand the basic components of computer hardware
 - CPU, buses, memory, devices controllers, DMA, Interrupts, hard disks
- Understand the concepts of memory hierarchy and caching, and how they affect performance.

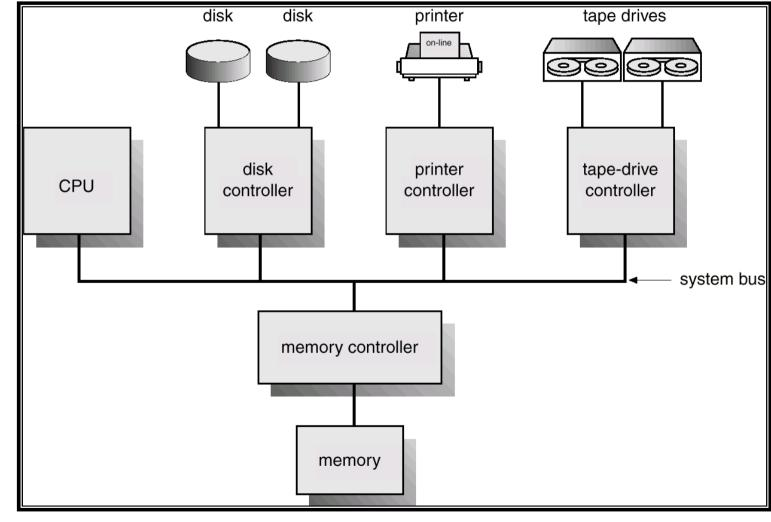


Operating Systems

- Exploit the hardware available
- Provide a set of high-level services that represent or are implemented by the hardware.
- Manages the hardware reliably and efficiently
- Understanding operating systems requires a basic understanding of the underlying hardware



Basic Computer Elements



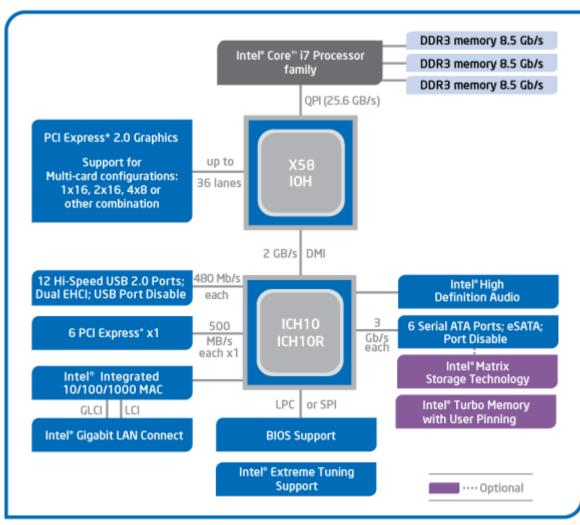


Basic Computer Elements

- CPU
 - Performs computations
 - Load data to/from memory via system bus
- Device controllers
 - Control operation of their particular device
 - Operate in parallel with CPU
 - Can also load/store to memory (Direct Memory Access, DMA)
 - Control register appear as memory locations to CPU
 - Or I/O ports
 - Signal the CPU with "interrupts"
- Memory Controller
 - Responsible for refreshing dynamic RAM
 - Arbitrating access between different devices and CPU



The real world is logically similar, but more complex





A Simple Model of CPU Computation

• The fetch-execute cycle

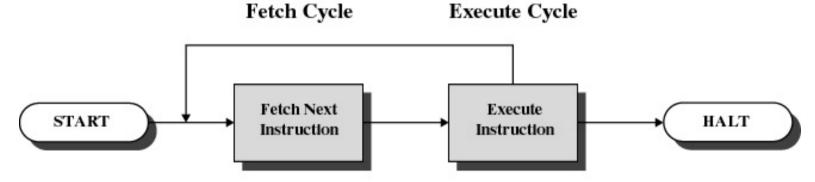


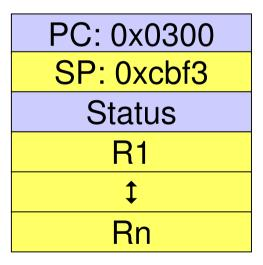
Figure 1.2 Basic Instruction Cycle



A Simple Model of CPU Computation

- The fetch-execute cycle
 - Load memory contents from address in program counter (PC)
 - The instruction
 - Execute the instruction
 - Increment PC
 - Repeat

CPU Registers

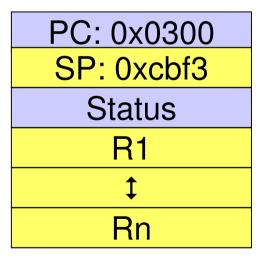




A Simple Model of CPU Computation

- Stack Pointer
- Status Register
 - Condition codes
 - Positive result
 - Zero result
 - Negative result
- General Purpose Registers
 - Holds operands of most instructions
 - Enables programmers (compiler) to minimise memory references.

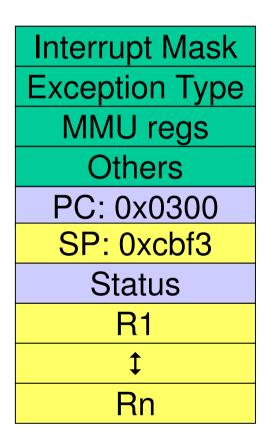
CPU Registers





Privileged-mode Operation CPU Registers

- To protect operating system execution, two or more CPU modes of operation exist
 - Privileged mode (system-, kernel-mode)
 - All instructions and registers are available
 - User-mode
 - Uses 'safe' subset of the instruction set
 - E.g. no disable interrupts instruction
 - Only 'safe' registers are accessible





'Safe' registers and instructions

- Registers and instructions are safe if
 - Only affect the state of the application itself
 - They cannot be used to uncontrollably interfere with
 - The operating system
 - Other applications
 - They cannot be used to violate a correctly implemented operating system.



Example Unsafe Instruction

- "cli" instruction on x86 architecture
 Disables interrupts
- Example exploit

cli /* disable interrupts */

while (true)

/* loop forever */;



Privileged-mode Operation

Memory Address Space

•	The accessibility of addresses within an address space changes depending on operating mode – To protect kernel code and data	0xFFFFFFFF	Accessible only to Kernel-mode
•	Note: The exact memory ranges are usually configurable, and vary between CPU architectures and/or operating systems.	0x8000000	Accessible to User- and Kernel-mode
		0x00000000	



I/O and Interrupts

- I/O events (keyboard, mouse, incoming network packets) happen at unpredictable times
- How does the CPU know when to service an I/O event?



Interrupts

- An interruption of the normal sequence of execution
- A suspension of processing caused by an event external to that processing, and performed in such a way that the processing can be resumed.
- Improves processing efficiency
 - Allows the processor to execute other instructions while an I/O operation is in progress
 - Avoids unnecessary completion checking (polling)



Interrupt Cycle

- Processor checks for interrupts
- If no interrupts, fetch the next instruction
- If an interrupt is pending, divert to the interrupt handler

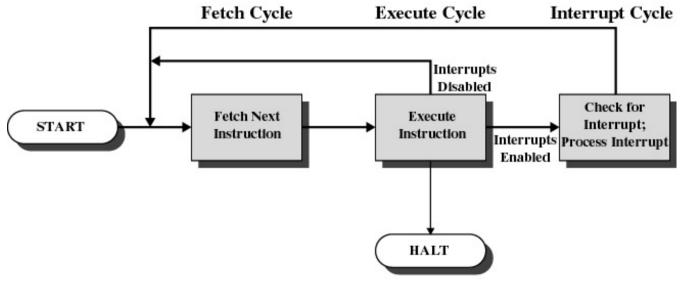




Figure 1.7 Instruction Cycle with Interrupts

Interrupt Terminology

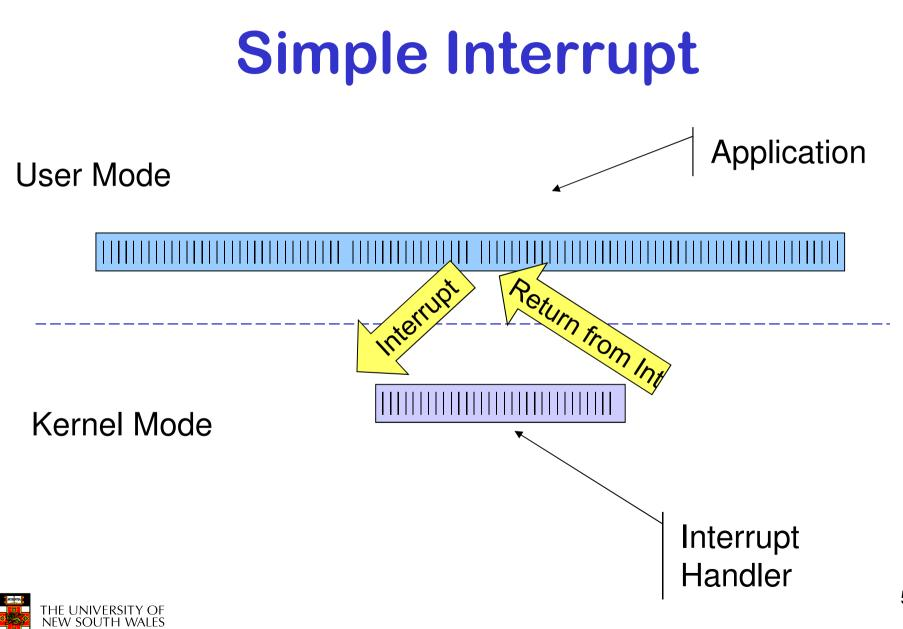
- Program *exceptions*
 - (sometimes called *synchronous interrupts, traps*)
 - Arithmetic overflow
 - Division by zero
 - Executing an illegal/privileged instruction
 - Reference outside user's memory space.
- Asynchronous (external) interrupts (usually just called *interrupts*)
 - Timer
 - I/O
 - Hardware or power failure



Interrupt Handler

- A software routine that determines the nature of the interrupt and performs whatever actions are needed.
- Control is transferred to the handler by *hardware*.
- The handler is generally part of the operating system.

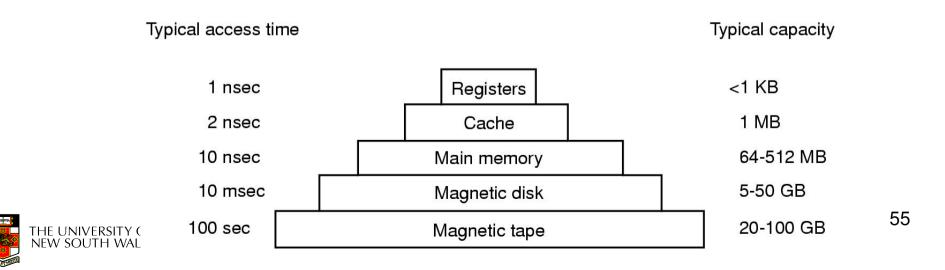




Memory Hierarchy

- Going down the hierarchy
 - Decreasing cost per bit
 - Increasing capacity
 - Increasing access time

- Decreasing frequency of access to the memory by the processor
 - Hopefully
 - Principle of locality!!!!!




Caching as a general technique

- Given a two-levels data storage: small and fast, versus large and slow,
- Can speed access to slower data by using intermediate-speed memory as a cache.



A hardware approach to improving system performance?

CPU Registers Fast

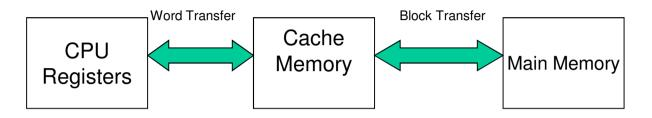


Cache Memory (SRAM) Fast

Main Memory (DRAM) Slow








- CPU cache is fast memory placed between the CPU and main memory
 - 1 to a few cycles access time compared to RAM access time of tens hundreds of cycles
- Holds recently used data or instructions to save memory accesses.
- Matches slow RAM access time to CPU speed if high hit rate
- Is hardware maintained and (mostly) transparent to software
- Sizes range from few kB to several MB.
- Usually a hierarchy of caches (2–5 levels), on- and off-chip.
- Block transfers can achieve higher transfer bandwidth than single words.
 - Also assumes probability of using newly fetch data is higher than the probability of reusing ejected data.



Performance

- What is the effective access time of memory subsystem?
- Answer: It depends on the hit rate in the first level.





Effective Access Time

- $T_{eff} = H \times T_1 + (1 H) \times T_2$
- $T_1 =$ access time of memory 1
- $T_2 =$ access time of memory 2
- H = hit rate in memory 1
- T_{eff} = effective access time of system



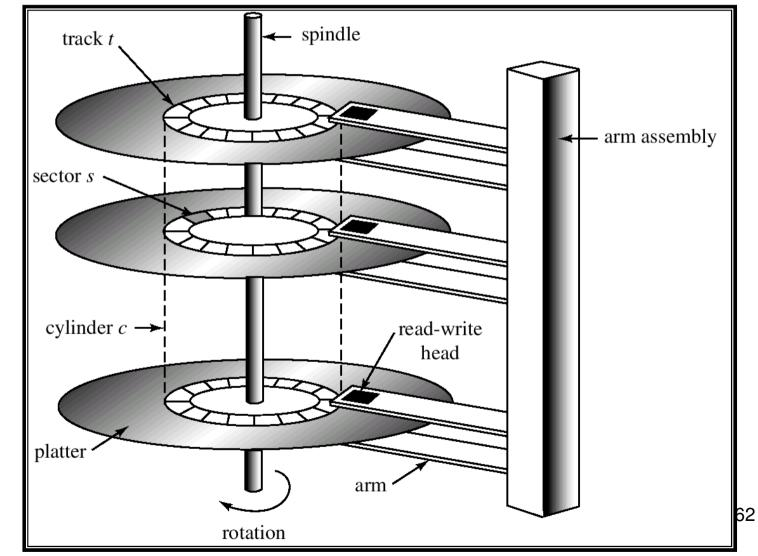
Example

- Cache memory access time 1ns
- Main memory access time 10ns
- Hit rate of 95%

$$T_{eff} = 0.95 \times 10^{-9} + (1 - 0.95) \times (10^{-9} + 10 \times 10^{-9})$$
$$= 1.5 \times 10^{-9}$$



Moving-Head Disk Mechanism






Example Disk Access Times

- Disk can read/write data relatively fast
 - 15,000 rpm drive 80 MB/sec
 - 1 KB block is read in 12 microseconds
- Access time dominated by time to locate the head over data
 - Rotational latency
 - Half one rotation is 2 milliseconds
 - Seek time
 - Full inside to outside is 8 milliseconds
 - Track to track .5 milliseconds
- 2 milliseconds is 164KB in "lost bandwidth"



A OS approach to improving system performance?

CPU Registers Fast



Main Memory (DRAM) Fast

Hard disk Slow...



A Strategy: Avoid Waiting for Disk Access

- Keep a subset of the disk's data in main memory
- ⇒ OS uses main memory as a *cache* of disk contents

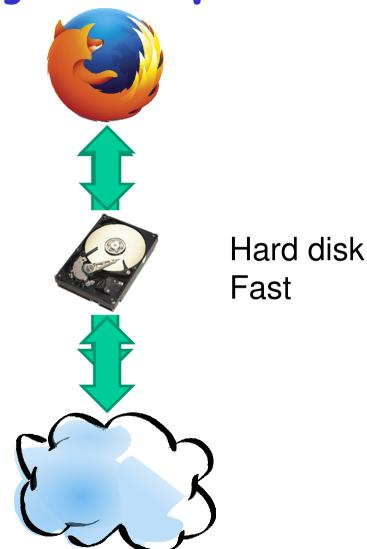


Application approach to improving system performance

Web browser Fast

Internet Slow...





A Strategy: Avoid Waiting for Internet Access

- Keep a subset of the Internet's data on disk
- ⇒ Application uses disk as a *cache* of the Internet

