Chapter 3

Deadlocks

- 3.1. Resource
- 3.2. Introduction to deadlocks
- 3.3. The ostrich algorithm
- 3.4. Deadlock detection and recovery
- 3.5. Deadlock avoidance
- 3.6. Deadlock prevention
- 3.7. Other issues



Resources

- Examples of computer resources
 - printers
 - tape drives
 - Tables in a database
- Processes need access to resources in reasonable order
- Suppose a process holds resource A and requests resource B
 - at same time another process holds B and requests A
 - both are blocked and remain so



Resources

- Deadlocks occur when ...
 - processes are granted exclusive access to devices
 - we refer to these devices generally as <u>resources</u>
- Preemptable resources
 - can be taken away from a process with no ill effects
- Nonpreemptable resources
 - will cause the process to fail if taken away



Resources

- Sequence of events required to use a resource
 - 1. request the resource
 - 2. use the resource
 - 3. release the resource
- Must wait if request is denied
 - requesting process may be blocked
 - may fail with error code



Example Resource usage

```
semaphore res_1, res_2;
                                semaphore res_1, res_2;
void proc_A() {
                                void proc_A() {
  down(&res 1);
                                   down(&res 1);
  down(&res_2);
                                   down(&res_2);
  use both res();
                                   use both res();
  up(&res_2);
                                   up(&res_2);
  up(&res_1);
                                   up(&res_1);
void proc_B() {
                                void proc_B() {
  down(&res_1);
                                   down(&res_2);
  down(&res 2);
                                   down(&res 1);
  use both res();
                                   use_both_res();
  up(&res_2);
                                   up(&res_1);
  up(&res 1);
                                   up(&res 2);
```



Introduction to Deadlocks

- Formal definition :
 - A set of processes is deadlocked if each process in the set is waiting for an event that only another process in the set can cause
- Usually the event is release of a currently held resource
- None of the processes can ...
 - run
 - release resources
 - be awakened



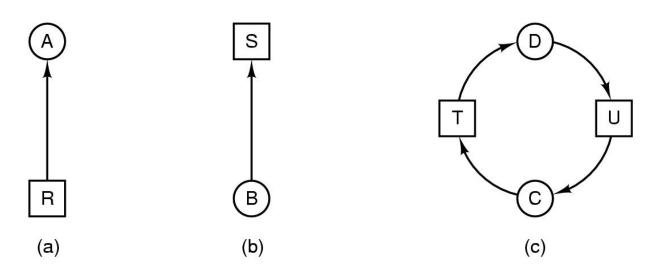
Four Conditions for Deadlock

- Mutual exclusion condition
 - each resource assigned to 1 process or is available
- 2. Hold and wait condition
 - process holding resources can request additional
- 3. No preemption condition
 - previously granted resources cannot forcibly taken away
- 4. Circular wait condition
 - must be a circular chain of 2 or more processes
 - each is waiting for resource held by next member of the chain



Deadlock Modeling

Modeled with directed graphs



- resource R assigned to process A
- process B is requesting/waiting for resource S
- process C and D are in deadlock over resources T and U



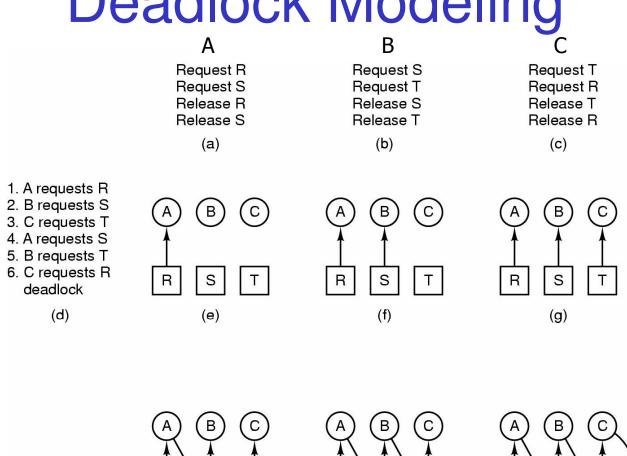
Deadlock

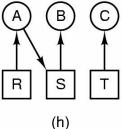
Strategies for dealing with Deadlocks

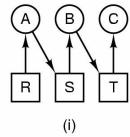
- just ignore the problem altogether
- detection and recovery
- 3. dynamic avoidance
 - careful resource allocation
- 4. prevention
 - negating one of the four necessary conditions

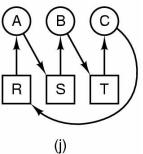


Deadlock Modeling











Deadlock Modeling

1. A requests R 2. C requests T (в) 3. A requests S 4. C requests R 5. A releases R 6. A releases S R R no deadlock (k) **(l)** (m) (n) (B) (в) (B)R S R R S



How deadlock can be avoided

(p)

(q)

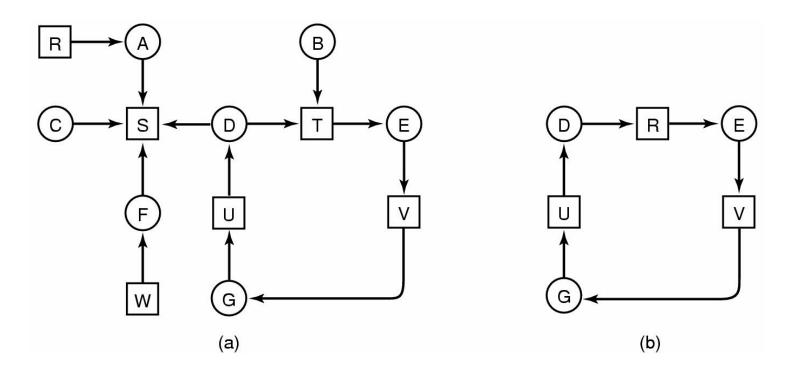
(0)

Approach 1: The Ostrich Algorithm

- Pretend there is no problem
- Reasonable if
 - deadlocks occur very rarely
 - cost of prevention is high
 - Example of "cost", only one process runs at a time
- UNIX and Windows takes this approach
- It's a trade off between
 - Convenience (engineering approach)
 - Correctness (mathematical approach)



Approach 2 Detection with One Resource of Each Type



- Note the resource ownership and requests
- A cycle can be found within the graph, denoting deadlock



What about resources with multiple units?

 We need an approach for dealing with resources that consist of more than a single unit.



Detection with Multiple Resources of Each Type

Resources in existence
$$(E_1, E_2, E_3, ..., E_m)$$

Current allocation matrix

Row n is current allocation to process n

Request matrix

$$\begin{bmatrix} R_{11} & R_{12} & R_{13} & \cdots & R_{1m} \\ R_{21} & R_{22} & R_{23} & \cdots & R_{2m} \\ \vdots & \vdots & \vdots & & \vdots \\ R_{n1} & R_{n2} & R_{n3} & \cdots & R_{nm} \end{bmatrix}$$
Row 2 is what process 2 needs

Data structures needed by deadlock detection algorithm



Note the following invariant

Sum of current resource allocation + resources available = resources that exist

$$\sum_{i=1}^{n} C_{ij} + A_{j} = E_{j}$$



Detection with Multiple Resources of Each Type

Tape drives
$$A = (4 \ 2 \ 3 \ 1)$$

$$A = (2 \ 1 \ 0 \ 0)$$

Current allocation matrix

$$C = \begin{bmatrix} 0 & 0 & 1 & 0 \\ 2 & 0 & 0 & 1 \\ 0 & 1 & 2 & 0 \end{bmatrix} \qquad R = \begin{bmatrix} 2 & 0 & 0 & 1 \\ 1 & 0 & 1 & 0 \\ 2 & 1 & 0 & 0 \end{bmatrix}$$

Request matrix

An example for the deadlock detection algorithm



Detection Algorithm

- 1. Look for an unmarked process *Pi*, for which the *i*-th row of R is less than or equal to A
- 2. If found, add the *i*-th row of C to A, and mark *Pi*. Go to step 1
- 3. If no such process exists, terminate.

Remaining processes are deadlocked



$$E = (4 \ 2 \ 3 \ 1)$$

$$C = \begin{pmatrix} 0 & 0 & 1 & 0 \\ 2 & 0 & 0 & 1 \\ 0 & 1 & 2 & 0 \end{pmatrix}$$

$$A = (2 \ 1 \ 0 \ 0)$$

$$R = \begin{pmatrix} 2 & 0 & 0 & 1 \\ 1 & 0 & 1 & 0 \\ 2 & 1 & 0 & 0 \end{pmatrix}$$

$$E = (4 \ 2 \ 3 \ 1)$$

$$A = (2 \ 1 \ 0 \ 0)$$

$$C = \begin{pmatrix} 0 & 0 & 1 & 0 \\ 2 & 0 & 0 & 1 \\ 0 & 1 & 2 & 0 \end{pmatrix} \qquad R = \begin{pmatrix} 2 & 0 & 0 & 1 \\ 1 & 0 & 1 & 0 \\ 2 & 1 & 0 & 0 \end{pmatrix}$$



$$E = (4 \ 2 \ 3 \ 1)$$

$$C = \begin{pmatrix} 0 & 0 & 1 & 0 \\ 2 & 0 & 0 & 1 \\ 0 & 1 & 2 & 0 \end{pmatrix}$$

$$A = (2 \ 2 \ 2 \ 0)$$

$$R = \begin{pmatrix} 2 & 0 & 0 & 1 \\ 1 & 0 & 1 & 0 \\ 2 & 1 & 0 & 0 \end{pmatrix}$$

$$E = (4 \quad 2 \quad 3 \quad 1)$$

$$A = (2 \ 2 \ 2 \ 0)$$

$$C = \begin{pmatrix} 0 & 0 & 1 & 0 \\ 2 & 0 & 0 & 1 \\ 0 & 1 & 2 & 0 \end{pmatrix} \qquad \begin{pmatrix} 2 & 0 & 0 & 1 \\ 1 & 0 & 1 & 0 \\ 2 & 1 & 0 & 0 \end{pmatrix}$$



$$E = (4 \quad 2 \quad 3 \quad 1)$$

$$A = (4 \ 2 \ 2 \ 1)$$

$$\mathbf{C} = \begin{pmatrix} 0 & 0 & 1 & 0 \\ 2 & 0 & 0 & 1 \\ 0 & 1 & 2 & 0 \end{pmatrix} \qquad \mathbf{C} = \begin{pmatrix} 2 & 0 & 0 & 1 \\ 1 & 0 & 1 & 0 \\ 2 & 1 & 0 & 0 \end{pmatrix}$$



$$E = (4 \ 2 \ 3 \ 1)$$

$$\Sigma = \begin{pmatrix} 0 & 0 & 1 & 0 \\ 2 & 0 & 0 & 1 \\ 0 & 1 & 2 & 0 \end{pmatrix}$$

$$A = (4 \ 2 \ 2 \ 1)$$

$$R = \begin{pmatrix} 2 & 0 & 0 & 1 \\ 1 & 0 & 1 & 0 \\ 2 & 1 & 0 & 0 \end{pmatrix}$$

$$E = (4 \ 2 \ 3 \ 1)$$

$$A = (4 \ 2 \ 2 \ 1)$$

$$\mathbf{C} = \begin{pmatrix} 0 & 0 & 1 & 0 \\ 2 & 0 & 0 & 1 \\ 0 & 1 & 2 & 0 \end{pmatrix}$$

$$R = \begin{pmatrix} 2 & 0 & 0 & 1 \\ 1 & 0 & 1 & 0 \\ 2 & 1 & 0 & 0 \end{pmatrix}$$

$$E = (4 \ 2 \ 3 \ 1)$$

$$\Sigma = \begin{pmatrix}
0 & 0 & 1 & 0 \\
2 & 0 & 0 & 1 \\
0 & 1 & 2 & 0
\end{pmatrix}$$

$$A = (4 \ 2 \ 3 \ 1)$$

$$R = \begin{pmatrix} 2 & 0 & 0 & 1 \\ 1 & 0 & 1 & 0 \\ 2 & 1 & 0 & 0 \end{pmatrix}$$

- Algorithm terminates with no unmarked processes
 - We have no dead lock



 Suppose, P3 needs a CD-ROM as well as 2 Tapes and a Plotter

$$E = (4 \quad 2 \quad 3 \quad 1)$$

$$C = \begin{pmatrix} 0 & 0 & 1 & 0 \\ 2 & 0 & 0 & 1 \\ 0 & 1 & 2 & 0 \end{pmatrix}$$

$$A = (2 \ 1 \ 0 \ 0)$$

$$R = \begin{pmatrix} 2 & 0 & 0 & 1 \\ 1 & 0 & 1 & 0 \\ 2 & 1 & 0 & 1 \end{pmatrix}$$

Recovery from Deadlock

- Recovery through preemption
 - take a resource from some other process
 - depends on nature of the resource
- Recovery through rollback
 - checkpoint a process periodically
 - use this saved state
 - restart the process if it is found deadlocked



Recovery from Deadlock

- Recovery through killing processes
 - crudest but simplest way to break a deadlock
 - kill one of the processes in the deadlock cycle
 - the other processes get its resources
 - choose process that can be rerun from the beginning



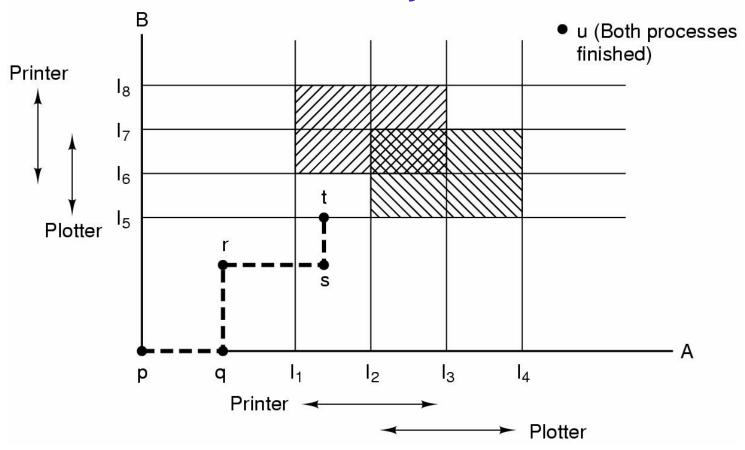
Approach 3 Deadlock Avoidance

- Instead of detecting deadlock, can we simply avoid it?
 - YES, but only if enough information is available in advance.
 - Maximum number of each resource required



Deadlock Avoidance

Resource Trajectories







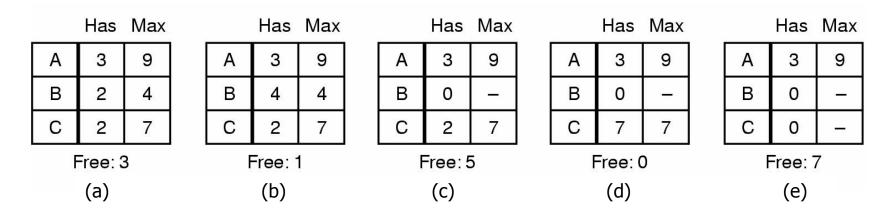
Safe and Unsafe States

- A state is safe if
 - The system is not deadlocked
 - There exists a scheduling order that results in every process running to completion, even if they all request their maximum resources immediately



Safe and Unsafe States

Note: We have 10 units of the resource



Demonstration that the state in (a) is safe



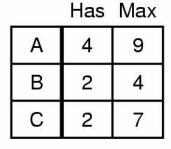
Safe and Unsafe States

A requests one extra unit resulting in (b)

	Has	Max
Α	3	9
В	2	4
С	2	7

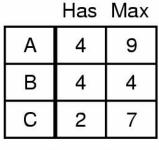
Free: 3

(a)



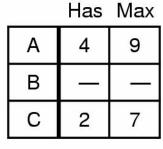
Free: 2

(b)



Free: 0

(c)



Free: 4

(d)

Demonstration that the state in b is not safe



Safe and Unsafe State

- Unsafe states are not necessarily deadlocked
 - With a lucky sequence, all process may complete
 - However, we cannot guarantee that they will complete (not deadlock)
- Safe states guarantee we will eventually complete all processes
- Deadlock avoidance algorithm
 - Only grant requests that result in safe states

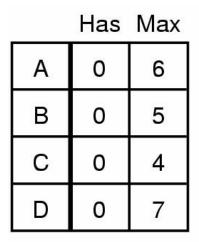


Bankers Algorithm

- Modelled on a Banker with Customers
 - The banker has a limited amount of money to loan customers
 - Limited number of resources
 - Each customer can borrow money up to the customer's credit limit
 - Maximum number of resources required
- Basic Idea
 - Keep the bank in a safe state
 - So all customers are happy even if they all request to borrow up to their credit limit at the same time.
 - Customers wishing to borrow such that the bank would enter an unsafe state must wait until somebody else repays their loan such that the transaction becomes safe.



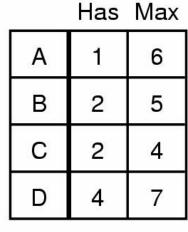
The Banker's Algorithm for a Single Resource



Free: 10 (a)

	Has	Max
Α	1	6
В	1	5
С	2	4
D	4	7

Free: 2 (b)



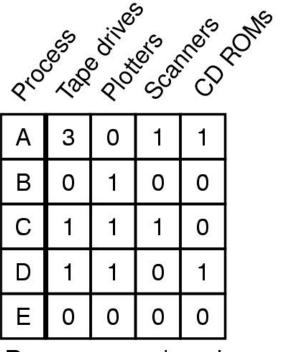
Free: 1

(c)

- Three resource allocation states
 - safe
 - safe
 - unsafe



Banker's Algorithm for Multiple Resources



Resources assigned

Q ^t O	No.	Sino	in Co	The S	SOM,
Α	1	1	0	0	E = (6342) P = (5322)
В	0	1	7	2	P = (5322) A = (1020)
С	3	1	0	0	(1.525)
D	0	0	τ-	0	
Е	2	1	1	0	

Resources still needed

Example of banker's algorithm with multiple resources



Bankers Algorithm is used rarely in practice

- It is difficult (sometime impossible) to know in advance
 - the resources a process will require
 - the number of processes in a dynamic system



Approach 4 Deadlock Prevention

Attacking the Mutual Exclusion Condition

- Not feasible in general
 - Some devices/resource are intrinsically not shareable.



Attacking the Hold and Wait Condition

- Require processes to request resources before starting
 - a process never has to wait for what it needs

Problems

- may not know required resources at start of run
- also ties up resources other processes could be using

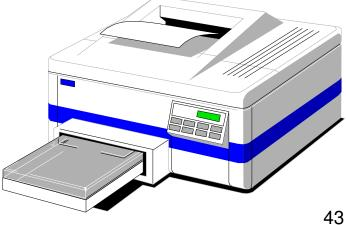
Variation:

- process must give up all resources
- then request all immediately needed



Attacking the No Preemption Condition

- This is not a viable option
- Consider a process given the printer
 - halfway through its job
 - now forcibly take away printer
 - **-!!??**

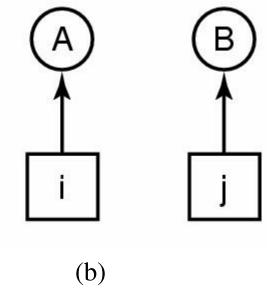




Attacking the Circular Wait Condition

- 1. Imagesetter
- 2. Scanner
- 3. Plotter
- 4. Tape drive
- 5. CD Rom drive

(a)

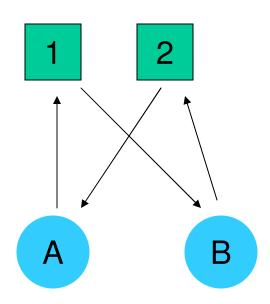


Numerically ordered resources



Attacking the Circular Wait Condition

- The displayed deadlock cannot happen
 - If A requires 1, it must acquire it before acquiring 2
 - Note: If B has 1, all higher numbered resources must be free or held by processes who doesn't need 1
- Resources ordering is a common technique in practice!!!!!



Summary of approaches to deadlock prevention

Condition

- Mutual Exclusion
- Hold and Wait
- No Preemption
- Circular Wait

Approach

- Not feasible
- Request resources initially
- Take resources away
- Order resources



Nonresource Deadlocks

- Possible for two processes to deadlock
 - each is waiting for the other to do some task
- Can happen with semaphores
 - each process required to do a down() on two semaphores (mutex and another)
 - if done in wrong order, deadlock results



Starvation

- Starvation is where the overall system makes progress, but one or more processes never make progress.
 - Example: An algorithm to allocate a resource may be to give to shortest job first
 - Works great for multiple short jobs in a system
 - May cause long job to be postponed indefinitely, even though not blocked
- Solution:
 - First-come, first-serve policy

