# I/O Management Software

Chapter 5



# Operating System Design Issues

#### Efficiency

- Most I/O devices slow compared to main memory (and the CPU)
  - Use of multiprogramming allows for some processes to be waiting on I/O while another process executes
  - Often I/O still cannot keep up with processor speed
  - Swapping may used to bring in additional Ready processes
    - More I/O operations
- Optimise I/O efficiency especially Disk & Network I/O



# Operating System Design Issues

- The quest for generality/uniformity:
  - Ideally, handle all I/O devices in the same way
    - Both in the OS and in user applications
  - Problem:
    - Diversity of I/O devices
    - Especially, different access methods (random access versus stream based) as well as vastly different data rates.
    - Generality often compromises efficiency!
  - Hide most of the details of device I/O in lower-level routines so that processes and upper levels see devices in general terms such as read, write, open, close.



### I/O Software Layers

User-level I/O software

Device-independent operating system software

Device drivers

Interrupt handlers

Hardware

#### Layers of the I/O Software System



#### Interrupt Handlers

#### Interrupt handlers

- Can execute at (almost) any time
  - Raise (complex) concurrency issues in the kernel
  - Can propagate to userspace (signals, upcalls), causing similar issues
  - Generally structured so I/O operations block until interrupts notify them of completion
    - kern/dev/lamebus/lhd.c



#### Interrupt Handler Example

```
static int
lhd io(struct device *d,
       struct uio *uio)
 /* Loop over all the sectors
  * we were asked to do. */
 for (i=0; i<len; i++) {
                                   INT
 /* Wait until nobody else
   * is using the device. */
  P(lh->lh clear);
 /* Tell it what sector we want... */
  lhd wreg(lh, LHD REG SECT, sector+i);
  /* and start the operation. */
  lhd wreg(lh, LHD REG STAT, statval);
  /* Now wait until the interrupt
   * handler tells us we're done. */
  P(lh->lh done);
                                 SLEEP
 /* Get the result value
   * saved by the interrupt handler. */
  result = lh->lh result;
```

```
lhd iodone(struct lhd softc *lh, int err)
        lh->lh result = err;
        V(lh->lh done);
void
·lhd irq(void *vlh)
val = lhd rdreg(lh, LHD REG STAT);
 switch (val & LHD STATEMASK) {
  case LHD IDLE:
  case LHD WORKING:
    break;
  case LHD OK:
  case LHD INVSECT:
  case LHD MEDIA:
   lhd wreg(lh, LHD REG STAT, 0);
   lhd iodone(lh,
              lhd code to errno(lh, val));
   break;
```

#### Interrupt Handler Steps

- Save Registers not already saved by hardware interrupt mechanism
- (Optionally) set up context for interrupt service procedure
  - Typically, handler runs in the context of the currently running process
    - No expensive context switch
- Set up stack for interrupt service procedure
  - Handler usually runs on the kernel stack of current process
- Ack/Mask interrupt controller, re-enable other interrupts
  - What does this imply?



#### Interrupt Handler Steps

- Run interrupt service procedure
  - Acknowledges interrupt at device level
  - Figures out what caused the interrupt
    - Received a network packet, disk read finished, UART transmit queue empty
  - If needed, it signals blocked device driver
- In some cases, will have woken up a higher priority blocked thread
  - Choose newly woken thread to schedule next.
  - Set up MMU context for process to run next
  - What if we are nested?
- Load new/original process' registers
- Re-enable interrupt; Start running the new process



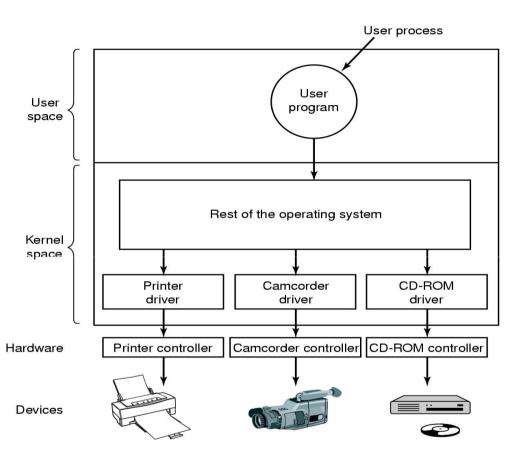
### Sleeping in Interrupts

- Interrupt generally has no context (runs on current stack)
  - Unfair to sleep interrupted process (deadlock possible)
  - Where to get context for long running operation?
  - What goes into the ready queue?
- What to do?
  - Top and Bottom Half
  - Linux implements with tasklets and workqueues
  - Generically, in-kernel thread(s) handle long running kernel operations.



- Logical position of device drivers is shown here
- Drivers (originally) compiled into the kernel
  - Including OS/161
  - Device installers were technicians
  - Number and types of devices rarely changed
- Nowadays they are dynamically loaded when needed
  - Linux modules
  - Typical users (device installers) can't build kernels
  - Number and types vary greatly
    - Even while OS is running (e.g hot-plug USB devices)

#### **Device Drivers**





#### **Device Drivers**

- Drivers classified into similar categories
  - Block devices and character (stream of data) device
- OS defines a standard (internal) interface to the different classes of devices
  - Device specs often help, e.g. USB
- Device drivers job
  - translate request through the device-independent standard interface (open, close, read, write) into appropriate sequence of commands (register manipulations) for the particular hardware
  - Initialise the hardware at boot time, and shut it down cleanly at shutdown



#### **Device Driver**

- After issuing the command to the device, the device either
  - Completes immediately and the driver simply returns to the caller
  - Or, device must process the request and the driver usually blocks waiting for an I/O complete interrupt.
- Drivers are re-entrant as they can be called by another process while a process is already blocked in the driver.
  - Re-entrant: Code that can be executed by more than one thread (or CPU) at the same time
    - Manages concurrency using synch primitives

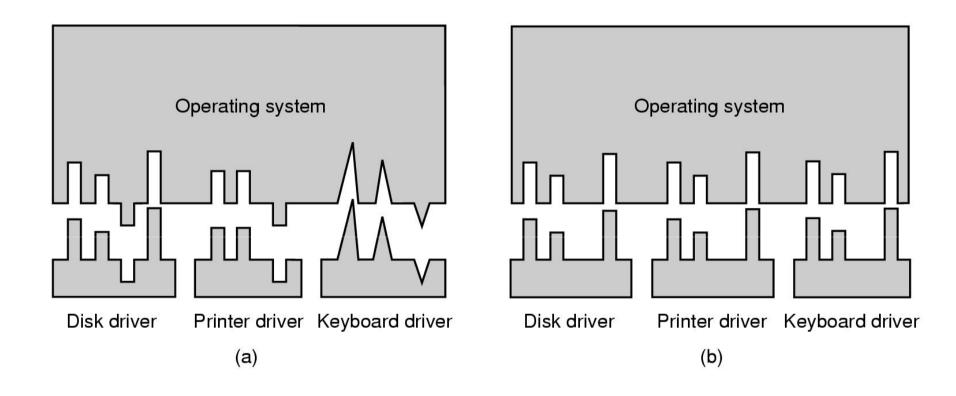


# Device-Independent I/O Software

- There is commonality between drivers of similar classes
- Divide I/O software into device-dependent and device-independent I/O software
- Device independent software includes
  - Buffer or Buffer-cache management
  - Managing access to dedicated devices
  - Error reporting



#### Device-Independent I/O Software



- (a) Without a standard driver interface
- (b) With a standard driver interface

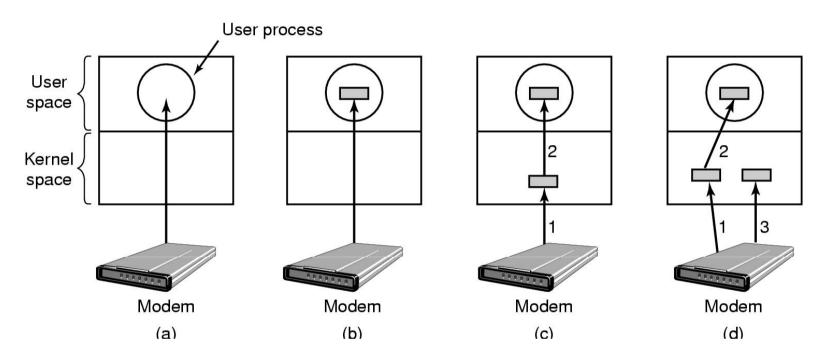


#### Driver ⇔ Kernel Interface

- Major Issue is uniform interfaces to devices and kernel
  - Uniform device interface for kernel code
    - Allows different devices to be used the same way
      - No need to rewrite file-system to switch between SCSI, IDE or RAM disk
    - Allows internal changes to device driver with fear of breaking kernel code
  - Uniform kernel interface for device code
    - Drivers use a defined interface to kernel services (e.g. kmalloc, install IRQ handler, etc.)
    - Allows kernel to evolve without breaking existing drivers
  - Together both uniform interfaces avoid a lot of programming implementing new interfaces



#### Device-Independent I/O Software



- (a) Unbuffered input
- (b) Buffering in user space
- (c) Single buffering in the kernel followed by copying to user space
- (d) Double buffering in the kernel



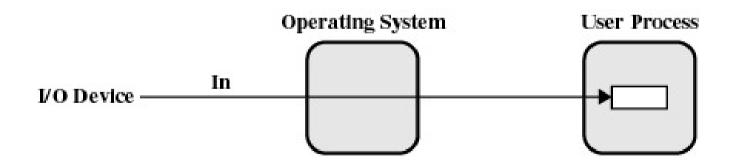
### No Buffering

- Process must read/write a device a byte/word at a time
  - Each individual system call adds significant overhead
  - Process must what until each I/O is complete
    - Blocking/interrupt/waking adds to overhead.
    - Many short runs of a process is inefficient (poor CPU cache temporal locality)



#### **User-level Buffering**

- Process specifies a memory buffer that incoming data is placed in until it fills
  - Filling can be done by interrupt service routine
  - Only a single system call, and block/wakeup per data buffer
    - Much more efficient





#### **User-level Buffering**

#### Issues

- What happens if buffer is paged out to disk
  - Could lose data while buffer is paged in
  - Could lock buffer in memory (needed for DMA), however many processes doing I/O reduce RAM available for paging.
     Can cause deadlock as RAM is limited resource
- Consider write case
  - When is buffer available for re-use?
    - Either process must block until potential slow device drains buffer
    - or deal with asynchronous signals indicating buffer drained



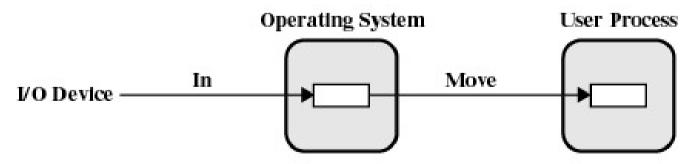
- Operating system assigns a buffer in main memory for an I/O request
- Stream-oriented
  - Used a line at time
  - User input from a terminal is one line at a time with carriage return signaling the end of the line
  - Output to the terminal is one line at a time



- Block-oriented
  - Input transfers made to buffer
  - Block moved to user space when needed
  - Another block is moved into the buffer
    - Read ahead



- User process can process one block of data while next block is read in
- Swapping can occur since input is taking place in system memory, not user memory
- Operating system keeps track of assignment of system buffers to user processes





## Single Buffer Speed Up

#### Assume

- T is transfer time for a block from device
- C is computation time to process incoming block
- M is time to copy kernel buffer to user buffer
- Computation and transfer can be done in parallel
- Speed up with buffering

$$\frac{T+C}{\max(T,C)+M}$$

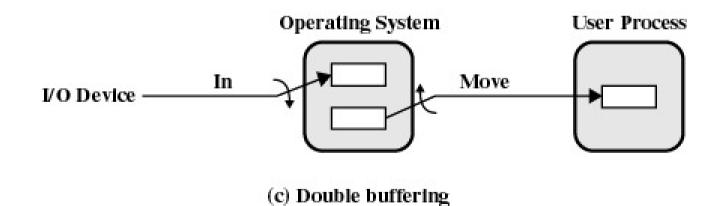


- What happens if kernel buffer is full, the user buffer is swapped out, and more data is received???
  - We start to lose characters or drop network packets



#### **Double Buffer**

- Use two system buffers instead of one
- A process can transfer data to or from one buffer while the operating system empties or fills the other buffer





#### Double Buffer Speed Up

- Computation and Memory copy can be done in parallel with transfer
- Speed up with double buffering

$$\frac{T+C}{\max(T,C+M)}$$

Usually M is much less than T giving a favourable result



#### **Double Buffer**

- May be insufficient for really bursty traffic
  - Lots of application writes between long periods of computation
  - Long periods of application computation while receiving data
  - Might want to read-ahead more than a single block for disk



#### Circular Buffer

- More than two buffers are used
- Each individual buffer is one unit in a circular buffer
- Used when I/O operation must keep up with process



(d) Circular buffering



#### Important Note

 Notice that buffering, double buffering, and circular buffering are all

# Bounded-Buffer Producer-Consumer Problems



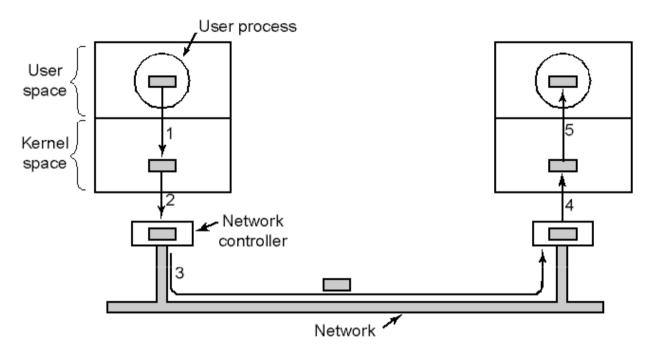
### Is Buffering Always Good?

$$\frac{T+C}{\max(T,C)+M} \quad \frac{T+C}{\max(T,C+M)}$$
 Single Double

Can M be similar or greater than C or T?



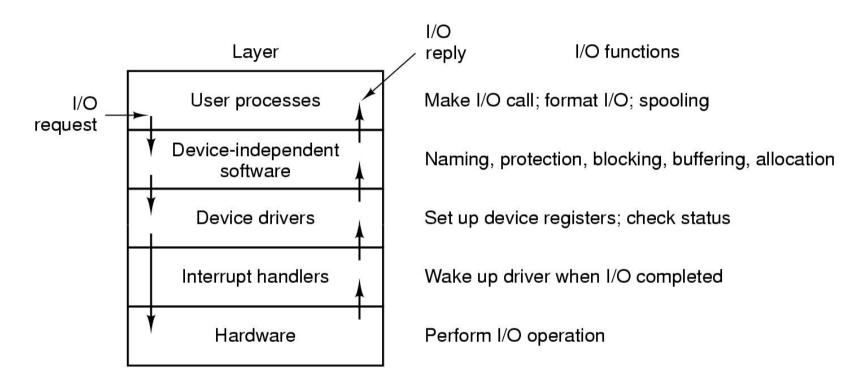
#### **Buffering in Fast Networks**



- Networking may involve many copies
- Copying reduces performance
  - Especially if copy costs are similar to or greater than computation or transfer costs
- Super-fast networks put significant effort into achieving zero-copy
- Buffering also increases latency



## I/O Software Summary



## Layers of the I/O system and the main functions of each layer

