### Introduction to Operating Systems

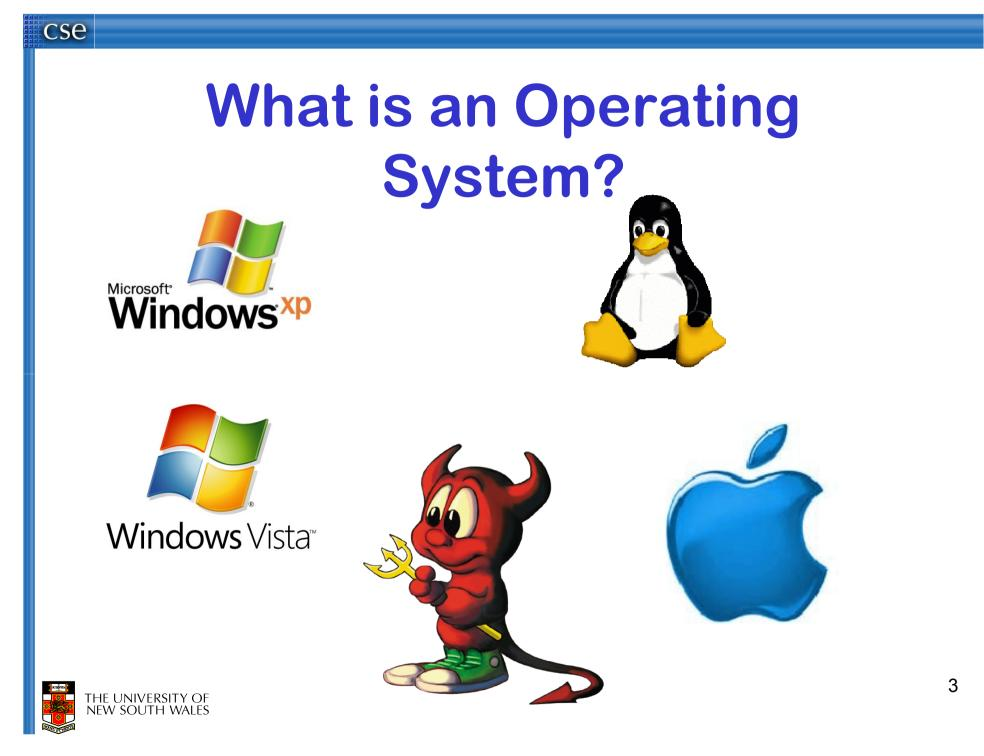
Chapter 1 – 1.3 Chapter 1.5 – 1.9

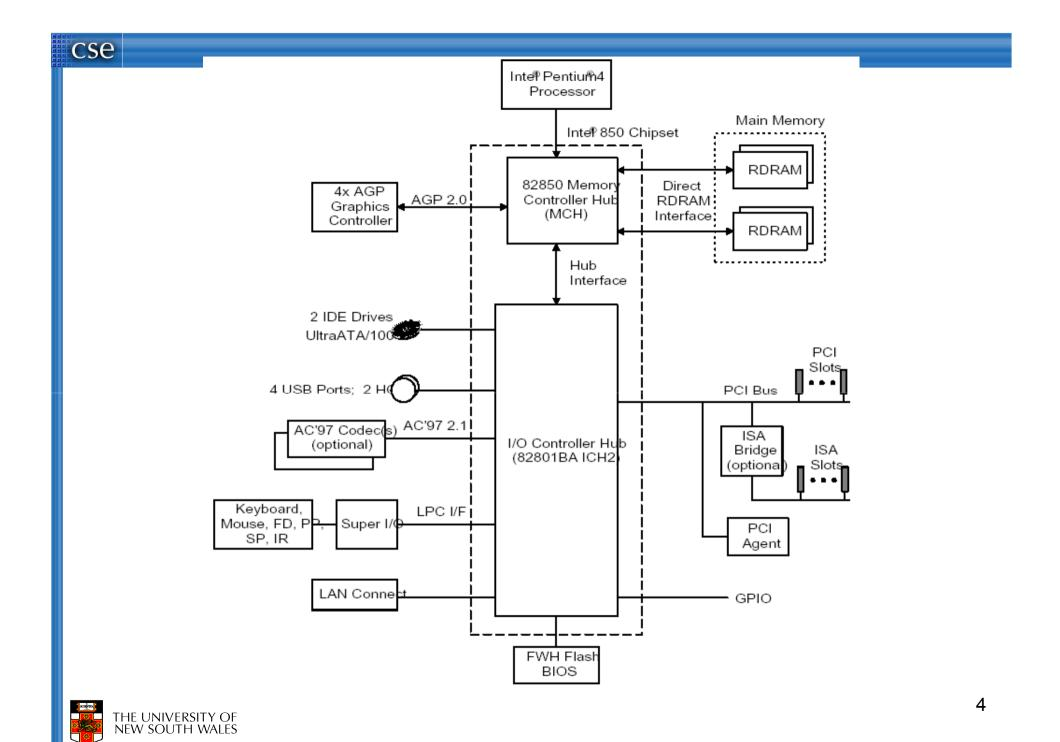


### **Learning Outcomes**

- High-level understand what is an operating system and the role it plays
- A high-level understanding of the structure of operating systems, applications, and the relationship between them.
- Some knowledge of the services provided by operating systems.
- Exposure to some details of major OS concepts.







### Viewing the Operating System as an Abstract Machine

- Extends the basic hardware with added functionality
- Provides high-level abstractions
  - More programmer friendly
  - Common core for all applications
- It hides the details of the hardware
  - Makes application code portable





Disk




CPU



Network Bandwidth





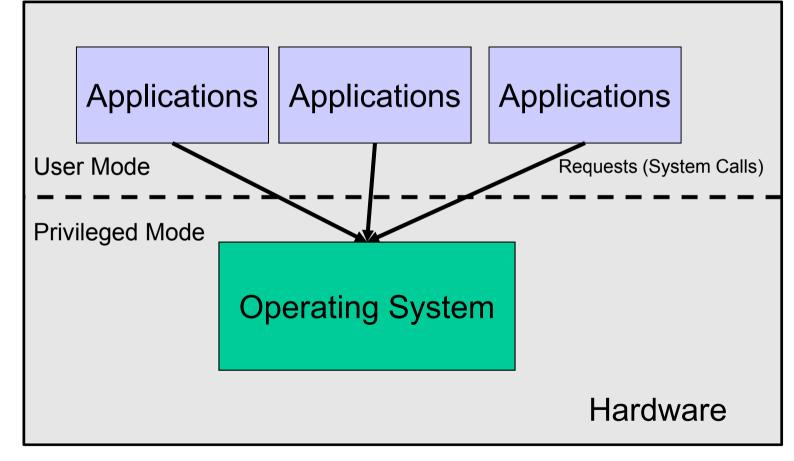


### Viewing the Operating System as a Resource Manager

- Responsible for allocating resources to users and processes
- Must ensure
  - No Starvation
  - Progress
  - Allocation is according to some desired policy
    - First-come, first-served; Fair share; Weighted fair share; limits (quotas), etc...
  - Overall, that the system is efficiently used



#### **Traditional View: the Operating System as the Privileged Component**





# Kernel

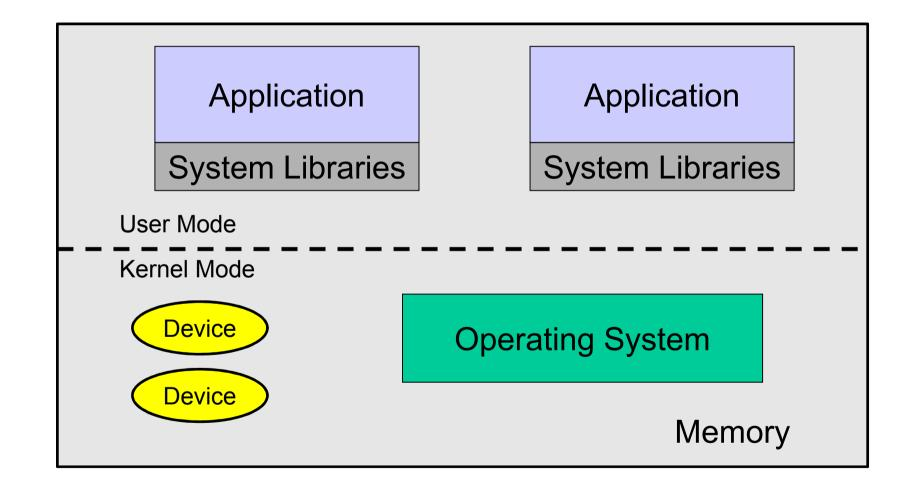
- Portion of the operating system that is running in *privileged mode*
- Usually resident in main memory
- Contains fundamental functionality
  - Whatever is required to implement other services
  - Whatever is required to provide security
- Contains most-frequently used functions
- Also called the nucleus or supervisor



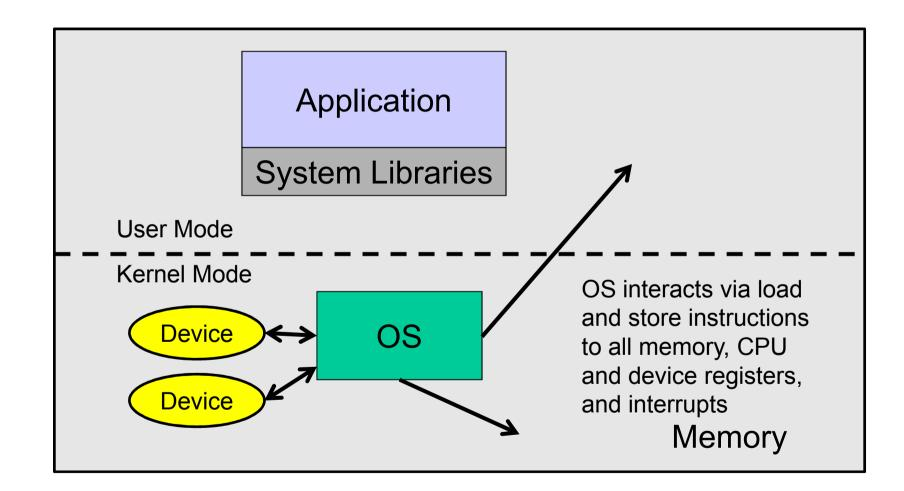
### The Operating System is Privileged

- Applications should not be able to interfere or bypass the operating system
  - OS can enforce the "extended machine"
  - OS can enforce its resource allocation policies
  - Prevent applications from interfering with each other
- Note: Some Embedded OSs have no privileged component, e.g. PalmOS, Mac OS 9
  - Can implement OS functionality, but cannot enforce it.
- Note: Some operating systems implement significant OS functionality in user-mode, e.g. User-mode Linux

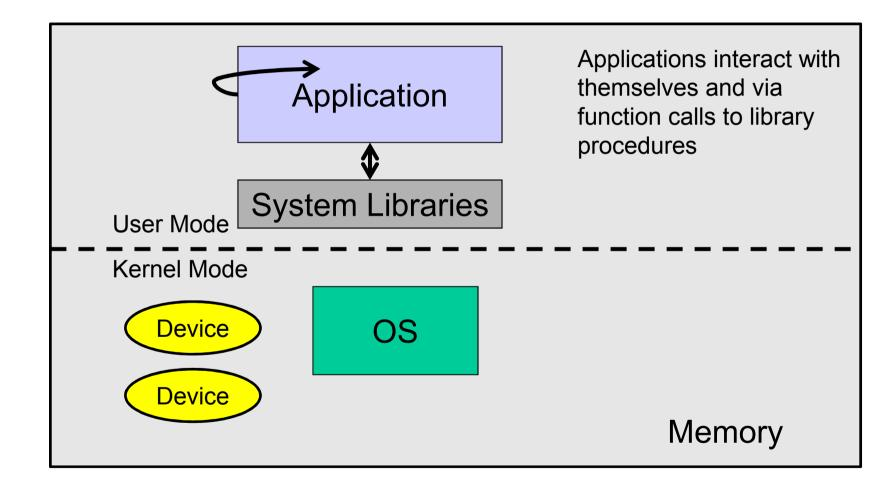




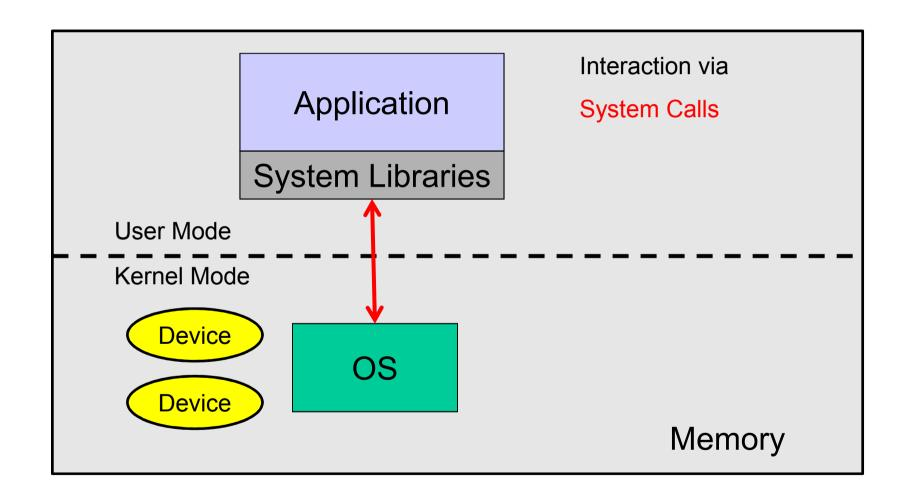














### A note on System Libraries

System libraries are just that, libraries of support functions (procedures, subroutines)

- Only a subset of library functions are actually systems calls
  - strcmp(), memcpy(), are pure library functions
    - manipulate memory within the application, or perform computation
  - open(), close(), read(), write() are system calls
    - they cross the user-kernel boundary, e.g. to read from disk device
- System call functions are in the library for convenience
  - try man syscalls on Linux



### **Operating System Objectives**

Convenience

- Make the computer more convenient to use
- Abstraction
  - Hardware-independent programming model
- Efficiency
  - Allows the computer system to be used in an efficient manner
- Ability to evolve
  - Permit effective development, testing, and introduction of new system functions without interfering with existing services
- Protection
  - allow only authorised access to data, computation, services, etc.



# Services Provided by the Operating System

- Program execution
  - Load a program and its data
- Access to I/O devices
  - Display, disk, network, printer, keyboard, camera, etc.
- Controlled access to files
  - Access protection
- System access
  - User authentication



# Services Provided by the Operating System

- Error detection and response
  - internal and external hardware errors
    - memory error
    - device failure
  - software errors
    - arithmetic overflow
    - access forbidden memory locations
  - operating system cannot grant request of application



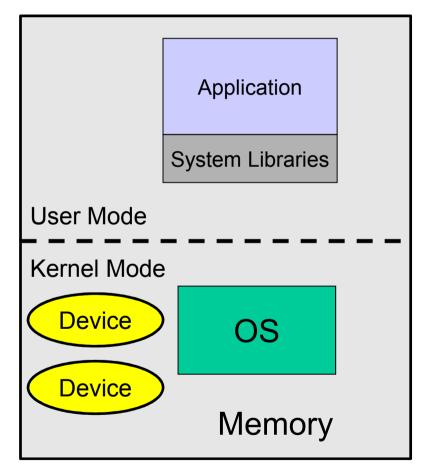
# Services Provided by the Operating System

- Accounting
  - collect statistics
  - monitor performance
    - diagnose lack of it
  - used to anticipate future enhancements
  - used for billing users



### **Operating System Software**

- Fundamentally, OS functions the same way as ordinary computer software
  - It is a program that is executed (just like apps)
  - It has more privileges
- Operating system relinquishes control of the processor to execute other programs
  - Reestablishes control after
    - System calls
    - Interrupts (especially timer interrupts)





# Major OS Concepts (Overview)

- Processes
- Concurrency and deadlocks
- Memory management
- Files

- Scheduling and resource management
- Information Security and Protection



### **Processes**

- A program in execution
- An instance of a program running on a computer
- The entity that can be assigned to and executed on a processor
- A unit of resource ownership



#### Consist of three segments

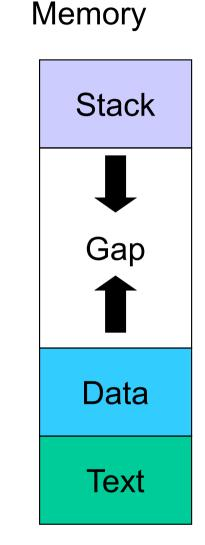
- Text
  - contains the code (instructions)

**Process** 

- Data
  - Global variables
- Stack
  - Activation records of procedure
  - Local variables
- Note:

THE UNIVERSITY OF NEW SOUTH WALES

- data can dynamically grow up
- The stack can dynamically grow down

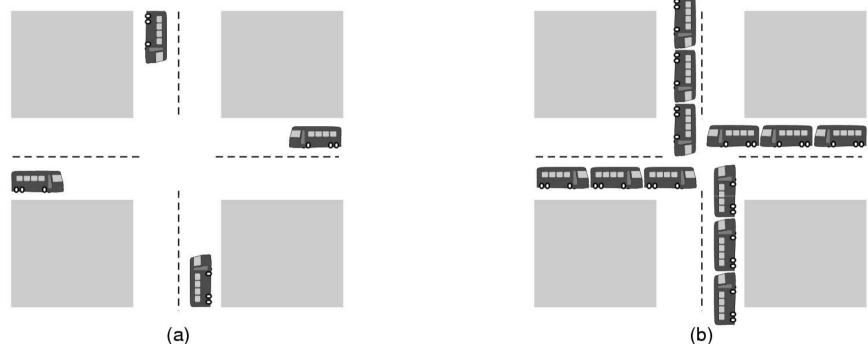


### Process

- Consists of three components
  - An executable program
    - text
  - Associated data needed by the program
    - Data and stack
  - Execution context of the program
    - All information the operating system needs to manage the process
      - Registers, program counter, stack pointer, etc...







#### (a) A potential deadlock. (b) an actual deadlock.



# **Memory Management**

- The view from thirty thousand feet
  - Process isolation
    - Prevent processes from accessing each others data
  - Automatic allocation and management
    - Don't want users to deal with physical memory directly
  - Protection and access control
    - Still want controlled sharing
  - Long-term storage
  - OS services
    - Virtual memory
    - File system



### **Virtual Memory**

- Allows programmers to address memory from a logical point of view
  - Gives apps the illusion of having RAM to themselves
  - Logical addresses are independent of other processes
  - Provides isolation of processes from each other
- Can overlap execution of one process while swapping in/out others.



### **Virtual Memory Addressing**

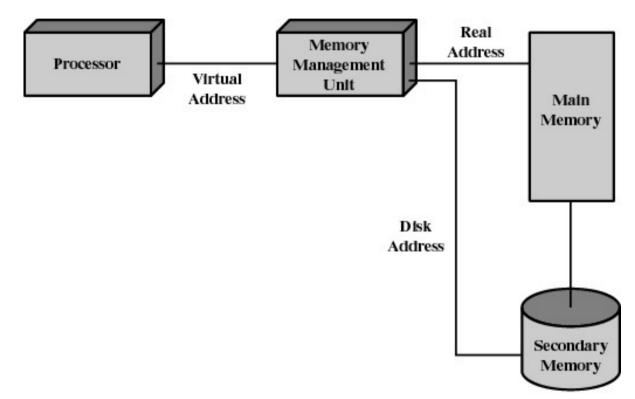


Figure 2.10 Virtual Memory Addressing

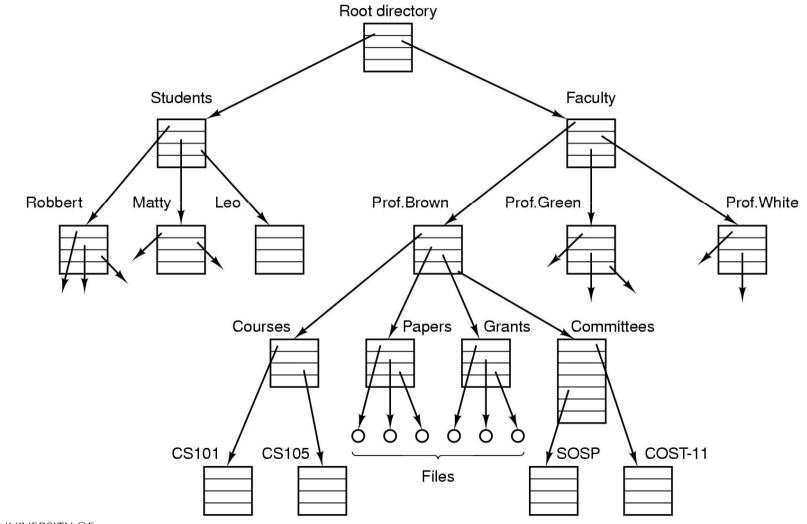


### **File System**

- Implements long-term store
- Information stored in named objects called files



### **Example File System**





cse

30

# Information Protection and Security

- Access control
  - regulate user access to the system
  - Involves authentication
- Information flow control
  - regulate flow of data within the system and its delivery to users



# Scheduling and Resource Management

Fairness

- give equal and fair access to all processes
- Differential responsiveness
  - discriminate between different classes of jobs
- Efficiency
  - maximize throughput, minimize response time, and accommodate as many uses as possible

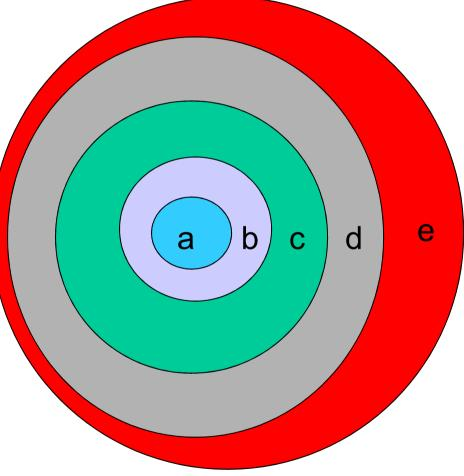


### Operating System Structure?



### **Operating System Structure**

- The layered approach
  - a) Processor allocation and multiprogramming
  - b) Memory Management
  - c) Devices
  - d) File system
  - e) Users
- Each layer depends on the inner layers





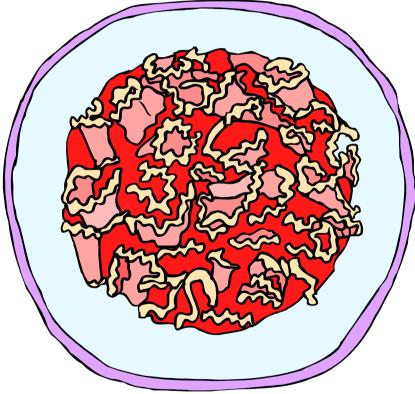
### Operating System Structure

- In practice, layering is only a guide
  - Operating Systems have many interdependencies
    - Scheduling on virtual memory
    - Virtual memory on I/O to disk
    - VM on files (page to file)
    - Files on VM (memory mapped files)
    - And many more...



### The Monolithic Operating System Structure

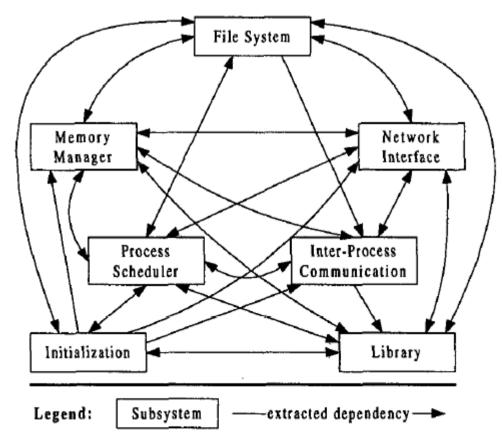
- Also called the "spaghetti nest" approach
  - Everything is tangled up with everything else.
- Linux, Windows,





### The Monolithic Operating System Structure

 However, some reasonable structure usually prevails



Bowman, I. T., Holt, R. C., and Brewster, N. V. 1999. Linux as a case study: its extracted software architecture. In *Proceedings of the 21st international Conference on Software Engineering* (Los Angeles, California, United States, May 16 - 22, 1999). ICSE '99. ACM, New York, NY, 555-563. DOI= http://doi.acm.org/10.1145/302405.302691



# Computer Hardware Review

Chapter 1.4



# **Learning Outcomes**

- Understand the basic components of computer hardware
  - CPU, buses, memory, devices controllers, DMA, Interrupts, hard disks
- Understand the concepts of memory hierarchy and caching, and how they affect performance.

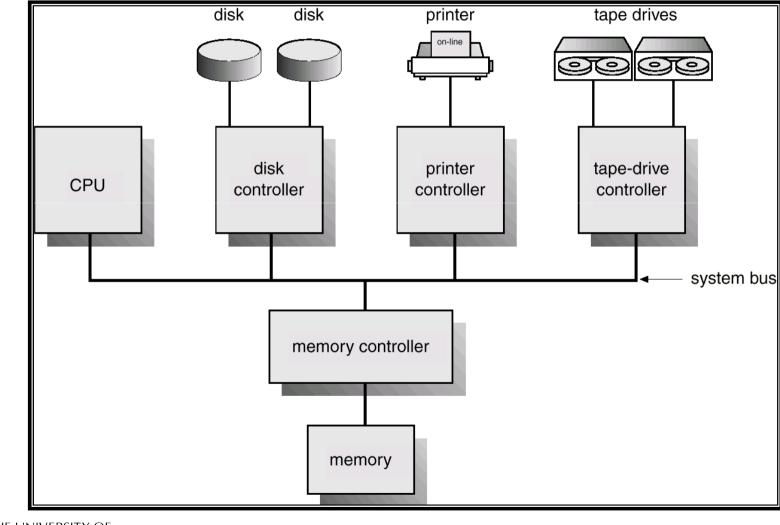


# **Operating Systems**

- Exploit the hardware available
- Provide a set of high-level services that represent or are implemented by the hardware.
- Manages the hardware reliably and efficiently
- Understanding operating systems requires a basic understanding of the underlying hardware



#### **Basic Computer Elements**





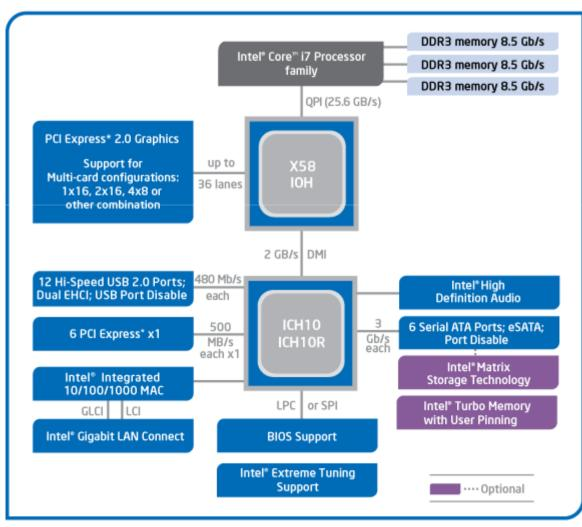
# **Basic Computer Elements**

CPU

- Performs computations
- Load data to/from memory via system bus
- Device controllers
  - Control operation of their particular device
  - Operate in parallel with CPU
  - Can also load/store to memory (Direct Memory Access, DMA)
  - Control register appear as memory locations to CPU
    - Or I/O ports
  - Signal the CPU with "interrupts"
- Memory Controller
  - Responsible for refreshing dynamic RAM
  - Arbitrating access between different devices and CPU



#### The real world is logically similar, but more complex





cse

43

# A Simple Model of CPU Computation

• The fetch-execute cycle

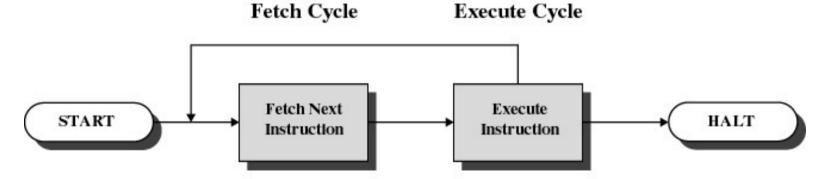


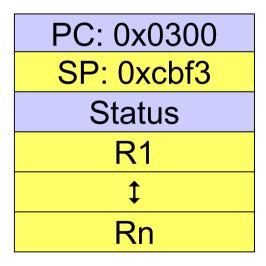
Figure 1.2 Basic Instruction Cycle



# A Simple Model of CPU Computation

- The fetch-execute cycle
  - Load memory contents from address in program counter (PC)
    - The instruction
  - Execute the instruction
  - Increment PC
  - Repeat

**CPU** Registers

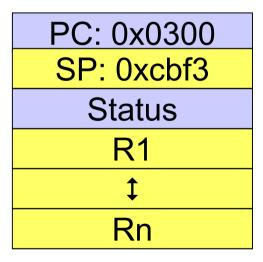




# A Simple Model of CPU Computation

- Stack Pointer
- Status Register
  - Condition codes
    - Positive result
    - Zero result
    - Negative result
- General Purpose Registers
  - Holds operands of most instructions
  - Enables programmers (compiler) to minimise memory references.

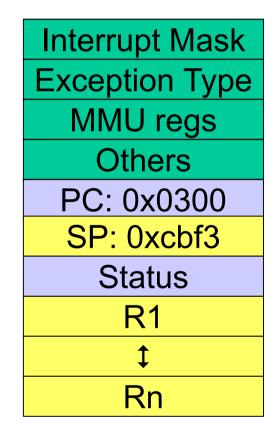
**CPU** Registers





#### Privileged-mode Operation CPU Registers

- To protect operating system execution, two or more CPU modes of operation exist
  - Privileged mode (system-, kernel-mode)
    - All instructions and registers are available
  - User-mode
    - Uses 'safe' subset of the instruction set
      - E.g. no disable interrupts instruction
    - Only 'safe' registers are





cse

THE UNIVERSITY OF ACCESSIBLE

47

# **'Safe' registers and instructions**

- Registers and instructions are safe if
  - Only affect the state of the application itself
  - They cannot be used to uncontrollably interfere with
    - The operating system
    - Other applications
  - They cannot be used to violate a correctly implemented operating system.



#### **Privileged-mode Operation**

Memory Address Space

<ul> <li>The accessibility of <sup>0xFFFFFFFFFFFFFFFFFFFFFFFFFFFFFFFFFFFF</sup></li></ul>	Accessible only to Kernel-mode
0x0000000	



#### **I/O and Interrupts**

- I/O events (keyboard, mouse, incoming network packets) happen at unpredictable times
- How does the CPU know when to service an I/O event?



### Interrupts

- An interruption of the normal sequence of execution
- A suspension of processing caused by an event external to that processing, and performed in such a way that the processing can be resumed.
- Improves processing efficiency
  - Allows the processor to execute other instructions while an I/O operation is in progress
  - Avoids unnecessary completion checking (polling)



### Interrupt Cycle

- Processor checks for interrupts
- If no interrupts, fetch the next instruction
- If an interrupt is pending, divert to the interrupt handler

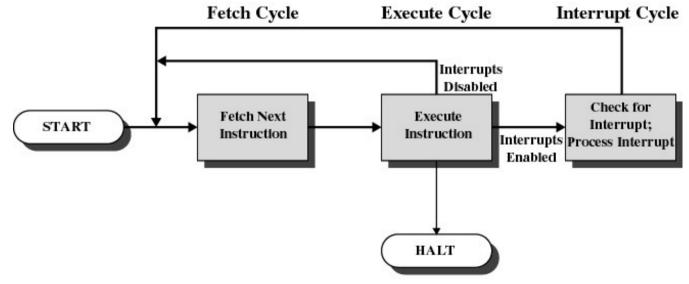




Figure 1.7 Instruction Cycle with Interrupts

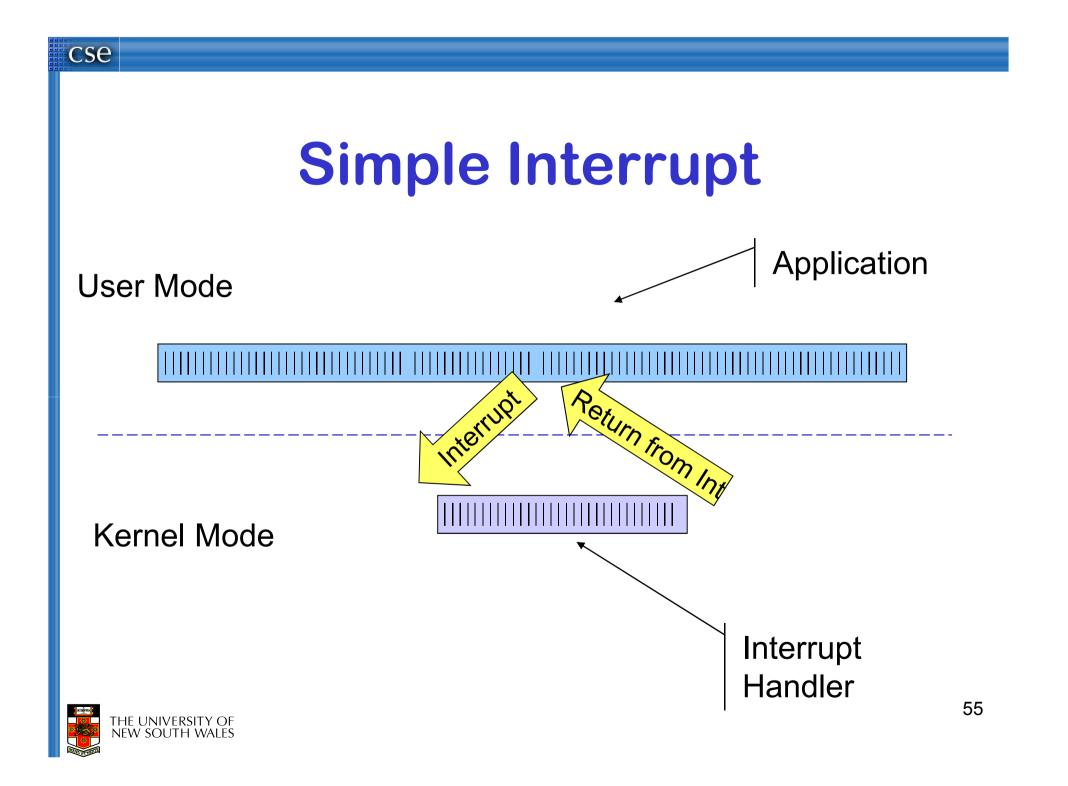
### **Classes of Interrupts**

- Program exceptions
  - (also called synchronous interrupts)
  - Arithmetic overflow
  - Division by zero
  - Executing an illegal/privileged instruction
  - Reference outside user's memory space.
- Asynchronous (external) events
  - Timer
  - I/O

#### **Interrupt Handler**

- A software routine that determines the nature of the interrupt and performs whatever actions are needed.
- Control is transferred to the handler by *hardware*.
- The handler is generally part of the operating system.





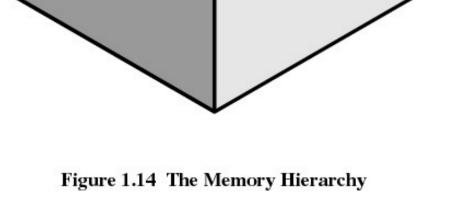
### **Memory Hierarchy**

Going down the hierarchy

cse

- Decreasing cost per bit
- Increasing capacity
- Increasing access time
- Decreasing frequency of access to the memory by the processor
  - Hopefully
  - Principle of locality!!!!!





Inboard

Memory

Outboard

Storage

Off-line

Registers

Cache in Memory

Magnetic Disk

CD-ROM

CD.RW DVD+RW

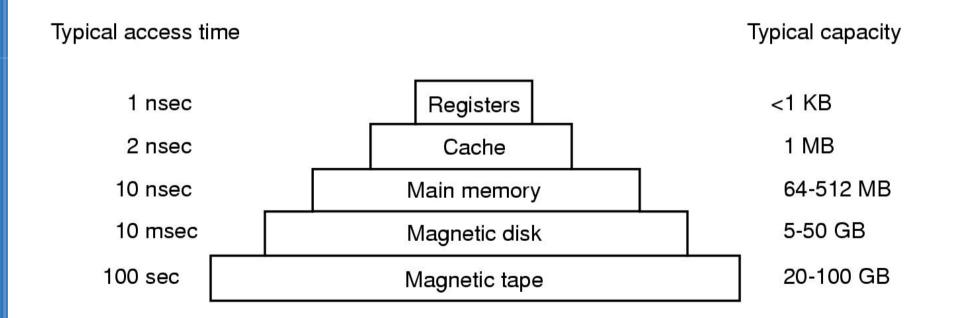
DVD-RAM

Lagnetic Tape

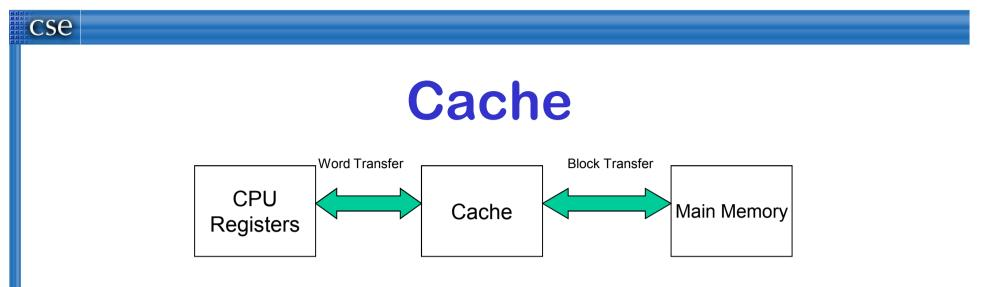
MO WORM

#### **Memory Hierarchy**

 Rough (somewhat dated) approximation of memory hierarchy



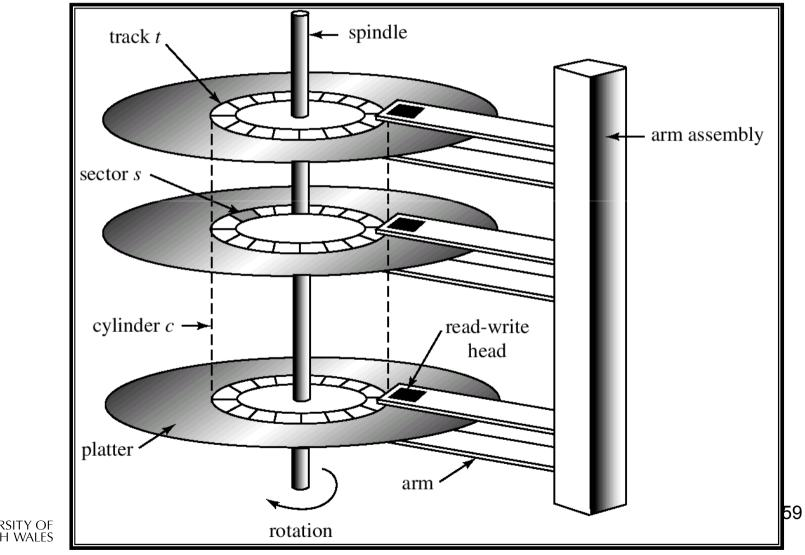




- Cache is fast memory placed between the CPU and main memory
  - 1 to a few cycles access time compared to RAM access time of tens hundreds of cycles
- Holds recently used data or instructions to save memory accesses.
- Matches slow RAM access time to CPU speed if high hit rate
- Is hardware maintained and (mostly) transparent to software
- Sizes range from few kB to several MB.
- Usually a hierarchy of caches (2–5 levels), on- and off-chip.
- Block transfers can achieve higher transfer bandwidth than single words.
  - Also assumes probability of using newly fetch data is higher than the probability of reuse ejected data.



#### **Moving-Head Disk Mechanism**





### **Example Disk Access Times**

- Disk can read/write data relatively fast
  - 15,000 rpm drive 80 MB/sec
  - 1 KB block is read in 12 microseconds
- Access time dominated by time to locate the head over data
  - Rotational latency
    - Half one rotation is 2 milliseconds
  - Seek time
    - Full inside to outside is 8 milliseconds
    - Track to track .5 milliseconds
- 2 milliseconds is 164KB in "lost bandwidth"



#### A Strategy: Avoid Waiting for Disk Access

- Keep a subset of the disk's data in memory
- ⇒ Main memory acts as a *cache* of disk contents



#### Two-level Memories and Hit Rates

- Given a two-level memory,
  - cache memory and main memory (RAM)
  - main memory and disk
- what is the effective access time?
- Answer: It depends on the hit rate in the first level.



#### **Effective Access Time**

- $T_{eff} = H \times T_1 + (1 H) \times T_2$
- $T_1 =$ access time of memory 1
- $T_2 =$ access time of memory 2
- H = hit rate in memory 1
- $T_{eff} = \text{effective access time of system}$



#### Example

- Cache memory access time 1ns
- Main memory access time 10ns
- Hit rate of 95%

$$T_{eff} = 0.95 \times 10^{-9} + (1 - 0.95) \times (10^{-9} + 10 \times 10^{-9})$$
$$= 1.5 \times 10^{-9}$$

