# Scheduling



### Learning Outcomes

- Understand the role of the scheduler, and how its behaviour influences the performance of the system.
- Know the difference between I/O-bound and CPU-bound tasks, and how they relate to scheduling.
- Understand typical interactive and real time scheduling approaches.



#### What is Scheduling?

- On a multi-programmed system
  - We may have more than one Ready process
- On a batch system
  - We may have many jobs waiting to be run
- On a multi-user system
  - We may have many users concurrently using the system
- The scheduler decides who to run next.
  - The process of choosing is called scheduling.



## Is scheduling important?

- It is not in certain scenarios
  - If you have no choice
    - Early systems
      - Usually batching
      - Scheduling algorithm simple
        - » Run next on tape or next on punch tape
  - Only one thing to run
    - Simple PCs
      - Only ran a word processor, etc....
    - Simple Embedded Systems
      - TV remote control, washing machine, etc....

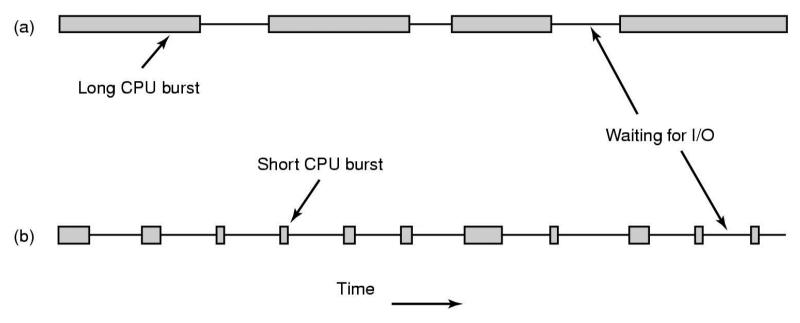


# Is scheduling important?

- It is in most realistic scenarios
  - Multitasking/Multi-user System
    - Example
      - Email daemon takes 2 seconds to process an email
      - User clicks button on application.
    - Scenario 1
      - Run daemon, then application
        - » System appears really sluggish to the user
    - Scenario 2
      - Run application, then daemon
        - » Application appears really responsive, small email delay is unnoticed
- Scheduling decisions can have a dramatic effect on the perceived performance of the system
  - Can also affect correctness of a system with deadlines



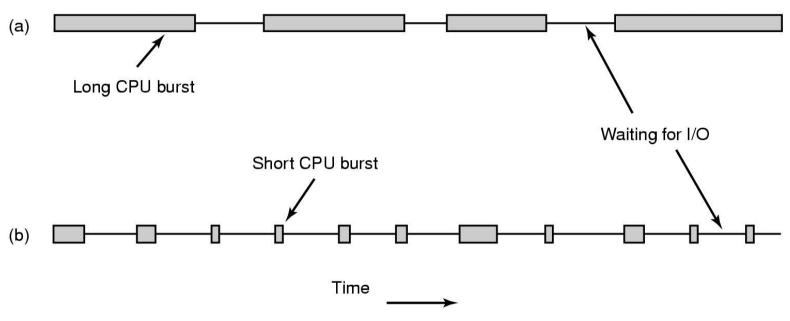
### **Application Behaviour**



Bursts of CPU usage alternate with periods of I/O wait



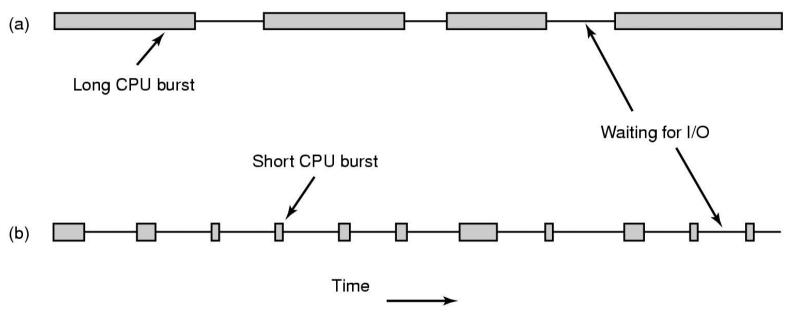
### **Application Behaviour**



- a) CPU-Bound process
  - Spends most of its computing
  - Time to completion largely determined by received CPU time



### **Application Behaviour**

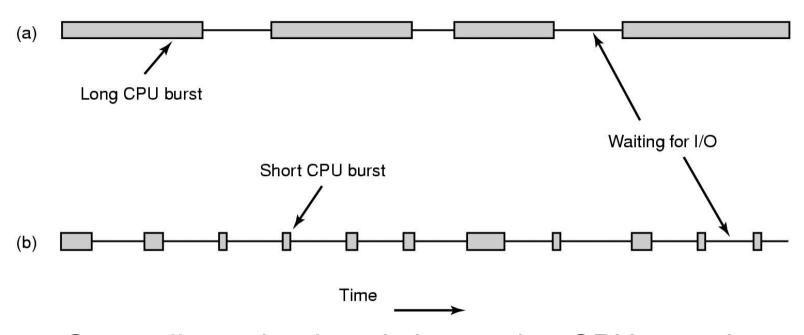


#### b) I/O-Bound process

- Spend most of its time waiting for I/O to complete
  - Small bursts of CPU to process I/O and request next I/O
- Time to completion largely determined by I/O request time



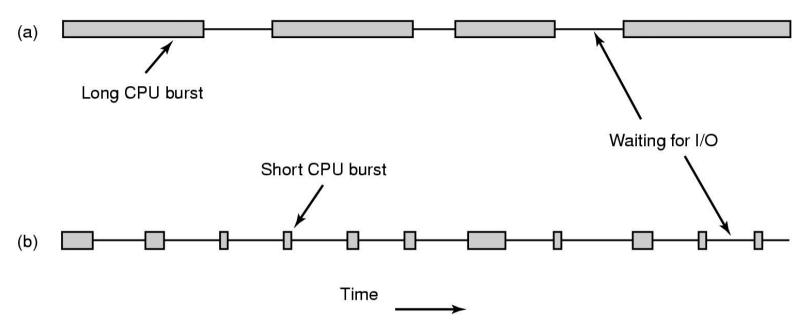
#### Observations



- Generally, technology is increasing CPU speed much faster than I/O speed
  - ⇒ CPU bursts becoming shorter, I/O waiting is relatively constant
  - ⇒ Processes are becoming more I/O bound



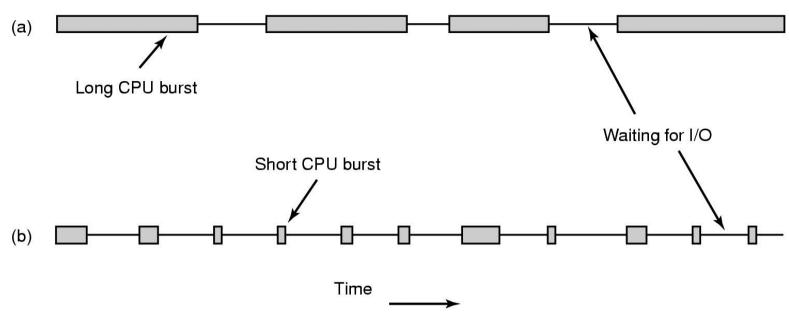
#### Observations



- We need a mix of CPU-bound and I/O-bound processes to keep both CPU and I/O systems busy
- Process can go from CPU- to I/O-bound (or vice versa) in different phases of execution



#### Observations



- Choosing to run an I/O-bound process delays a CPU-bound process by very little
- Choosing to run a CPU-bound process prior to an I/O-bound process delays the next I/O request significantly
  - No overlap of I/O waiting with computation
  - Results in device (disk) not as busy as possible





# When is scheduling performed?

- A new process
  - Run the parent or the child?
- A process exits
  - Who runs next?
- A process waits for I/O
  - Who runs next?
- A process blocks on a lock
  - Who runs next? The lock holder?
- An I/O interrupt occurs
  - Who do we resume, the interrupted process or the process that was waiting?
- On a timer interrupt? (See next slide)
- Generally, a scheduling decision is required when a process (or thread) can no longer continue, or when an activity results in more than one ready process.



# Preemptive versus Non-preemptive Scheduling

#### Non-preemptive

- Once a thread is in the *running* state, it continues until it completes, blocks on I/O, or voluntarily yields the CPU
- A single process can monopolised the entire system

#### Preemptive Scheduling

- Current thread can be interrupted by OS and moved to ready state.
- Usually after a timer interrupt and process has exceeded its maximum run time
  - Can also be as a result of higher priority process that has become ready (after I/O interrupt).
- Ensures fairer service as single thread can't monopolise the system
  - Requires a timer interrupt



#### Categories of Scheduling Algorithms

- The choice of scheduling algorithm depends on the goals of the application (or the operating system)
  - No one algorithm suits all environments
- We can roughly categorise scheduling algorithms as follows
  - Batch Systems
    - No users directly waiting, can optimise for overall machine performance
  - Interactive Systems
    - Users directly waiting for their results, can optimise for users perceived performance
  - Realtime Systems
    - Jobs have deadlines, must schedule such that all jobs (mostly) meet their deadlines.



### Goals of Scheduling Algorithms

- All Algorithms
  - Fairness
    - Give each process a fair share of the CPU
  - Policy Enforcement
    - What ever policy chosen, the scheduler should ensure it is carried out
  - Balance/Efficiency
    - Try to keep all parts of the system busy



### Goals of Scheduling Algorithms

- Interactive Algorithms
  - Minimise response time
    - Response time is the time difference between issuing a command and getting the result
      - E.g selecting a menu, and getting the result of that selection
    - Response time is important to the user's perception of the performance of the system.
  - Provide Proportionality
    - Proportionality is the user expectation that short jobs will have a short response time, and long jobs can have a long response time.
    - Generally, favour short jobs



### Goals of Scheduling Algorithms

- Real-time Algorithms
  - Must meet deadlines
    - Each job/task has a deadline.
    - A missed deadline can result in data loss or catastrophic failure
      - Aircraft control system missed deadline to apply brakes
  - Provide Predictability
    - For some apps, an occasional missed deadline is okay
      - E.g. DVD decoder
    - Predictable behaviour allows smooth DVD decoding with only rare skips



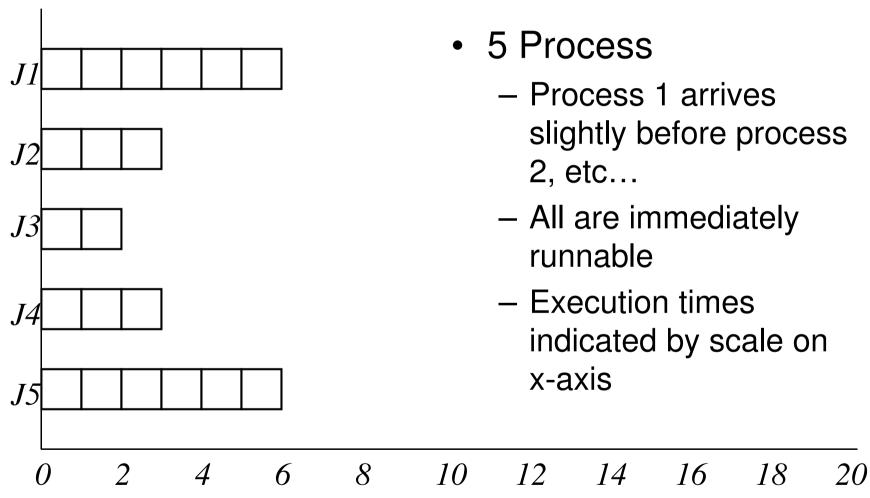
# Interactive Scheduling



#### Round Robin Scheduling

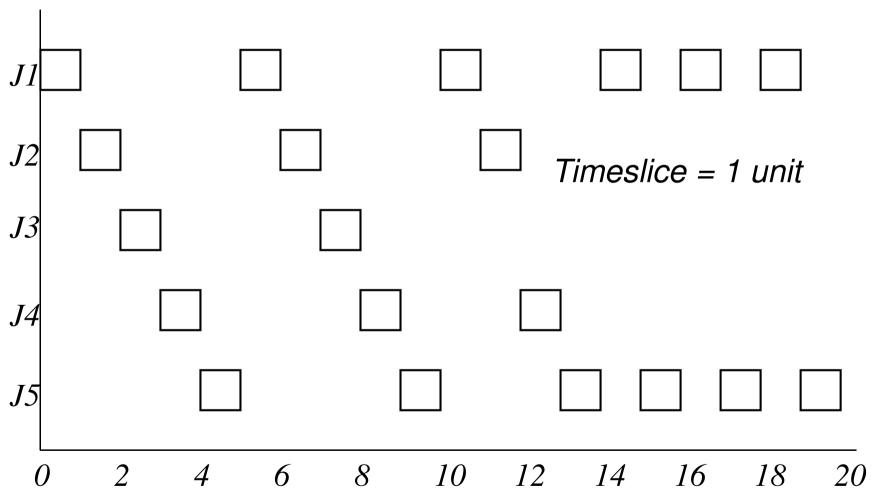
- Each process is given a timeslice to run in
- When the timeslice expires, the next process preempts the current process, and runs for its timeslice, and so on
  - The preempted process is placed at the end of the queue
- Implemented with
  - A ready queue
  - A regular timer interrupt





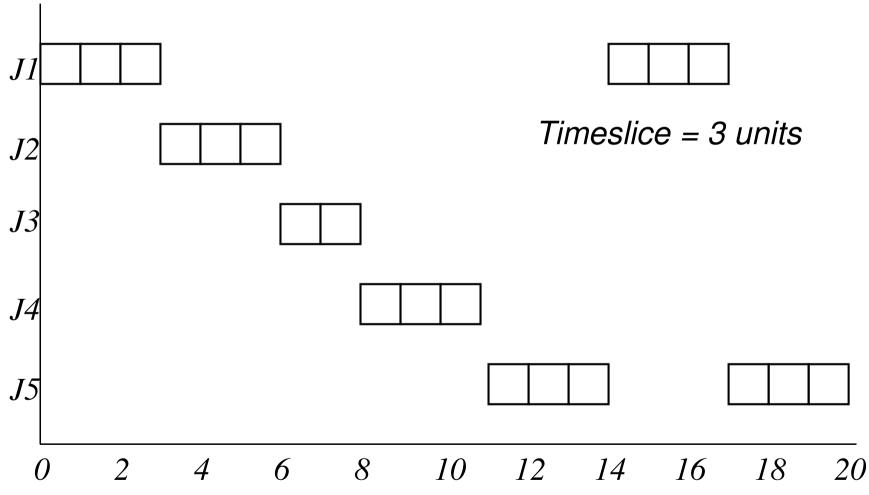


#### Round Robin Schedule





#### Round Robin Schedule





#### Round Robin

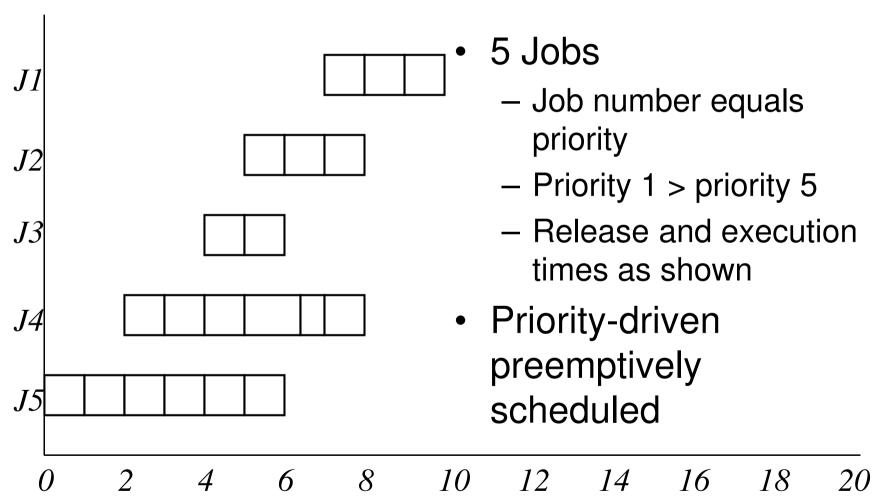
- Pros
  - Fair, easy to implement
- Con
  - Assumes everybody is equal
- Issue: What should the timeslice be?
  - Too short
    - Waste a lot of time switching between processes
    - Example: timeslice of 4ms with 1 ms context switch = 20% round robin overhead
  - Too long
    - System is not responsive
    - Example: timeslice of 100ms
      - If 10 people hit "enter" key simultaneously, the last guy to run will only see progress after 1 second.
    - Degenerates into FCFS if timeslice longer than burst length



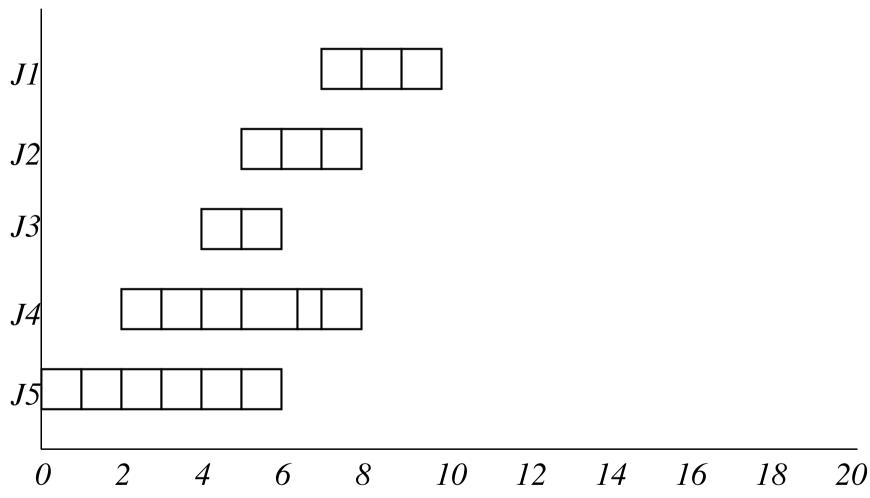
#### **Priorities**

- Each Process (or thread) is associated with a priority
- Provides basic mechanism to influence a scheduler decision:
  - Scheduler will always chooses a thread of higher priority over lower priority
- Priorities can be defined internally or externally
  - Internal: e.g. I/O bound or CPU bound
  - External: e.g. based on importance to the user

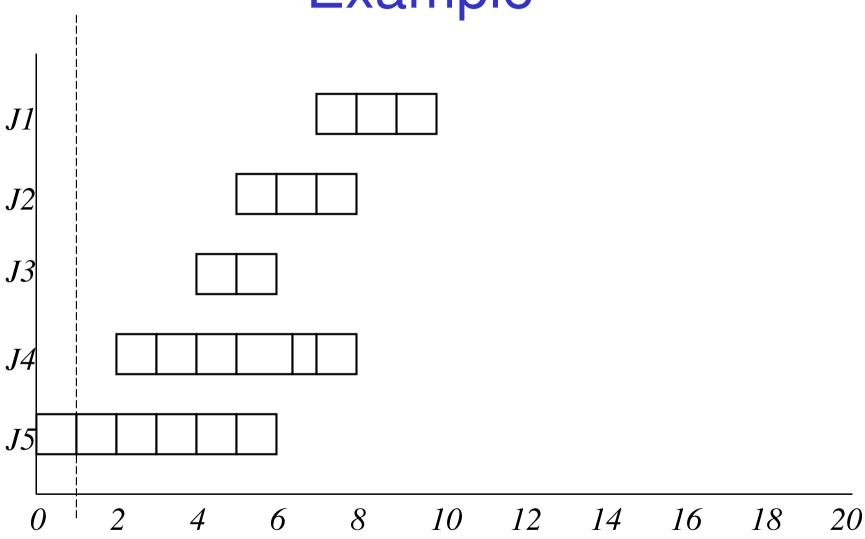




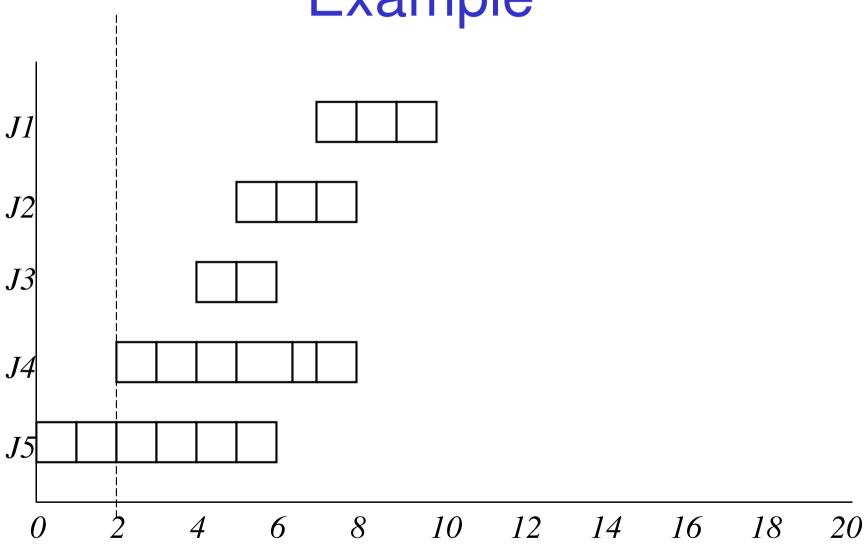




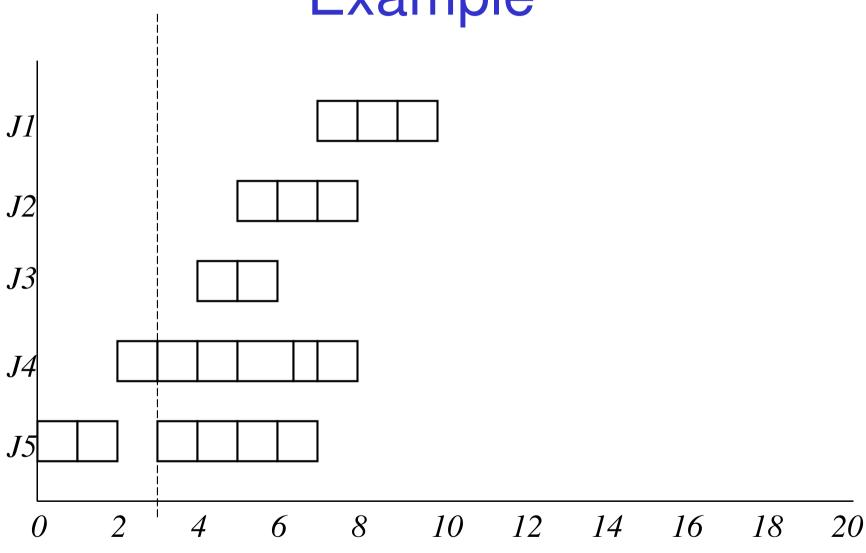




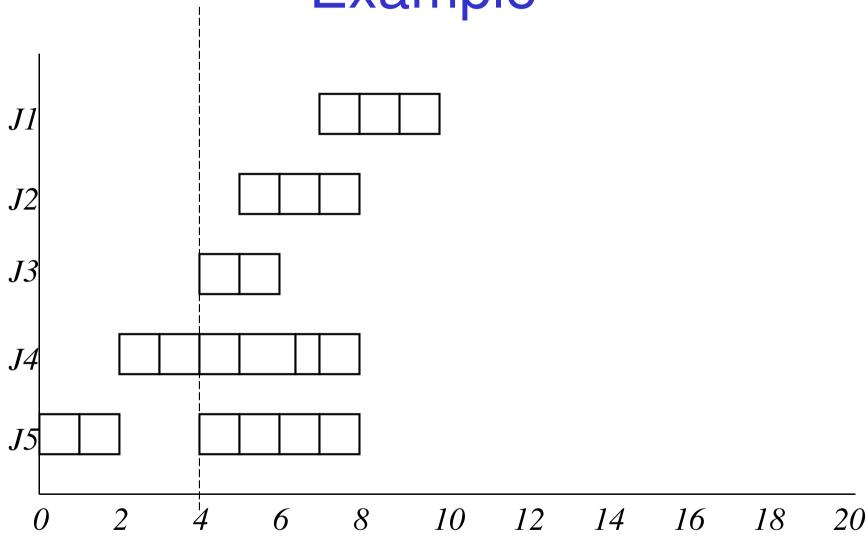








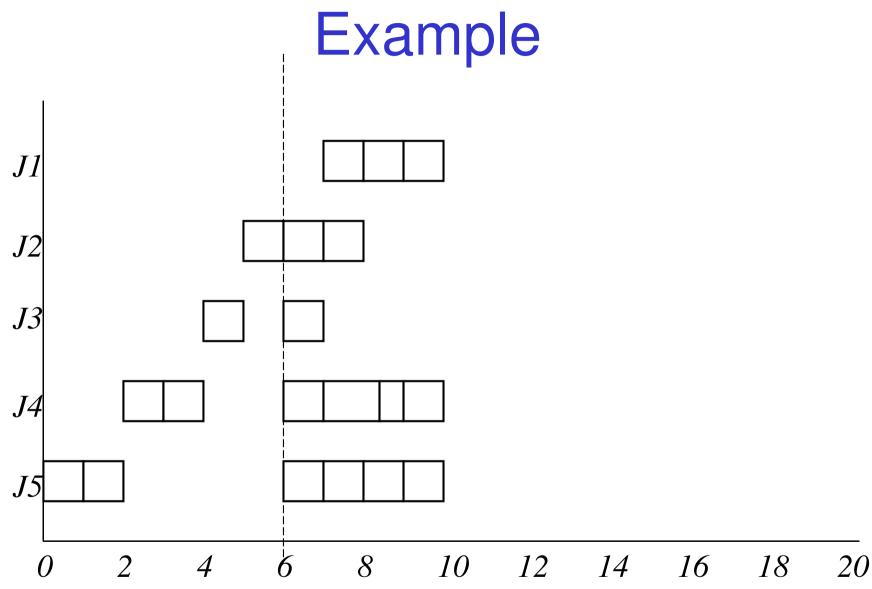






#### Example *J3* J4*J*5

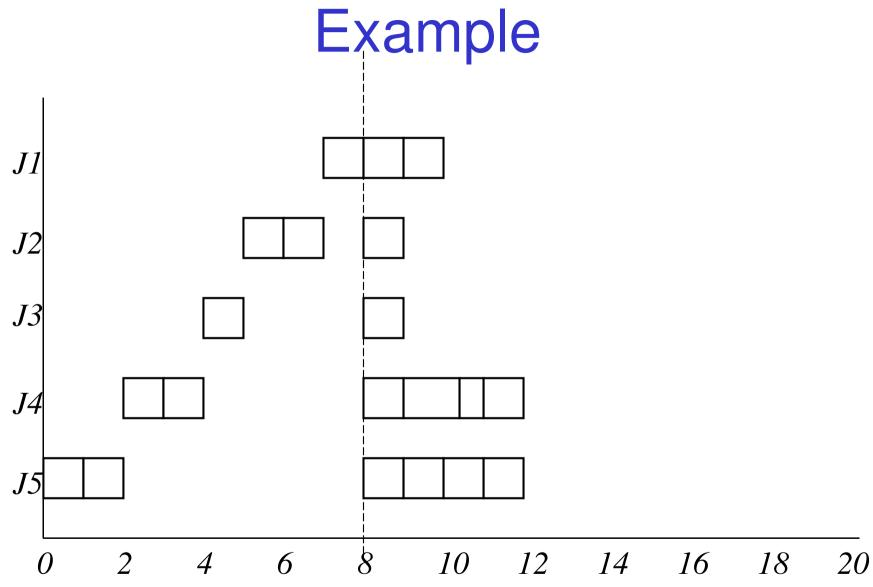




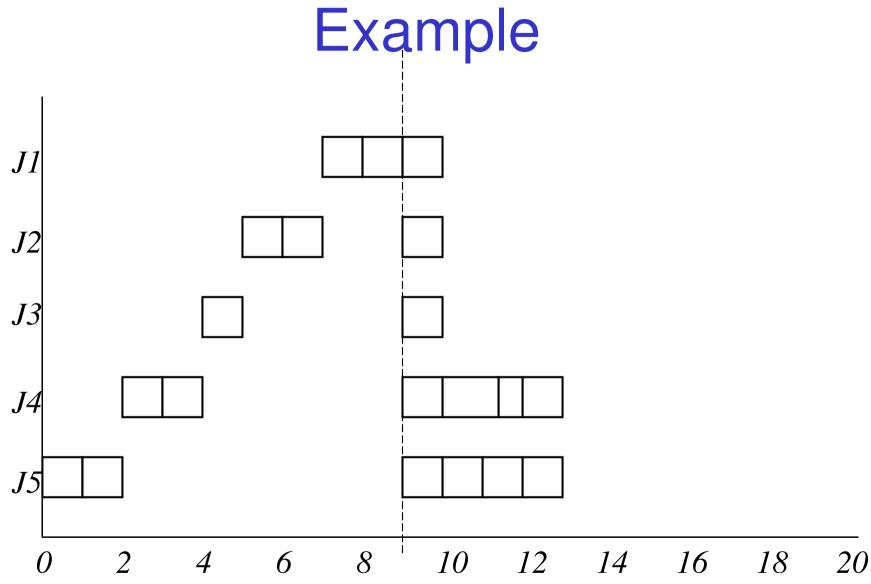


#### Example *J3* J4*J*5

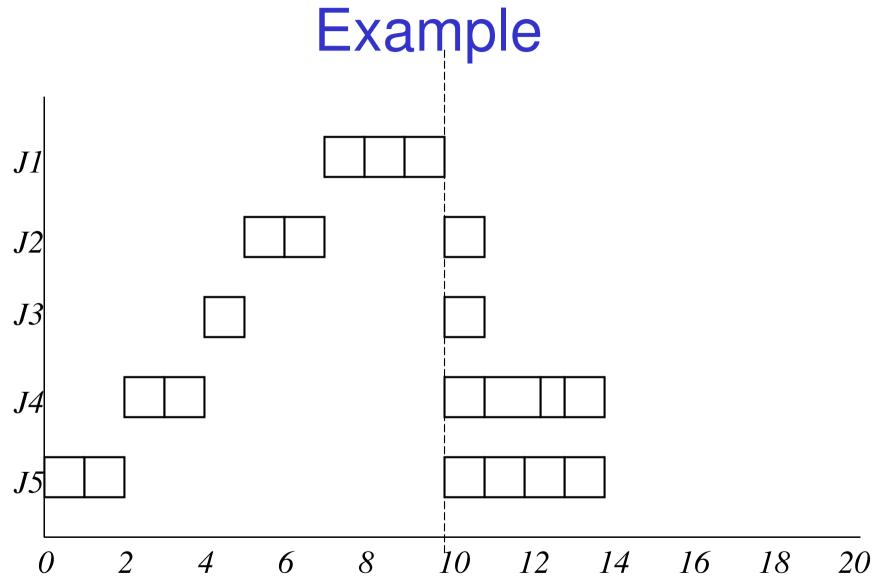








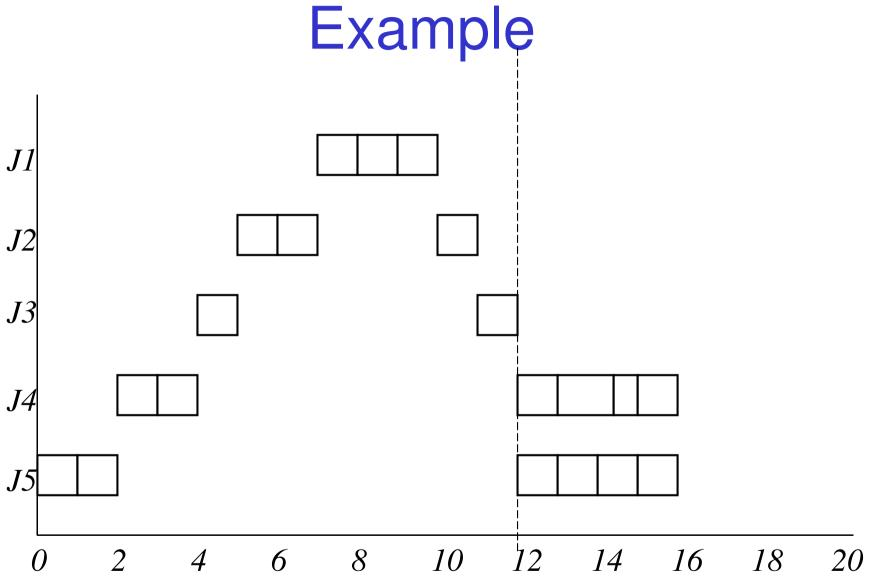




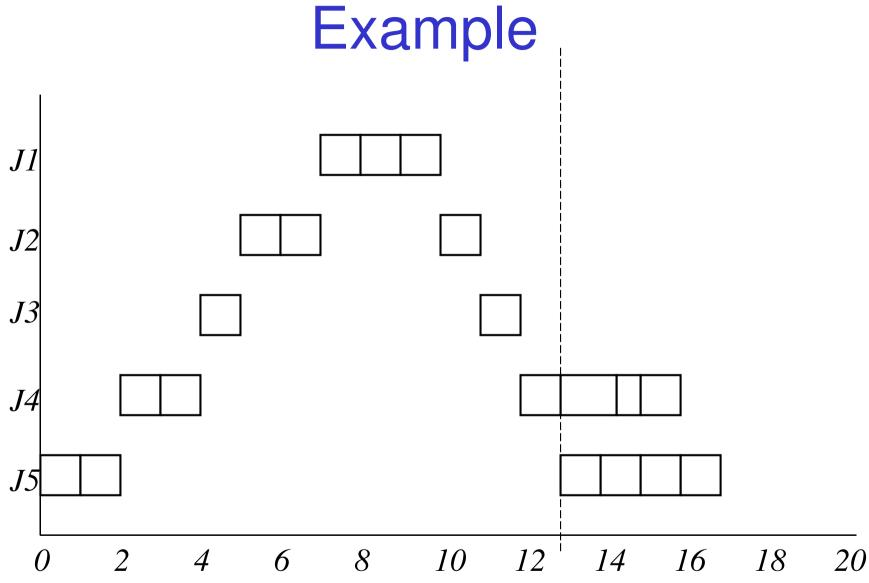


#### Example *J3 J4 J*5

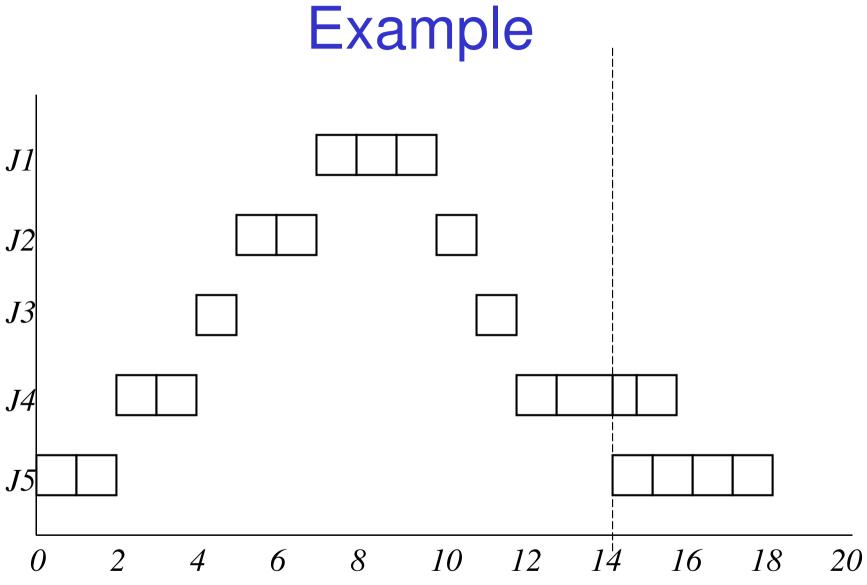








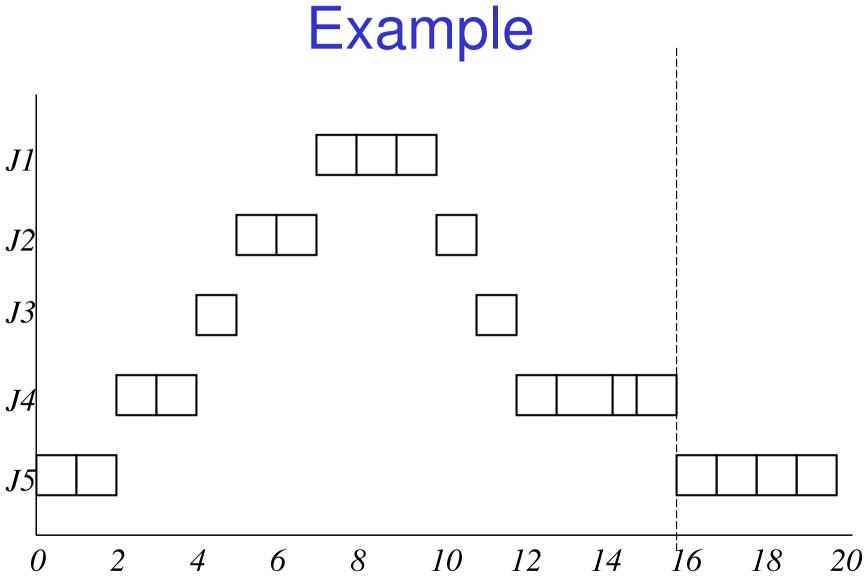




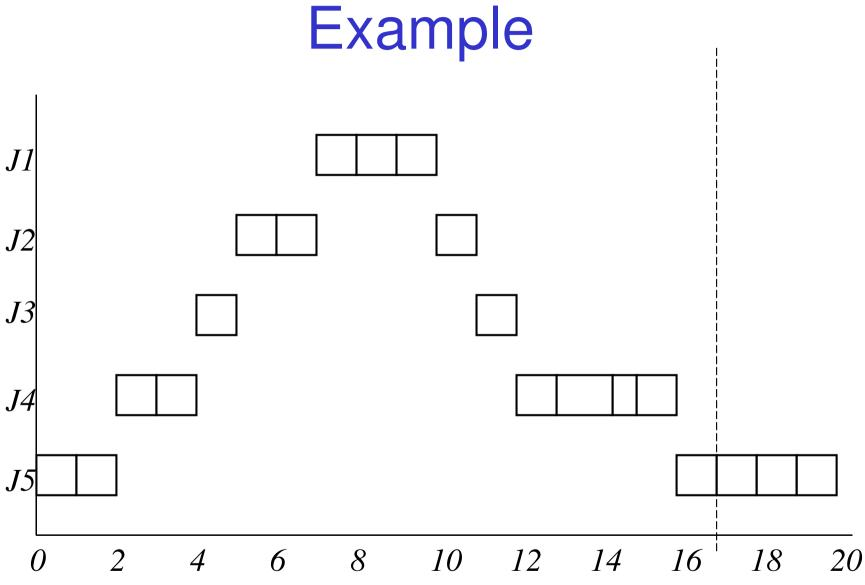


#### Example *J3 J4 J*5

THE UNIVERSITY OF NEW SOUTH WALES





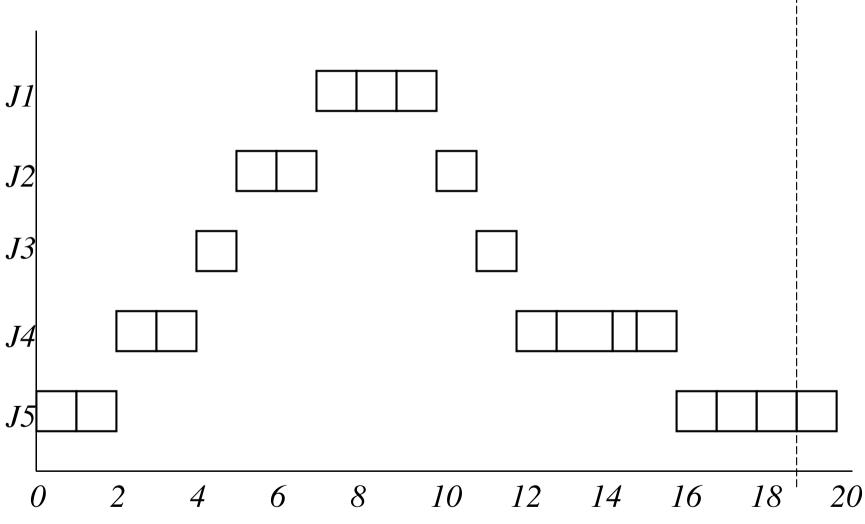




# Example *J3 J4 J*5

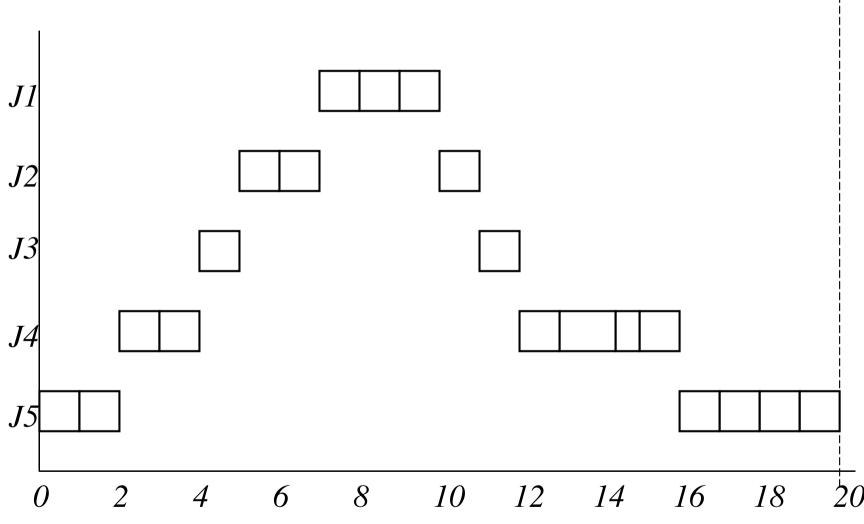


# Example



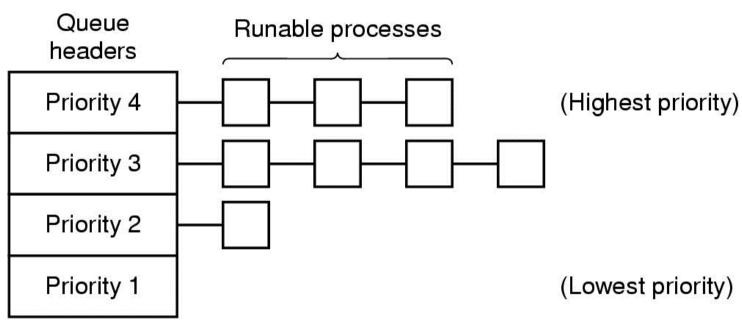


# Example





### **Priorities**

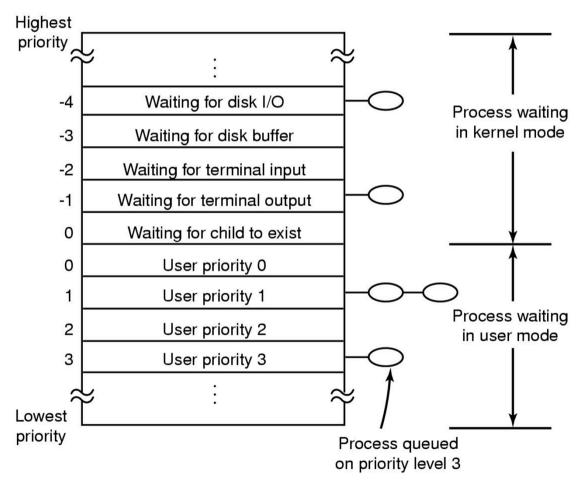


- Usually implemented by multiple priority queues, with round robin on each queue
- Con
  - Low priorities can starve
    - Need to adapt priorities periodically
      - Based on ageing or execution history



## Traditional UNIX Scheduler

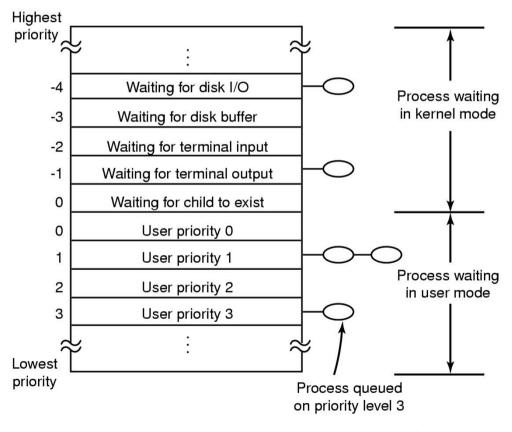
- Two-level scheduler
  - High-level scheduler schedules processes between memory and disk
  - Low-level scheduler is CPU scheduler
    - Based on a multilevel queue structure with round robin at each level





## Traditional UNIX Scheduler

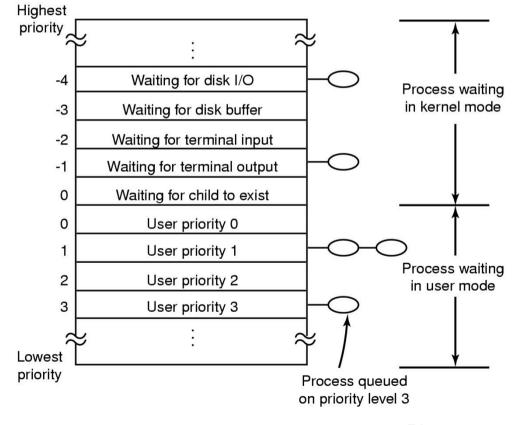
- The highest priority (lower number) is scheduled
- Priorities are re-calculated once per second, and re-inserted in appropriate queue
  - Avoid starvation of low priority threads
  - Penalise CPU-bound threads





### Traditional UNIX Scheduler

- Priority = CPU\_usage +nice +base
  - CPU\_usage = number of clock ticks
    - Decays over time to avoid permanently penalising the process
  - Nice is a value given to the process by a user to permanently boost or reduce its priority
    - Reduce priority of background jobs
  - Base is a set of hardwired, negative values used to boost priority of I/O bound system activities
    - Swapper, disk I/O, Character I/O





# Real-time Scheduling



## Real Time Scheduling

- Correctness of the system may depend not only on the logical result of the computation but also on the time when these results are produced, e.g.
  - Tasks attempt to control events or to react to events that take place in the outside world
  - These external events occur in real time and processing must be able to keep up
  - Processing must happen in a timely fashion,
    - neither too late, nor too early



# Real Time System (RTS)

- RTS accepts an activity A and guarantees its requested (timely) behaviour B if and only if
  - RTS finds a schedule
    - that includes all already accepted activities Ai and the new activity A,
    - that guarantees all requested timely behaviour *Bi* and *B*, and
    - that can be enforced by the RTS.
- Otherwise, RT system rejects the new activity A.



# Typical Real Time Systems

- Control of laboratory experiments
- Robotics
- (Air) Traffic control
- Controlling Cars / Trains/ Planes
- Telecommunications
- Medical support (Remote Surgery, Emergency room)
- Multi-Media
- Remark: Some applications may have only soft-real time requirements, but some have really hard real-time requirements



# Hard-Real Time Systems

- Requirements:
  - Must always meet all deadlines (time guarantees)
  - You have to guarantee that in any situation these applications are done in time, otherwise dangerous things may happen

#### Examples:

- 1. If the landing of a fly-by-wire jet cannot react to sudden side-winds within some milliseconds, an accident might occur.
- An airbag system or the ABS has to react within milliseconds



# Soft-Real Time Systems

#### Requirements:

Must *mostly* meet all deadlines, e.g. 99.9% of cases Examples:

- 1. Multi-media: 100 frames per day might be dropped (late)
- 2. Car navigation: 5 late announcements per week are acceptable
- 3. Washing machine: washing 10 sec over time might occur once in 10 runs, 50 sec once in 100 runs.



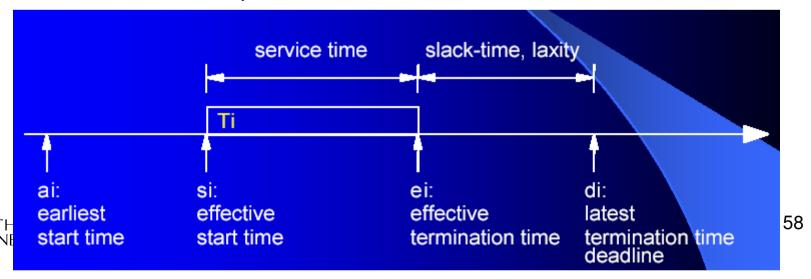
# Predictability, not Speed

- Real time systems are NOT necessarily fast
- Real time systems can be slow, as long as they are predictably so.
  - It does not matter how fast they are, as long as they meet their deadlines.



## Properties of Real-Time Tasks

- To schedule a real time task, its properties must be known a priori
- The most relevant properties are
  - Arrival time (or release time)  $a_i$
  - Maximum execution time (service time)
  - Deadline  $d_i$



## Categories of Real time tasks

#### Periodic

- Each task is repeated at a regular interval
- Max execution time is the same each period
- Arrival time is usually the start of the period
- Deadline is usually the end
- Aperiodic (and sporadic)
  - Each task can arrive at any time



## Real-time scheduling approaches

- Static table-driven scheduling
  - Given a set of tasks and their properties, a schedule (table) is precomputed offline.
    - Used for periodic task set
    - Requires entire schedule to be recomputed if we need to change the task set
- Static priority-driven scheduling
  - Given a set of tasks and their properties, each task is assigned a fixed priority
  - A preemptive priority-driven scheduler used in conjunction with the assigned priorities
    - Used for periodic task sets



## Real-time scheduling approaches

- Dynamic scheduling
  - Task arrives prior to execution
  - The scheduler determines whether the new task can be admitted
    - Can all other admitted tasks and the new task meet their deadlines?
      - If no, reject the new task
  - Can handle both periodic and aperiodic tasks



## Scheduling in Real-Time Systems

We will only consider periodic systems

#### Schedulable real-time system

- Given
  - m periodic events
  - event i occurs within period P<sub>i</sub> and requires C<sub>i</sub> seconds
- Then the load can only be handled if

$$\sum_{i=1}^{m} \frac{C_i}{P_i} \le 1$$



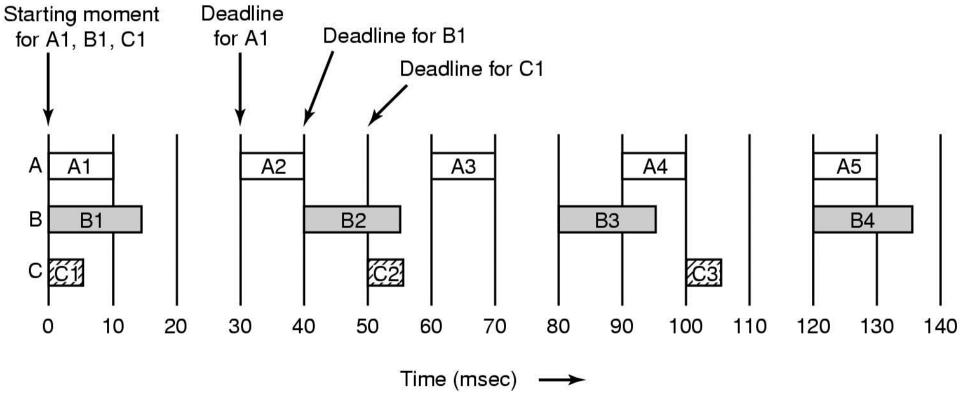
# Two Typical Real-time Scheduling Algorithms

- Rate Monotonic Scheduling
  - Static Priority priority-driven scheduling
  - Priorities are assigned based on the period of each task
    - The shorter the period, the higher the priority
- Earliest Deadline First Scheduling
  - The task with the earliest deadline is chosen next



# A Scheduling Example

#### Three periodic Tasks





## Is the Example Schedulable

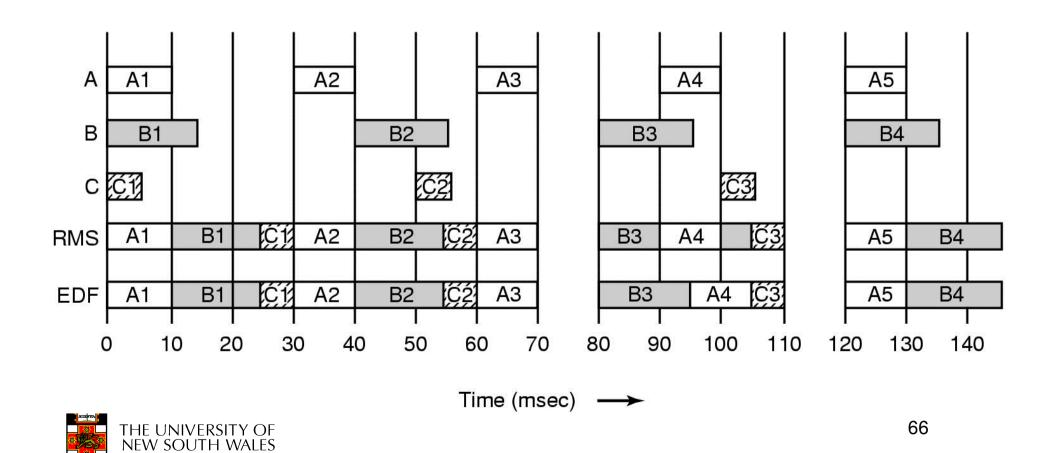
$$\sum_{i=1}^{m} \frac{C_i}{P_i} \le 1$$

$$\frac{10}{30} + \frac{15}{40} + \frac{5}{50} = 0.808$$

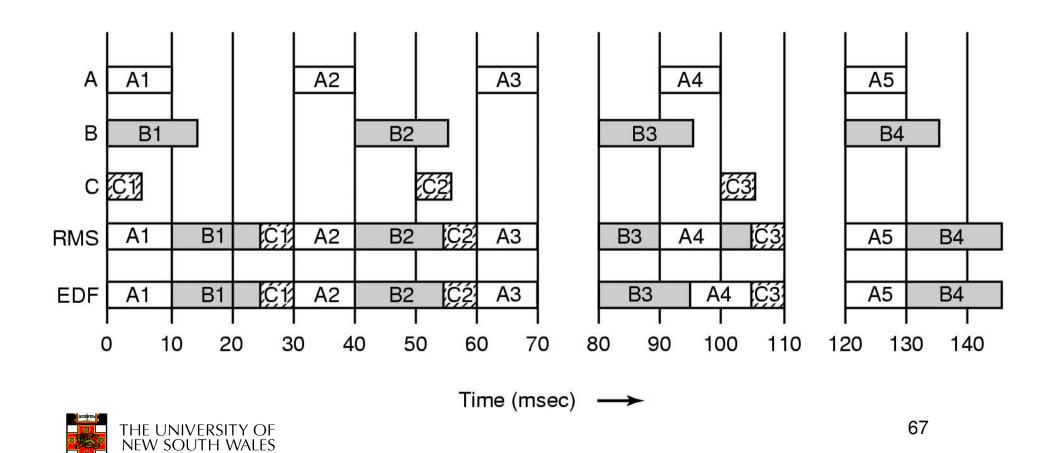
YES



## Two Schedules: RMS and EDF



## Two Schedules: RMS and EDF

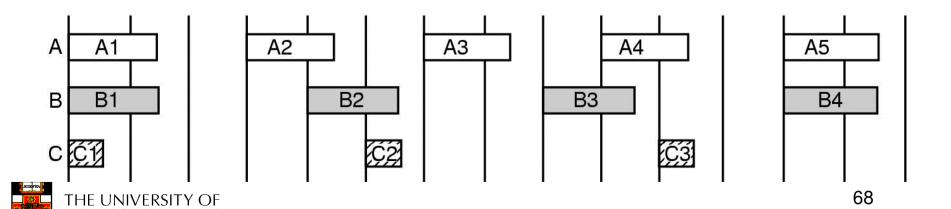


# Let's Modify the Example Slightly

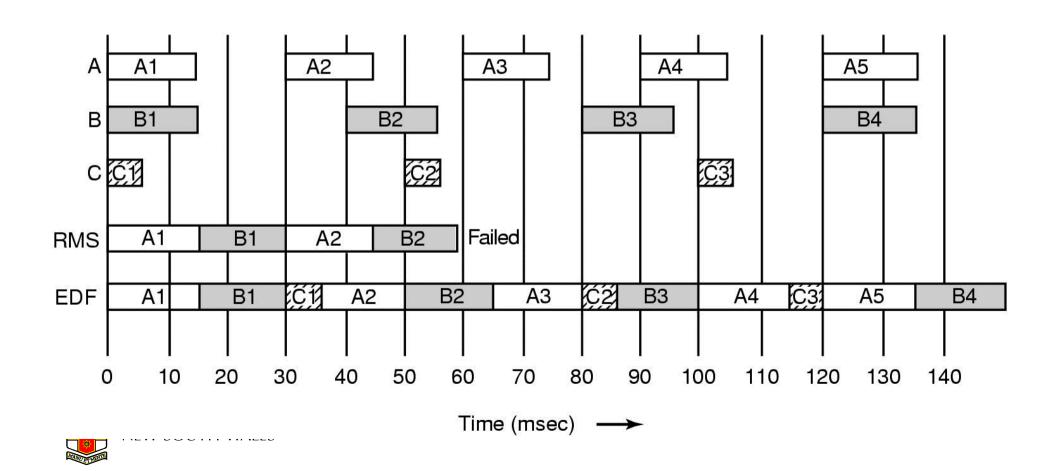
- Increase A's CPU requirement to 15 msec
- The system is still schedulable

**NEW SOUTH WALES** 

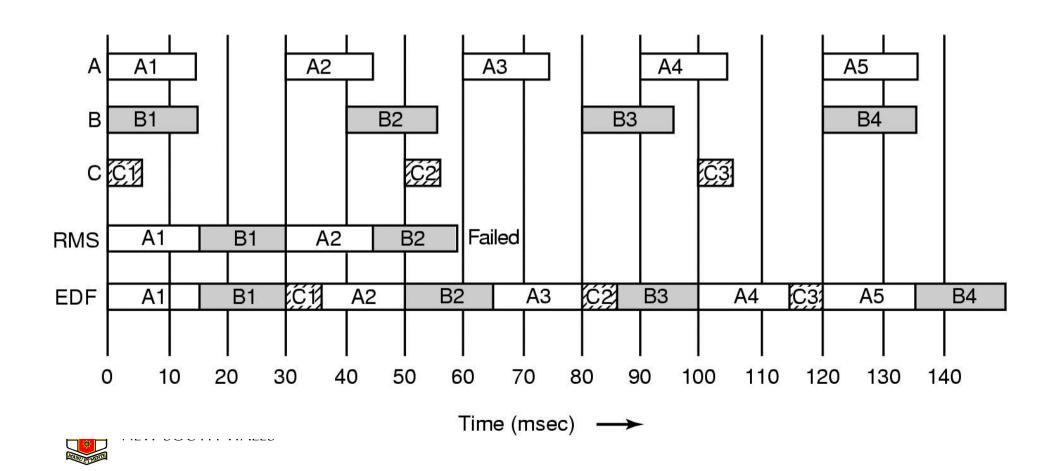
$$\frac{15}{30} + \frac{15}{40} + \frac{5}{50} = 0.975$$



## RMS and EDF



## RMS and EDF



## RMS failed, why?

- It has been proven that RMS is only guaranteed to work if the CPU utilisation is not too high
  - For three tasks, CPU utilisation must be less than 0.780
    - We were lucky with our original example

$$\sum_{i=1}^{m} \frac{C_i}{P_i} \le m(2^{1/m} - 1)$$



### **EDF**

 EDF always works for any schedulable set of tasks, i.e. up to 100% CPU utilisation

#### Summary

- If CPU utilisation is low (usual case, due to safety factor in estimating execution times)
  - Can use RMS which is simple and easy to implement
- If CPU utilisation is high
  - Must use EDF

