# File system internals Tanenbaum, Chapter 4

COMP3231
Operating Systems



## Architecture of the OS storage stack

#### File system:

- Hides physical location of data on the disk
- Exposes: directory hierarchy, symbolic file names, random-access files, protection









### Some popular file systems

• FAT16

• FAT32

NTFS

• Ext2

Ext3

• Ext4

ReiserFS

XFS

ISO9660

HFS+

UFS2

ZFS

JFS

OCFS

Btrfs

• JFFS2

ExFAT

• UBIFS

Question: why are there so many?



### Why are there so many?

- Different physical nature of storage devices
  - Ext3 is optimised for magnetic disks
  - JFFS2 is optimised for flash memory devices
  - ISO9660 is optimised for CDROM
- Different storage capacities
  - FAT16 does not support drives >2GB
  - FAT32 becomes inefficient on drives >32GB
  - Btrfs is designed to scale to multi-TB disk arrays
- Different CPU and memory requirements
  - FAT16 is not suitable for modern PCs but is a good fit for many embedded devices
- Proprietary standards
  - NTFS may be a nice FS, but its specification is closed



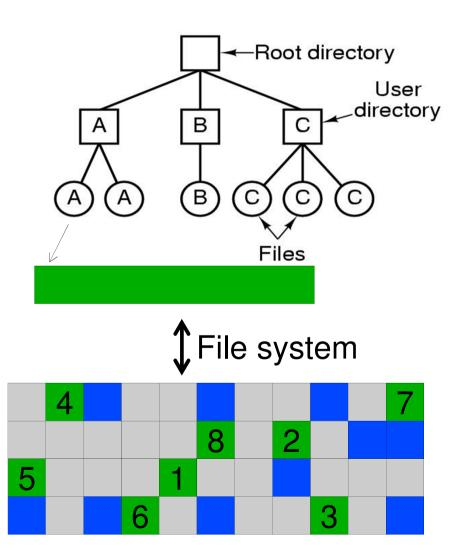
### **Assumptions**

- In this lecture we focus on file systems for magnetic disks
  - Seek time
    - ~15ms worst case
  - Rotational delay
    - 8ms worst case for 7200rpm drive
  - For comparison, disk-to-buffer transfer speed of a modern drive is ~10µs per 4K block.
- Conclusion: keep blocks that are likely to be accessed together close to each other



### Implementing a file system

- The FS must map symbolic file names into block addresses
- The FS must keep track of
  - which blocks belong to which files.
  - in what order the blocks form the file
  - which blocks are free for allocation
- Given a logical region of a file, the FS must track the corresponding block(s) on disk.
  - Stored in file system metadata

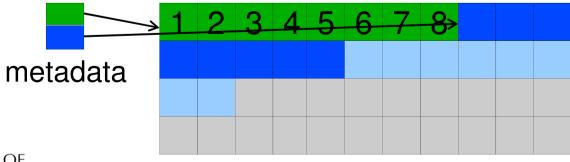




#### Allocation strategies

- Contiguous allocation
  - Easy bookkeeping (need to keep track of the starting block and length of the file)
  - √ Increases performance for sequential operations
  - × Need the maximum size for the file at the time of creation
  - As files are deleted, free space becomes divided into many small chunks (external fragmentation)

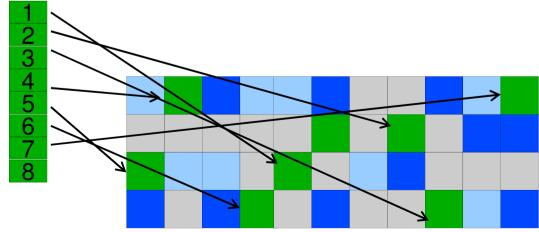
Example: ISO 9660 (CDROM FS)





### Allocation strategies

- Dynamic allocation
  - Disk space allocated in portions as needed
  - Allocation occurs in fixed-size blocks
  - No external fragmentation
  - Does not require pre-allocating disk space
  - × Partially filled blocks (internal fragmentation)
  - x File blocks are scattered across the disk
  - Complex metadata management (maintain the list of blocks for each file)





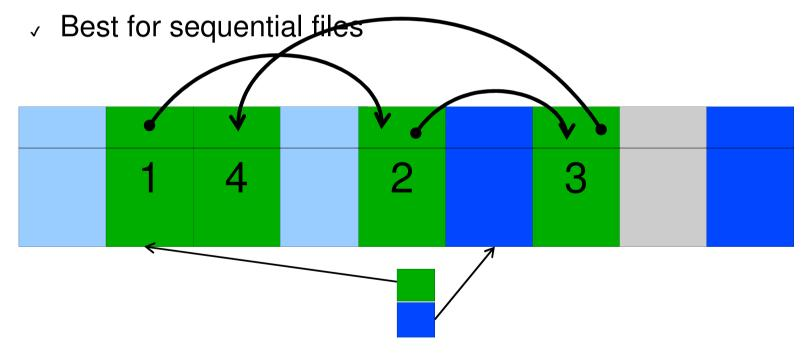
### External and internal fragmentation

- External fragmentation
  - The space wasted external to the allocated memory regions
  - Memory space exists to satisfy a request but it is unusable as it is not contiguous
- Internal fragmentation
  - The space wasted internal to the allocated memory regions
  - Allocated memory may be slightly larger than requested memory; this size difference is wasted memory internal to a partition



#### Linked list allocation

- Each block contains a pointer to the next block in the chain. Free blocks are also linked in a chain.
  - ✓ Only single metadata entry per file

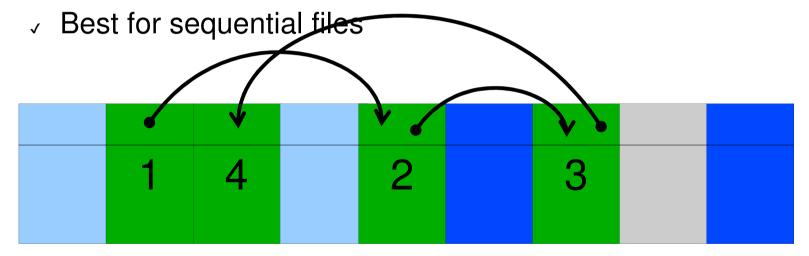




the university of new south wales

#### Linked list allocation

- Each block contains a pointer to the next block in the chain. Free blocks are also linked in a chain.
  - Only single metadata entry per file



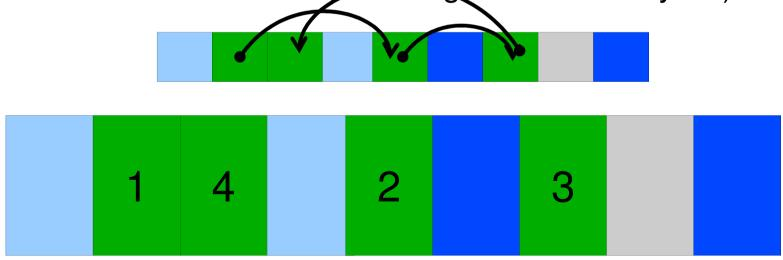
- x Poor for random access
- Blocks end up scattered across the disk due to free list

  THE UNITED THE UNIT

11

#### File allocation table

- Keep a map of the entire FS in a separate table
  - A table entry contains the number of the next block of the file
  - The last block in a file and empty blocks are marked using reserved values
- The table is stored on the disk and is replicated in memory
- Random access is fast (following the in-memory list)

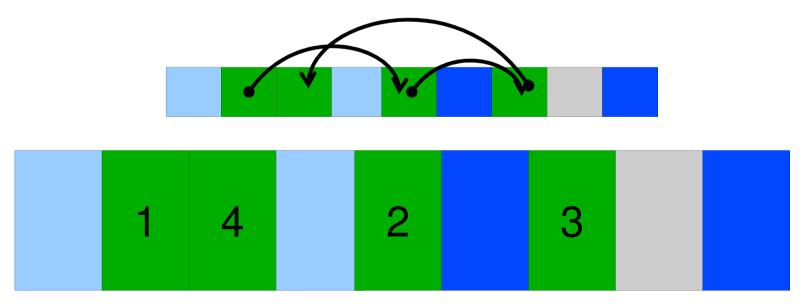




#### File allocation table

#### Issues

- Requires a lot of memory for large disks
  - 200GB = 200\*10^6 \* 1K-blocks ==>
     200\*10^6 FAT entries = 800MB
- Free block lookup is slow





## File allocation table disk layout

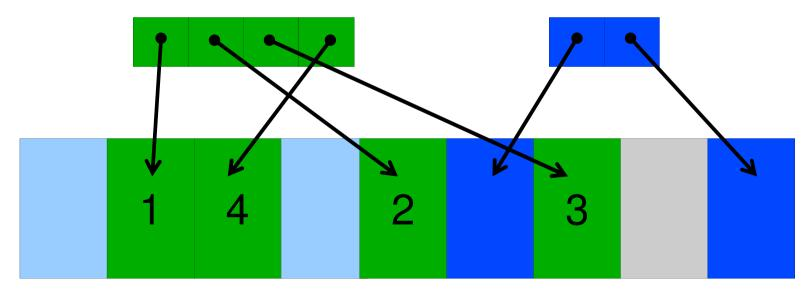
- Examples
  - FAT12, FAT16, FAT32





#### inode-based FS structure

- Idea: separate table (index-node or i-node) for each file.
  - Only keep table for open files in memory
  - Fast random access
- The most popular FS structure today





### i-node implementation issues

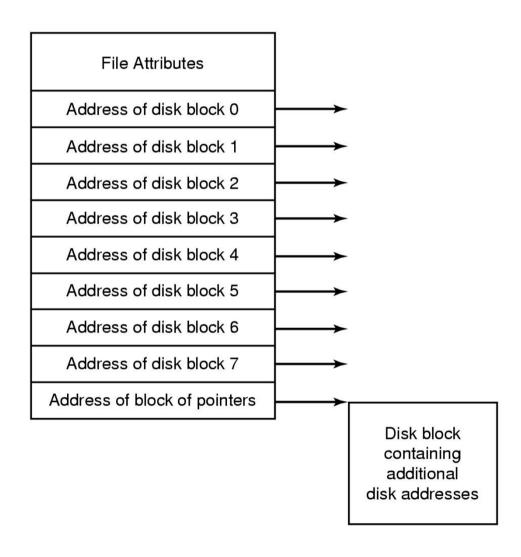
i-nodes occupy one or several disk areas



- i-nodes are allocated dynamically, hence free-space management is required for i-nodes
  - Use fixed-size i-nodes to simplify dynamic allocation
  - Reserve the last i-node entry for a pointer to an extension i-node



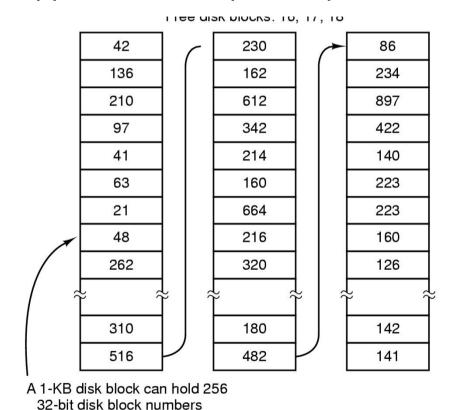
# i-node implementation issues






#### i-node implementation issues

- Free-space management
  - Approach 1: linked list of free blocks
  - Approach 2: keep bitmaps of free blocks and free i-nodes



1 1



/1 \

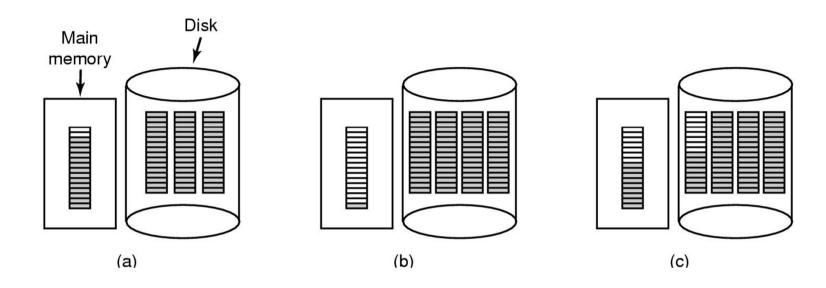


#### Free block list

- List of all unallocated blocks
- Background jobs can re-order list for better contiguity
- Store in free blocks themselves
  - Does not reduce disk capacity
- Only one block of pointers need be kept in the main memory



#### Free block list



- (a) Almost-full block of pointers to free disk blocks in RAM
  - three blocks of pointers on disk
- (b) Result of freeing a 3-block file
- (c) Alternative strategy for handling 3 free blocks
  - shaded entries are pointers to free disk blocks



#### Bit tables

- Individual bits in a bit vector flags used/free blocks
- 16GB disk with 512-byte blocks --> 4MB table
- May be too large to hold in main memory
- Expensive to search
  - But may use a two level table
- Concentrating (de)allocations in a portion of the bitmap has desirable effect of concentrating access
- Simple to find contiguous free space



### Implementing directories

- Directories are stored like normal files
  - directory entries are contained inside data blocks
- The FS assigns special meaning to the content of these files
  - a directory file is a list of directory entries
  - a directory entry contains file name, attributes, and the file i-node number
    - maps human-oriented file name to a system-oriented name



### Fixed-size vs variable-size directory entries

- Fixed-size directory entries
  - Either too small
    - Example: DOS 8+3 characters
  - Or waste too much space
    - Example: 255 characters per file name
- Variable-size directory entries
  - Freeing variable length entries can create external fragmentation in directory blocks
    - Can compact when block is in RAM

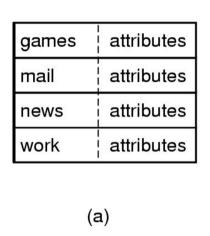


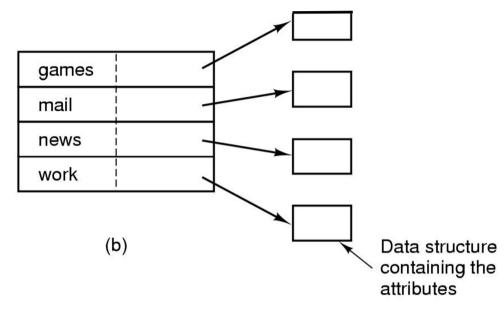
### **Directory listing**

- Locating a file in a directory
  - Linear scan
    - Use a directory cache to speed-up search
  - Hash lookup
  - B-tree (100's of thousands entries)



## Storing file attributes





- (a) disk addresses and attributes in directory entry
- -FAT
- (b) directory in which each entry just refers to an i-node –UNIX



#### Trade-off in FS block size

- File systems deal with 2 types of blocks
  - Disk blocks or sectors (usually 512 bytes)
  - File system blocks 512 \* 2^N bytes
  - What is the optimal N?
- Larger blocks require less FS metadata
- Smaller blocks waste less disk space
- Sequential Access
  - The larger the block size, the fewer I/O operations required
- Random Access
  - The larger the block size, the more unrelated data loaded.
  - Spatial locality of access improves the situation
- Choosing an appropriate block size is a compromise

